UNITED STATES SECURITIES AND EXCHANGE COMMISSION Washington, D.C. 20549

FORM 10-K

(Mark One)

☑ ANNUAL REPORT PURSUANT TO SECTION 13 OR 15(d) OF THE SECURITIES EXCHANGE ACT OF 1934

For the fiscal year ended December 31, 2022 OR

□ TRANSITION REPORT PURSUANT TO SECTION 13 OR 15(d) OF THE SECURITIES EXCHANGE ACT OF 1934

For the transition period from _____to____

Commission file number 001-40482

TaskUs, Inc.

(Exact name of registrant as specified in its charter)

Delaware State or other jurisdiction of incorporation or organization

1650 Independence Drive, Suite 100 New Braunfels, Texas Address of principal executive offices 83-1586636 I.R.S. Employer Identification No.

> 78132 Zip Code

(888) 400-8275

Registrant's telephone number, including area code

Securities registered pursuant to Section 12(b) of the Act:

Title of each class	Trading symbol(s)	Name of each exchange on which registered	
Class A Common Stock, par value \$0.01 per share	TASK	The Nasdaq Stock Market LLC	

Securities registered pursuant to section 12(g) of the Act: None

Indicate by check mark if the registrant is a well-known seasoned issuer, as defined in Rule 405 of the Securities Act. Yes 🗆 No 🗹

Indicate by check mark if the registrant is not required to file reports pursuant to Section 13 or Section 15(d) of the Act. Yes 🗆 No 🗵

Indicate by check mark whether the registrant (1) has filed all reports required to be filed by Section 13 or 15(d) of the Securities Exchange Act of 1934 during the preceding 12 months (or for such shorter period that the registrant was required to file such reports); and (2) has been subject to such filing requirements for the past 90 days. Yes \square No \square

Indicate by check mark whether the registrant has submitted electronically every Interactive Data File required to be submitted pursuant to Rule 405 of Regulation S-T (\$232.405 of this chapter) during the preceding 12 months (or for such shorter period that the registrant was required to submit such files). Yes \square No \square

Indicate by check mark whether the registrant is a large accelerated filer, an accelerated filer, a non-accelerated filer, a smaller reporting company or an emerging growth company. See the definitions of "large accelerated filer," "accelerated filer," "smaller reporting company," and "emerging growth company" in Rule 12b-2 of the Exchange Act.

Large accelerated filer	Accelerated filer	\checkmark
Non-accelerated filer	Smaller reporting company	
	Emerging growth company	\checkmark

If an emerging growth company, indicate by check mark if the registrant has elected not to use the extended transition period for complying with any new or revised financial accounting standards provided pursuant to Section 13(a) of the Exchange Act. \Box

Indicate by check mark whether the registrant has filed a report on and attestation to its management's assessment of the effectiveness of its internal control over financial reporting under Section 404(b) of the Sarbanes-Oxley Act (15 U.S.C. 7262(b)) by the registered public accounting firm that prepared or issued its audit report. \Box

If securities are registered pursuant to Section 12(b) of the Act, indicate by check mark whether the financial statements of the registrant included in the filing reflect the correction of an error to previously issued financial statements. \Box

Indicate by check mark whether any of those error corrections are restatements that required a recovery analysis of incentive-based compensation received by any of the registrant's executive officers during the relevant recovery period pursuant to 240.10D-1(b)

Indicate by check mark whether the registrant is a shell company (as defined in Rule 12b-2 of the Act). Yes 🗆 No 🗹

The aggregate market value of the voting and non-voting common equity held by non-affiliates of the registrant as of June 30, 2022, the last business day of the registrant's most recently completed second fiscal quarter, was approximately \$467.0 million, based on the closing price reported on such date as reported by the Nasdaq Stock Market LLC.

As of February 23, 2023, the registrant had 27,483,951 shares of Class A common stock and 70,032,694 shares of Class B common stock outstanding.

DOCUMENTS INCORPORATED BY REFERENCE

Portions of the registrant's definitive Proxy Statement relating to the 2023 Annual Meeting of Stockholders are incorporated herein by references in Part III of this Annual Report on Form 10-K to the extent stated herein. Such Proxy Statement will be filed with the Securities and Exchange Commission within 120 days of the registrant's fiscal year ended December 31, 2022.

Table of Contents

		Page
<u>Part I</u> Item 1.	Business	
Item 1A.		1
	Risk Factors	12
<u>Item 1B.</u>	Unresolved Staff Comments	40
<u>Item 2.</u>	Properties	40
Item 3.	Legal Proceedings	40
Item 4.	Mine Safety Disclosures	40
<u>Part II</u> <u>Item 5.</u>	Market for Registrant's Common Equity, Related Stockholder Matters and Issuer Purchases of Equity Securities	41
<u>Item 6.</u>	[Reserved]	42
<u>Item 7.</u>	Management's Discussion and Analysis of Financial Condition and Results of Operations	43
Item 7A.	Quantitative and Qualitative Disclosures About Market Risk	60
<u>Item 8.</u>	Financial Statements and Supplementary Data	62
<u>Item 9.</u>	Changes in and Disagreements With Accountants on Accounting and Financial Disclosure	91
Item 9A.	Controls and Procedures	91
Item 9B.	Other Information	91
Item 9C.	Disclosure Regarding Foreign Jurisdictions that Prevent Inspections	91
<u>Part III</u>		
<u>Item 10.</u>	Directors, Executive Officers and Corporate Governance	92
<u>Item 11.</u>	Executive Compensation	92
<u>Item 12.</u>	Security Ownership of Certain Beneficial Owners and Management and Related Stockholder Matters	92
<u>Item 13.</u>	Certain Relationships and Related Transactions, and Director Independence	92
<u>Item 14.</u>	Principal Accountant Fees and Services	92
PART IV		
<u>Item 15.</u>	Exhibits and Financial Statement Schedules	93
<u>Item 16.</u>	Form 10-K Summary	95
Signatures		96

Cautionary Note Regarding Forward-Looking Statements

This Annual Report on Form 10-K (this "Annual Report") contains forward-looking statements within the meaning of the Private Securities Litigation Reform Act of 1995. Forward looking statements may also be contained in our other reports filed under Section 27A of the Securities Act of 1933, as amended (the "Securities Act"), and Section 21E of the Securities Exchange Act of 1934, as amended (the "Exchange Act"), which involve certain known and unknown risks and uncertainties. Forward-looking statements include all statements that are not historical facts. In some cases, you can identify these forward-looking statements by the use of words such as "outlook," "believes," "expects," "potential," "continues," "may," "will," "should," "could," "seeks," "predicts," "intends," "trends," "plans," "estimates," "anticipates," "position us" or the negative version of these words or other comparable words. Such forward-looking statements are subject to various risks and uncertainties. Accordingly, there are or will be important factors that could cause actual outcomes or results to differ materially from those indicated in these statements. You are cautioned not to place undue reliance on these forward-looking statements, which speak only as of the date the statement was made. We assume no obligation to publicly update or revise any forward-looking statements, whether as a result of new information, future events or otherwise, except as required by law.

i

Our actual results may differ significantly from any results expressed or implied by any forward-looking statements. A summary of the principal risk factors that might cause our actual results to differ from our forward-looking statements is set forth below. The following is only a summary of the principal risks that may materially adversely affect our business, financial condition and results of operations. This summary should be read in conjunction with the more complete discussion of the risk factors we face, which are set forth in the section entitled "Risk Factors" as such risk factors may be updated from time to time in our periodic filings with the Securities and Exchange Commission (the "SEC"), which are accessible on the SEC's website at www.sec.gov. Such risks and uncertainties include, but are not limited to, the following:

Summary Risk Factors

An investment in shares of our Class A common stock involves substantial risks and uncertainties that may materially adversely affect our business, financial condition and results of operations and cash flows. Some of the more significant challenges and risks relating to an investment in our Class A common stock include, among other things, the following:

- Our business is dependent on key clients, and the loss of a key client could have an adverse effect on our business and results of operations.
- Our clients may terminate contracts before completion or choose not to renew contracts and a loss of business or non-payment from clients could
 materially affect our results of operations.
- We may fail to cost-effectively acquire and retain new clients, which would adversely affect our business, financial condition and results of operations.
- If we provide inadequate service or cause disruptions in our clients' businesses or fail to comply with the quality standards required by our clients under our agreements, it could result in significant costs to us, the loss of our clients and damage to our corporate reputation.
- Unauthorized or improper disclosure of personal or other sensitive information, or security breaches and incidents, whether inadvertent or purposeful, including as the result of a cyber-attack, could result in liability and harm our reputation, each of which could adversely affect our business, financial condition, results of operations and prospects.
- Trust and Safety (formerly known as Content Security), including content monitoring and moderation services, is a large portion of our business. The long
 term impacts on the mental health and well-being of our employees doing this work are unknown. This work may lead to stress disorders and may create
 liabilities for us. This work is also subject to significant press and regulatory scrutiny. As a result, we may be subject to negative publicity or liability, or
 face difficulties recruiting and retaining employees, any of which could have an adverse effect on our reputation, business, financial condition and results
 of operations.
- Our failure to detect and deter criminal or fraudulent activities or other misconduct by our employees, or third parties such as contractors and consultants that may have access to our data, could result in loss of trust from our clients and negative publicity, which would have an adverse effect on our business and results of operations.
- Global economic and political conditions, especially in the social media and meal delivery and transport industries from which we generate significant revenue, could adversely affect our business, results of operations, financial condition and prospects.
- Our business is heavily dependent upon our international operations, particularly in the Philippines and India, and any disruption to those operations would adversely affect us.
- Our business is subject to a variety of U.S. federal and state, as well as international laws and regulations, including those regarding data privacy and security, and we or our clients may be subject to regulations related to the processing of certain types of sensitive and confidential information. Any failure to comply with applicable data privacy and security laws and regulations could harm our business, results of operations and financial condition.
- Our business prospects will suffer if we are unable to continue to anticipate our clients' needs by adapting to market and technology trends, investing in technology as it develops, and adapting our services and solutions to changes in technology and client expectations.
- Fluctuations against the U.S. dollar in the local currencies in the countries in which we operate could have a material effect on our results of operations.
- Our business depends on a strong brand and corporate reputation, and if we are not able to maintain and enhance our brand, our ability to expand our client base will be impaired and our business and operating results will be adversely affected.
- Pricing pressure may reduce our revenue or gross profits and adversely affect our financial results.
- Our results of operations have been, and could in the future be, adversely affected by volatile, unfavorable or uncertain economic and political conditions, particularly in the markets in which our clients and operations are concentrated, and the effects of these conditions on our clients' businesses.

ii

- · The success of our business depends on our senior management and key employees.
- The COVID-19 pandemic, including the resulting global economic uncertainty and measures taken in response to the pandemic, has adversely impacted our business, financial condition and results of operations.
- Increases in employee expenses as well as changes to labor laws could reduce our profit margin.
- We may fail to attract, hire, train and retain sufficient numbers of skilled employees in a timely fashion at our sites to support our operations, which could have a material adverse effect on our business, financial condition, results of operations and prospects.
- Our business relies heavily on owned and third-party technology and computer systems, which subjects us to various uncertainties.
- Our profitability will suffer if we are not able to maintain asset utilization levels, price appropriately and control our costs.
- Our Sponsor and our Co-Founders control us and their interests may conflict with ours or yours in the future.
- The dual class structure of our common stock has the effect of concentrating voting control with those stockholders who held our common stock prior to
 the completion of our June 2021 initial public offering ("IPO"), and it may depress the trading price of our Class A common stock.
- The market price of shares of our Class A common stock has been, and may continue to be, volatile and may decline regardless of our operating
 performance, which could cause the value of your investment to decline.

We urge you to carefully consider the foregoing summary together with the risks discussed under "Risk Factors" in Part I, Item 1A. in this Annual Report.

Website and Social Media Disclosure

We use our website (www.taskus.com) and our social media outlets, such as Facebook, Instagram, LinkedIn, TikTok, Youtube and Twitter as channels of distribution of Company information. The information we post through these channels may be deemed material. Financial and other important information regarding the Company is routinely posted on and accessible through the Company's website at ir.taskus.com, its Facebook page at facebook.com/TaskUs/, its Instagram page at instagram.com/taskus/, its LinkedIn page at linkedin.com/company/taskus/, its TikTok page at tiktok.com/@taskusine, its YouTube account at youtube.com/c/Taskus/, and its Twitter account at twitter.com/taskus. Accordingly, investors should monitor these channels, in addition to following our press releases, SEC filings and public conference calls and webcasts. In addition, you may automatically receive email alerts and other information about the Company when you enroll your email address by visiting the "Email Alerts" section of our investor relations website at ir.taskus.com. The contents of our website and social media channels are not, however, a part of this Annual Report.

Additional Information

TaskUs, Inc. was incorporated in Delaware on July 27, 2018, under the name TU TopCo, Inc. On December 14, 2020, we changed our name to TaskUs, Inc. Our principal executive offices are located at 1650 Independence Drive, Suite 100, New Braunfels, Texas 78132 and our telephone number is (888) 400-8275. Certain Definitions

As used in this Annual Report, unless otherwise noted or the context requires otherwise:

- "Client Net Promoter Score" or "cNPS" refers to a percentage, expressed as a numerical value from -100 to 100, to gauge client satisfaction based on our
 internal client satisfaction survey, using the question "How likely are you to recommend TaskUs to a friend or a colleague?" on a 0 to 10 scale. Responses of
 nine or ten are considered "promoters" and responses of six or less are considered "detractors." The percentage of respondents who are detractors is subtracted
 from the percentage of respondents who are promoters, and the resulting percentage is the Client Net Promoter Score. cNPS for a given period reflects all
 client satisfaction survey responses received during that period. TaskUs runs its cNPS survey approximately every six months.
- "Co-Founders" refers to our co-founders: Bryce Maddock, our Chief Executive Officer and a member of our board of directors; and Jaspar Weir, our President
 and a member of our board of directors.
- "Employee Net Promoter Score" or "eNPS" refers to a percentage, expressed as a numerical value from -100 to 100, to gauge employee satisfaction based on
 our internal employee satisfaction survey, using the question "How likely are you to recommend TaskUs to a friend or colleague?" on a 0 to 10 scale.
 Responses of nine or ten are considered "promoters" and responses of six or less are considered "detractors." The percentage of respondents who are
 detractors is subtracted from the percentage of respondents who are promoters, and the resulting percentage is the Employee Net Promoter Score. eNPS for a
 given period reflects all employee satisfaction survey responses received during that period. TaskUs runs its eNPS survey approximately every three months.

- "Headcount" refers to the total number of TaskUs teammates globally as of the end of a given measurement period, including contractor and agency teammates who support our heloo operations.
- "heloo" refers to the Croatia-based Digital Customer Experience solutions provider that we acquired in April 2022.
- "Net revenue retention rate" for a given fiscal year is calculated using a measurement period consisting of the two consecutive fiscal years ending with and including the most recent applicable fiscal year. Next, we define our "base cohort" as the population of clients that were using our services during the entire 12-month period of the first year of the measurement period. Net revenue retention rate is calculated as the quotient obtained by dividing (a) the revenue generated by the base cohort in the second year of measurement by (b) the revenue generated by the base cohort in the first year of measurement.
- "New client win" refers to a new business opportunity awarded from a company that was not an existing client. When referencing the number of new client wins in a given year, it refers to companies with which TaskUs did not have a business relationship in the prior year, exclusive of new clients resulting from acquisitions.
- "Recurring revenue contract" refers to contracts we have entered into with our clients for our services and solutions for which revenue is recognized over time and under which revenue is expected to continue into the future. A typical recurring revenue contract has a term of one to three years and has an automatic renewal provision.
- · "Sponsor" or "Blackstone" refer to certain investment funds associated with Blackstone Inc.
- "Win rate" refers to the percentage of new business opportunities that we were awarded out of all opportunities closed in the period for which we submitted a proposal during the same period. We calculate win rate for a given period as the quotient of the total estimated annual revenue value for our services and solutions under our client contracts, estimated as of the date of each client contract (excluding any estimated project-based revenue value and any estimated annual revenue value for our services and solutions under our client contracts, estimated as of the date of each client contract (excluding any estimated by the total estimated annual revenue value for our services and solutions under our client contracts, estimated as of the date of each client contract (excluding any estimated project-based revenue value for our services and solutions under our client contracts, estimated as of the date of each client contract (excluding any estimated project-based revenue value and any estimated revenue value during the implementation period for such client contract) for all opportunities closed as either "won" or "lost," in each case during that period. Excluded from this calculation are all opportunities closed as "disqualified" because they never reached the proposal stage.

iv

Part I

Item 1. Business

Overview

We are a leading provider of outsourced digital services and next-generation customer experience to the world's most innovative companies, helping our clients represent, protect and grow their brands. We serve our clients to support their end customers' urgent needs, navigate an increasingly-complex compliance landscape, handle sensitive tasks, including online content moderation and enable artificial intelligence technology and automation. As of December 31, 2022, we served over 150 clients spanning established and emerging industry segments, including e-commerce, FinTech, food delivery and ride sharing, gaming, Technology, HealthTech, social media and streaming media.

Our global, omni-channel delivery model is focused on providing our clients three key services – Digital Customer Experience ("Digital CX"), Trust and Safety (formerly known as Content Security) and Artificial Intelligence ("AI") Services (formerly known as AI Operations).

Our delivery model is tailored to meet the needs of modern businesses and digital re-inventors. Our cloud-based technology infrastructure is designed to enable clients to set up operations quickly and seamlessly and allows clients to outsource many of their core processes throughout their company lifecycle. We use data science and process automation to achieve technology-driven efficiency gains.

We believe that prioritizing and investing in our frontline employees helps us better serve our clients. As we have expanded across the globe, we strive to champion our vision of operational excellence through an employee-centric culture everywhere we operate. As of December 31, 2022, our worldwide Headcount totaled approximately 49,500 people across 27 sites in 13 countries, including one country where operations are expected to start in 2023.

Growth Strategy

We intend to continue to grow by taking advantage of attractive and actionable opportunities, including:

Growing with our Current Clients: As our clients grow in size and the complexity of their outsourcing needs increases, we believe we have an opportunity to increase the addressable spend available to TaskUs. To capture this opportunity, we invest heavily in strategic account management and planning through our Client Services organization to deliver domain expertise, industry insight, and best practices. We use data science and front-line insights to identify new problems to solve, which we proactively present to clients. We believe these approaches unlock additional opportunities for work of greater complexity and importance. In 2022, 63 current clients signed new statements of work with us.

New Client Wins: We thoughtfully enter industry verticals, or sub-verticals, when we identify emerging trends or we see a sizable market where we can take significant share. We are well positioned across multiple commercial markets with substantial addressable spend opportunities where we target companies with a focus on digital transformation and employee engagement. We believe a brand associated with digital innovation is desired by companies wishing to be more agile and looking for a different breed of partner. We align our Sales and Client Services teams to industry verticals, which allows us to develop deep domain expertise to better attract and retain clients, understand their pain points, and provide superior solutions. We leverage our brand position and highly effective sales team to continue to diversify our client base and add more enterprise-class brands to our client list. We won 40 new clients in 2022, achieving a new client win rate of 43%.

Expanded Service Offerings: We aim to bolster our portfolio of highly complementary service capabilities by integrating consultative expertise, process automation, and technology that further expand our value proposition to clients. Services such as content moderation, anti-money laundering, fraud prevention, our breadth of AI Services and learning experience are areas we believe are particularly attractive and highly relevant for our forward-learning client base.

Expanding Geographically: We plan to continue expanding our geographic footprint to drive growth. New geographies mean new languages and/or capabilities to offer to our clients and increasing opportunities to win new business. We have grown from 18 sites in eight countries in 2020 to 27 sites in 13 countries in 2022.

Pursuing Opportunistic M&A: We evaluate M&A opportunities to expand into higher value, specialized services, add new geographies or add additional capabilities to support our teammates in delivering exceptional service.

Solutions and Services

The TaskUs platform is purpose-built and organized around three service offerings: Digital Customer Experience, Trust and Safety and Artificial Intelligence Services. For the fiscal year ended December 31, 2022, Digital Customer Experience, Trust and Safety and Artificial Intelligence Services represented 66%, 19% and 15%, respectively, of our total service revenue of \$960.5 million compared to 64%, 22% and 14%, respectively, of our total service revenue of \$760.7 million for the year ended December 31, 2021.

Digital Customer Experience

Our digitally native service offerings enable us to utilize lower cost non-voice channels. We leverage chat, social, in-app support, SMS, and inplatform solutions and apply an "automation first" mentality to our client engagements. In 2022, 88% of our Digital CX revenues were generated from nonvoice, digital channels or omni-channel services, while the remaining 12% were generated purely from voice channels; even our pure voice work is supported by cloud-based infrastructure.

Engagement Lifecycle: When we begin a Digital CX engagement, we often lead with our consulting group. They bring deep expertise in channel strategy, tool selection, talent enablement and operations optimization. Once we have established an operating framework, our Implementations and Operations teams are brought in to build the project plan and execute the strategy. We identify the critical key performance indicators ("KPIs") which define success and provide a roadmap for continuous improvement and implement them in real-time management dashboards. We execute these solutions through our team of highly-trained and dedicated omni-channel service experts, whom we call teammates. We create a deep connection between our teammates and our clients—we become brand ambassadors for our clients and are deeply integrated in their workflows. Their success is our success.

Our Digital Customer Experience solutions include:

Omni-Channel Customer Care: Protecting and maintaining our clients' brands makes up a significant portion of our Digital CX services. We differentiate our performance with our focus on driving efficiency, based on frontline insights and advanced analytics, so our teammates can deliver higher value services and our culture of employee engagement enhances the customer experience they provide.

Learning Experience: TaskUs provides the curricula, training processes, e-Learning systems, and programs that enable global brands to scale operations, make impactful decisions, build smarter process flows and create high-performing teams.

New Product or Market Launches: Our clients are often in a high-stakes race to get a new product launched or enter a new market. We operate as an extension of our clients' in-house teams delivering key market insights, speed and agility, and frontline feedback on the true customer experience so they can adapt and win quickly in new initiatives.

Customer Acquisition: TaskUs supports outbound sales, lead research, lead generation, appointment setting, new customer outreach and activation, retention, and advanced customer conversion from free and low cost subscription/product offerings to offerings of higher value and profitability.

TaskUs Digital CX Consulting: TaskUs Consulting Group provides a broader suite of services to our innovative clients that need assistance designing their customer experience programs and optimizing their operating environments. TaskUs Consulting Group offers the following areas of consulting expertise:

- Digital Customer Experience Strategy: customer journey mapping, channel strategy, chat bot and automation strategy.
- Operational Excellence: workflow and process mapping, best practice analysis on workforce, quality and analytics.
- Technology Assessment & Recommendations: tool evaluation, selection and implementation services.

Trust and Safety

Our Trust and Safety offering is focused on helping our clients protect their users, enabling them to maintain trust by creating a safe environment for users to interact.

Global Policy Management: Our Trust and Safety organization partners with our clients to apply best practices to policy development and distribution, product design, quality, and training. As a result of government regulations and cultural norms, online platforms must maintain increasingly distinct content policies in different geographies. These policies are dynamically updated in response to the latest threats and evolving bad actor behavior. TaskUs advises and supports clients' policy development, and provides distribution and policy training.

Tools and Innovation: The tools used by employees providing Trust and Safety services have a significant impact on efficiency, accuracy and quality. We partner with our clients to customize these tool sets and have developed proprietary technology to improve our own productivity and accuracy. Finally, our quality and training organization reviews employee



decisions in an ongoing fashion, in order to close the feedback loop through coaching and performance management. We intend to continue devoting significant resources to these dedicated Trust and Safety and wellness teams.

Trust and Safety consists of two primary areas of service: Content Moderation and Risk and Response.

Content Moderation

Content Moderation pertains to the review and disposition of user and advertiser generated content, which may include removal or labeling of policy violating, offensive or misleading content. These services rely on a combination of AI and human experts to review and remove offensive content. We have also developed proprietary technology that our Content Moderation teams use to improve their efficiency and accuracy and a comprehensive program to support the wellness of front-line teammates.

AI can be leveraged effectively to remove text that is commonly understood to be objectionable and images that have previously been marked as offensive. Human Content Moderation experts step in to discern context, parse novel slang, and identify images that have been modified to intentionally avoid detection. As a result of increasingly complex and nuanced policies, decisions are often ambiguous and nuanced, requiring Content Moderation experts to possess deep domain knowledge as well as broad cultural and market expertise.

We are developing and enforcing Content Moderation policies in several areas, including intellectual property, job and commerce postings, objectionable material, political advertising, dating apps and digital marketplaces and gaming platforms.

Highlights of our Content Moderation services include:

TaskUs Wellness + *Resiliency Department:* is a global leader in employee success and wellness, leveraging clinician-led and research-based health and safety programs, providing true end-to-end support and superior employee benefits. It is our utmost priority to reduce employee risks related to mental health, promote productivity and engagement, and continuously improve the TaskUs workspace by addressing the eight dimensions of wellness. The Wellness + Resiliency Department is committed to providing individual coaching or counseling, psychoeducational outreach, group coaching sessions, leadership development, and on-demand wellness resources. We offer the following:

- Global Life Coaching: We partner with employees in their pursuit of personal well-being through transformative coaching conversations.
- The Resiliency Studio: A psychological health and safety program providing innovative interventions to bolster brain health and protect employees from the potential effects of content moderation.
- Division of Wellness + Resiliency Research: We have a dedicated behavioral health research team committed to enhancing employees' mental health through innovative research and enhanced data collection.
- Advanced Services, Consulting, and Technology: We leverage our expertise to help companies assess, create, and deploy culturally competent and comprehensive programming and tools.

Risk and Response

As the economy becomes increasingly digital, the risk of fraud and financial crime grows significantly. Industries including ride-sharing, gaming, online dating, FinTech, streaming media and e-commerce sites are forced to spend time addressing bad-actors on their platforms. We position our most skilled teammates to perform the critical support needed to protect end users, detect and eliminate fraud, address unwanted user activity, and manage regulatory compliance. Our Risk and Response services include:

- Identity: Our identity solutions help safeguard client platforms while accounting for and servicing know-your-customer ("KYC") and know-your-business ("KYB") requirements. We verify the identity of new users, sellers, merchants, and other third parties like hosts and drivers, and support the due diligence process for businesses and higher-risk customers.
- Compliance: Our compliance solutions simplify regulatory complexity. We deploy and scale Anti-Money Laundering/Countering the Financing of Terrorism ("AML/CFT") compliance, sanctions screening, and enhanced due diligence teams and respond to regulatory changes over time.
- Fraud: We monitor platform activity for signs of fraud and respond to user-reported complaints, escalating high-priority matters for immediate review. Our fraud investigators identify systemic threats and manage cases to maintain tolerance limits. We deploy workflows, automation, and case management tools to quickly process chargebacks and disputes, and validate transactions.
- Digital Transformation: We build automation technology into our solutions to deliver better quality outcomes faster, improve efficiency and reduce risks.



Artificial Intelligence Services

Intelligent applications based on Artificial Intelligence are a key facet of digital innovation. AI applications are created by annotating datasets to train an algorithm in a process called Machine Learning. We first began supporting AI applications over a decade ago, including next-generation product development efforts such as transcribing voicemail messages for visual voicemail solutions and manually scoring the sentiment of social media posts for social listening tools. Today, our AI Services have increased in sophistication and complexity as AI applications have evolved, and we have invested in digital innovation to meet the growing demand in this service offering.

Our Artificial Intelligence Services solutions include:

Data Annotation: We refine large sets of training data for our clients by annotating videos, photos, audio clips and text based on their policy specifications. The quality of this training data is based on the accuracy of our annotation and plays a large role in the success of the resulting AI algorithm.

Examples of the applications that Data Annotation powers include:

Computer Vision: Algorithms which allow a computer to "see" the world require millions of labeled images. For mission critical applications such as autonomous vehicles these images often must be labeled down to a single pixel.

Natural Language Processing: To understand the meaning of phrases, algorithms are trained with large sets of written text that has been annotated based on parts of speech, meaning and sentiment.

Video Processing: Understanding videos requires the segmentation and recombination of two distinct training data sets—audio and visual. The audio file must be transcribed and annotated to enable Natural Language Processing and objects in the image files must be tagged to enable Computer Vision.

Sensor Processing: Refining algorithms which make decisions based on sensor data requires annotated sets of sensor data from sources such as the LiDAR systems of autonomous vehicles.

We group our algorithm training services into three phases: learning, generalizing, and predicting. Each of the three phases of development requires distinct support methodologies including quality, training, and knowledge management.

Beyond Data Annotation: We have begun moving up the value chain in AI Services to troubleshooting and remediation of AI applications online and in the field. Our future vision includes supporting algorithms for facial recognition, teaching new autonomous vehicles like drones to fly, identifying bullying in real-time on live gaming platforms, reading MRIs and x-rays accurately and helping to automatically detect cyber-security attacks; among many others.

Sales and Marketing

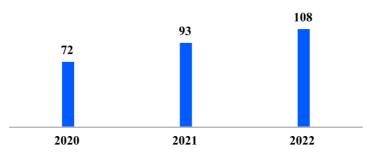


* Deal duration reflects the number of days between the creation of an opportunity in our opportunity management system and when a contract is signed or lost. This includes opportunities for both New Clients and Existing Clients.

We believe TaskUs has developed a strong reputation for its work with recognizable technology companies. Our sales team is organized in industry verticals to understand the unique needs of our prospects. We use our industry expertise serving

the digital economy to attract new innovators, big tech and enterprise companies looking to transform and innovate. We develop thesis-led prospecting strategies, and apply a multi-faceted pipeline generation process to drive engagement with our target clients. We invite them to our conferences, share value-added content and host them at events and virtual "meetups" in an effort to build genuine relationships as their trusted advisors.

Clients Generating \$500k+/Year in Revenue



Community Driven Marketing: Our marketing efforts are focused on leveraging our community and creating an ecosystem where prospects can engage with us and learn about our value proposition.

- *CX Summit*: Twice a year, we host a conference with hundreds of customer experience professionals, both clients and future clients of TaskUs. The summit features keynote speakers sharing their experiences and best practices, and roundtable discussions where leaders can connect with other leaders. On occasion these events are held virtually, or a hybrid of virtual and in-person, and over time have become increasingly global in nature.
- CX Meets: A smaller more intimate format where we connect leaders with leaders around the TaskUs brand.
- Trust and Safety Summits: Thought leadership events where we host or sponsor industry thought leaders, addressing regulation, fraud, bad actors, policy making and wellness.
- Ridiculously Good Dinners: We have hosted many dinners bringing together founders and C-suite level executives of notable technology companies.
- Ridiculously Good Events: We invite VIPs in our community to get to know us and each other through unique experiences. We believe these events
 contribute to significant new opportunities and goodwill with our prospects.

Effective and Highly-Efficient: We maintain an effective and efficient sales operating model by using industry-leading tools and a highly leveraged offshore sales support model. The TaskUs sales approach is based on modern SaaS industry sales models versus classic outsourcing models which tend to be "top heavy." We believe we have created a scalable sales engine that doesn't rely on "rainmakers" alone, but leverages junior level sales talent developed in-house to create effective sales teams. Vertically aligned business development representatives triage marketing qualified leads, perform outbound outreach to prospects, and generate pipeline while our sales executives and vice presidents focus on deal closure and value delivery. These teams take advantage of skilled proposal, marketing and demand generation resources offshore for support. We believe this approach lowers the total cost of sales and creates repeatability and sustainability by maintaining the entire sales funnel at all times.

Delivery and Operations

TaskUs operations are designed for agility and scale, with perpetual experimentation and iteration, and a devotion to data-driven decision making. We are comfortable operating for growth-stage companies with little outsourcing experience, or taking on scaled operations from some of the world's largest enterprises and technology companies which are highly standardized and outcome driven. We work with our clients to understand their objectives and design the most efficient process to meet and exceed these goals. In our 2022 cNPS Survey, 81% of all respondents agreed or strongly agreed that their programs' operational performance expectations are regularly met. To deliver to these standards we offer:

- Subject Matter Expertise: We have "SME" teams in each of our primary services—Digital Customer Experience, Trust and Safety and Artificial Intelligence Operations.
- Project Management Organization: Our "PMO" is the linchpin between sales and operations, leading the launch process to plan, execute and deliver for client success.

- Modern Service Excellence: We use real-time dashboards, via our PowerUs platform, and KPI management to meet and exceed our clients' expectations. Our process discipline has allowed us to achieve multiple certifications and compliance standards including Service Organization Report ("SOC 2 Type 2"), HIPAA and PCI-DSS.
- Agile Automation: There are often opportunities to continuously improve our efficiency and quality with our own technology. Our Digital Innovation team focuses on rapid prototyping using lightweight technical solutions like browser based extensions, robotic process automation, and productivity and workflow analytics.
- Data Science and Analytics: Our Business Intelligence teams apply data science to client data to drive insights back into our operations in a cycle of continuous improvement.

At the core of our operations are scaled teams of employees, our TaskUs teammates. These individuals ultimately determine the quality of service we provide our clients and, as such, we are obsessive about the standards of our frontline teammates and our team leaders, the first level of management. We have organized our global operating model around our sites, which are run by operations leaders, who act as "Site CEOs." Our operations are supported by centralized shared services based in the Philippines and India. Each of our sites has at least one leader on-site from each of our support functions, including Human Resources, Workforce Management and Information Technology. The combination of onsite leadership with scaled shared services allows us to support our Site CEO model in a cost effective manner and execute processes with the appropriate consistency globally while accounting for local nuance.

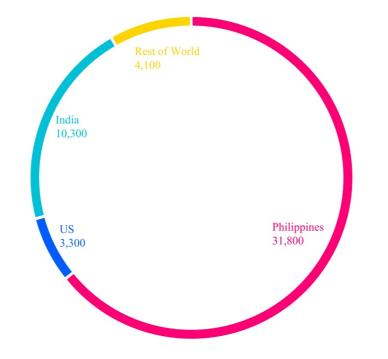
In 2022, we launched PowerUs to streamline and document tried and tested industry practices while balancing global consistency and local compatibility. By simplifying our processes, documenting our standards, and certifying people in their role, our teammates are empowered to work more efficiently on critical tasks and on innovative ideas that will help drive our growth and success. We anchored our work in PowerUs around three pillars: People, Process and Technology. We have certified teammates in various support functions and were able to promote a large portion of our frontline leadership through Academy, our initiative which helps drive retention, create a career path and promote our unique culture. We introduced new platforms for managing workforce, quality and Learning Experience. We believe these enhancements have driven efficiencies through the business, reduction in client complaints and enhanced employee experience. We hope to certify additional frontline leaders on best in class processes, and expect that our continued focus on PowerUs will drive efficiencies, best in class operations delivery and win more business.

Utilizing primarily offshore and near-shore markets is a central tenet of our service delivery strategy. Since 92% of our revenue in 2022 was delivered from non-voice, digital channels or omni-channel services, we are particularly well positioned to leverage an off-shore/near-shore model. As of December 31, 2022, we provided our services through a network of 27 locations in 13 countries, including one country where operations are expected to start in 2023, and had Headcount of approximately 49,500 people worldwide. The Philippines is our largest off-shore market with approximately 31,800 people, or 64% of total Headcount.

In addition to our on-site operations, we utilize an internally developed cloud-based operating model, Cirrus, which is customized to each of our geographies and enables our employees to deliver services remotely on behalf of our clients. With hybrid working becoming more common, our Cirrus strategy follows our client needs with some clients deciding to work 100% remotely and other clients utilizing a hybrid model. At TaskUs we have a tethered or hub and spoke model with sites where we can bring employees for orientation, training and team activities, but allows them to work from home predominantly. This allows TaskUs to tap into a wider talent pool. As of December 31, 2022, more than 50% of our teammates were working 100% remotely or utilizing a hybrid model.

We primarily delivered services remotely at the beginning of 2022 and slowly returned to a more hybrid model based on client and geographic needs as COVID-19 restrictions eased during the course of the year. We onboarded a new global leader for Cirrus and we will continue to transform our teammate experience by investing in bespoke tools that will promote the unique culture of TaskUs. This will ultimately support superior delivery to our clients and enhance retention rates for our frontline teammates. Given the recent shift to work-from-home at TaskUs, we expect our Cirrus Work@Home platform to be a meaningful part of our future delivery model.

We also leverage TaskVerse, launched in 2021, a centralized platform to source, recruit, and manage freelancers or "Taskers" from anywhere around the world. In addition to our full-time and in-house dedicated TaskUs Teammates, Taskers take on tasks such as audio transcription, image annotation, and data collection, among others. With the ability to work flexible hours from anywhere, TaskVerse opens a new dimension to attract, access and engage with the best global talent. During 2022, we executed numerous projects for multiple clients leveraging TaskVerse. As AI becomes more sophisticated and its applications become more global it can require data sets that are annotated by people who speak various languages and come from varying backgrounds and cultures. We believe that the TaskVerse platform could help us supplement our capabilities to meet these needs. We expect to continue to grow TaskVerse through continued improvement of platform capabilities, the launch of a dedicated mobile app and enhanced integration with data labeling partners.



TaskUs Headcount as of December 31, 2022

Headcount numbers are approximate

Human Capital

We believe that serving frontline employees helps us to better serve our clients. We believe clients choose TaskUs in part because they view our company culture as aligned with their own, which enables us to act as a natural extension of their brands and gives us an advantage in the recruitment of highly engaged frontline teammates who produce better results.

Our philosophy is simple: treat people well and they will deliver a better end customer experience which leads to happy clients and a thriving business. Our employees are the core of our business. Our success depends on our ability to attract, hire, train and retain sufficient numbers of employees in a timely fashion at our sites to support our operations. Our employee-centric culture, our focus on employee wellness and satisfaction and our employee-centric site selection enable us to meet that challenge and motivate our employees to stay for the long term. Our happy, motivated and hardworking employees in turn produce high-quality work for our clients.

We continually work on our company culture like it is a product we sell in the market, by listening to our employees like we listen to our clients. We leverage this feedback to drive continuous improvement and conduct quality control to ensure global consistency. Our primary culture-related goal metric is eNPS, the single most important barometer we use to measure employee engagement. In 2022, our eNPS was 65, and 75% of our employees who participated rated us 9 or 10 on a scale of 10.

Our ability to maintain high eNPS scores enables us to drive real business impact. We believe it drives improved attendance as our teammates show up on time and excited to work. We believe happy employees deliver better results and higher retention. The voluntary attrition rate for employees who were employed by TaskUs for more than 180 days was 26.0% for the year ended December 31, 2022.

Diversity

Our commitment to Diversity, Equity and Inclusion is deeply rooted in our culture and our core values. We believe that a truly Ridiculous team is one where each individual brings a unique perspective to the table, and that the best results are

achieved when people feel safe and empowered to be their authentic self. We aim to drive innovation and a higher business performance by focusing on the following pillars:

- Inclusive Hiring: welcoming talent from all walks of life, and sourcing talent from diverse backgrounds.
- Inclusive Practices: ensuring our practices and processes enable our leaders to make inclusive decisions.
- Inclusive Culture: nurturing an inclusive environment where we celebrate uniqueness and where everyone feels comfortable and appreciated by being their authentic self, including Employee Resource Groups to educate, drive change and foster collaboration in the workplace.
- · Community Outreach: giving back and supporting the communities in which we operate.

In 2022, we relaunched our diversity, equity and inclusion ("DEI") global strategy. We continued to drive education and awareness for our Global Communities of Focus: Women, LGBTQ+, Disabilities and Ethnic Diversity in the U.S., through various events with global and local scope, such as roundtable discussions with leaders and experts inside and outside of TaskUs, global learning sessions and discussion panels.

We launched a Global DEI dashboard, with the intent to understand the distribution and movement of our diverse talent, and drive our decisions based on data. In 2022, we also launched the first Global DEI Survey to understand our employees' experience of inclusion, and determine our priorities for 2023.

As of December 31, 2022, women made up 51% of our workforce and 47% of our managers at all levels.

Our Clients

As of December 31, 2022, we served over 150 clients, the majority of which are innovative technology companies in attractive, high growth industry verticals, including social media, e-commerce, gaming, streaming media, food delivery and ride sharing, Technology, FinTech and HealthTech. We work with a broad range of clients in different stages of their lifecycle, ranging from start-up companies to well-capitalized and established public companies with scaled operations. Our top 10 and top 20 clients accounted for 58% and 72% of our revenue for the fiscal year ended December 31, 2022, respectively. Our largest client, Meta, and our second largest client, DoorDash, generated 22% and less than 10% of our revenue for the fiscal year ended December 31, 2022, respectively. We have multiple agreements across several lines of business with our largest and second largest clients, which generally include a description of the services provided by TaskUs, invoicing and payment terms, the number of TaskUs employees to be assigned to a given campaign in each location in which the work is performed, client obligations for providing headcount forecasting and notice in the event of an increase or decrease in volume, and renewal and termination provisions, including termination for convenience subject to advance notice requirements of varying length. Under these agreements, our service fees are generally subject to minimums and maximums, depending on whether the actual volume of services provided falls below or exceeds periodic volume forecasts provided by these clients.

Our Competition

We compete in a large and fragmented market. We believe the principal competitive factors in our business include vendor company culture; ability to act as partners and support innovation; quality of personnel and service; breadth of offering; scalability and global coverage; ability to apply technology to improve efficiency and quality; and pricing.

We identify emerging industry verticals or those going through transformative changes, and we find attractive sub-segments to address these clients' needs. We have a demonstrated track record of rapidly scaling in the industries that we target. Unlike traditional outsourced providers, whose voice-based solutions largely cater to telecommunications, cable and financial services companies, we provide a global, omni-channel delivery model focused on supporting digital solutions. We believe companies choose TaskUs because of our deep expertise in working with the world's most innovative companies, corporate culture, leading employee wellness programs, high quality teammates and strong employee engagement, understanding of complex and rapidly changing industry dynamics, differentiated tech-enabled offerings combined with value added consulting services, and proven ability to rapidly scale.

Intellectual Property

The success of our business depends, in part, on our proprietary technology and intellectual property, including our proprietary processes and know-how. We have invested, and will continue to invest, in research and development to enhance our knowledge and capabilities, and to create specialized solutions for our clients. We rely on a combination of laws, security and confidentiality procedures, and contractual provisions to protect our intellectual property and proprietary information.

We require our employees to enter into written agreements upon the commencement of their relationships with us, which assign to us all deliverables and work product made, developed or conceived by them in connection with their employment or provision of services, including the intellectual property rights therein. These agreements also provide that any confidential or proprietary information disclosed or otherwise made available by us remains confidential.



We also enter into confidentiality and non-disclosure agreements with our clients. These customary agreements cover our use of our clients' software systems and platforms as our clients often own the intellectual property in the products we develop for them. Furthermore, we sometimes grant a perpetual, worldwide, royalty-free, nonexclusive, transferable and irrevocable license to our clients to use our pre-existing intellectual property, but only to the extent necessary in order to use the software or systems we develop for them.

We have registered or are registering various trademarks and service marks in the United States and other countries, including for "TaskUs." In some countries we also have common law rights to certain trademarks and service marks, including "TaskUs." Our ability to obtain trademark registrations varies from country to country, as does the duration of trademark and service mark registrations, which may generally be renewed indefinitely as long as the marks are in use and their registrations are properly maintained.

We also have and maintain certain trade secrets arising out of the authorship or creation of proprietary applications, systems and business practices. Confidentiality is maintained primarily through contractual clauses, and in the case of computer programs and information maintained in our electronic systems and networks, system access controls, tracking and authorization processes.

Our Technology

We maintain an innovative, flexible, scalable, resilient, and reliable technology infrastructure that helps us deliver our services and solutions to our clients. We utilize what we believe are industry-leading hardware and software components to provide for and enable the rapid growth of our business. Maintaining the integrity and security of our technology infrastructure is critical to our business, and as such we leverage what we believe are industry-leading and sophisticated security and monitoring tools to promote security and continued performance across our network.

The cloud-based technology supporting our services and solutions is flexible and scalable, and designed according to our clients' needs. We also integrate with our clients' existing platforms where required in order to deliver our services and solutions anywhere our clients need them.

Our strong operational standards and metrics emphasize operational excellence and data analytics to improve our performance and provide better results for our clients. For example, we build custom dashboards for our clients to provide real-time data insights, removing the need to wait for monthly reports. Our custom dashboards are one way we use technology to differentiate ourselves from competitors and to drive efficiency and build trust with our clients.

Our physical network is maintained by a high-quality infrastructure and networking organization, which consists of people around the world who are dedicated to pursuing seamless, uninterrupted service delivery to our clients. In addition, we have dedicated security and compliance professionals responsible for cyber security, fraud, and compliance.

Regulation

We are subject to a number of U.S. federal and state and foreign laws and regulations that involve matters central to our business. These laws and regulations may involve data privacy and security, intellectual property, competition, consumer protection, export taxation, export controls, economic sanctions and other subjects. Many of the laws and regulations to which we are subject are still evolving and being tested in courts and could be interpreted in ways that are contradictory to each other, and/or could harm our business. In addition, the terms of our service contracts typically require that we comply with applicable laws and regulations. In some of our service contracts, we are contractually required to comply even if such laws and regulations apply to our clients, but not to us, and sometimes our clients require us to take specific steps intended to make it easier for our clients to comply with requirements that are applicable to them. If we fail to comply with any applicable laws and regulations, we may be restricted in our ability to provide services, and may also be the subject of civil or criminal actions involving penalties, any of which could have a material adverse effect on our operations. See "Risk Factors—Risks Related to Our Business and Industry—Our business is subject to regulations related to the processing of certain types of sensitive and confidential information. Any failure to comply with applicable data privacy and security laws and regulations could harm our business, results of operations and financial condition."

Tax

Several of our sites located within special economic zones in the Philippines benefit from favorable tax treatment provided by registrations with Philippine Economic Zone Authority ("PEZA") and the Philippine Board of Investment ("BOI"). These benefits vary from site to site and may include income tax holidays, reduced income taxes, and reduced VAT. Under the PEZA/BOI registrations, favorable tax treatment for certain of our PEZA-registered sites expired, but may be renewed for subsequent periods provided we meet the criteria for Net Foreign Exchange Earnings ("NFEE") and Capital Equipment Labor Ratio ("CELR"). While we believe the ability to meet these requirements is within our control, there can be no assurance that we will retain these benefits in the future.

The initial term including the subsequent extensions of the income tax holiday ("ITH") for three of our sites has expired. One of our sites expired as of July 2021; a second site expired in December 2021 and a third site expired in September 2022. All three sites with expired ITH were granted reduced income tax rates of 5% based on gross income and will end by April 2031. A fourth site's initial term of ITH expired in November 2022 and was granted a one year ITH extension ending in November 2023. We continue to engage with PEZA/BOI in order to meet the necessary criteria for favorable tax treatment and plan to file the extension applications before the due date of the fourth site. We have one site registered with the BOI which has been granted a five-year ITH beginning from the anticipated 2023 start date of its commercial operations.

Data Privacy and Security

We are subject to state, federal and international laws and regulations that require us to maintain the privacy and security of personally identifiable information that we process, including General Data Protection Regulation ("GDPR"), the Health Insurance Portability and Accountability Act of 1996 and the Health Information Technology for Economic and Clinical Health Act, as amended, and related regulations (collectively, "HIPAA") and the California Consumer Privacy Act ("CCPA"). Our legal and information security teams are responsible for overseeing our data protection strategy and implementation to monitor our compliance with such laws and regulations, including by managing, implementing, and overseeing internal privacy policies and security measures, such as the regular monitoring and testing of systems and equipment. We are also subject to the self-regulatory standards that require companies that process payment card data to implement certain data security measures.

HIPAA

Certain clients require solutions that ensure security due to nature of the content being distributed and associated applicable regulatory requirements. In particular, our employees may access protected health information, which triggers our required compliance with HIPAA. HIPAA imposes privacy, security and breach notification obligations on certain health care providers, health plans, and health care clearinghouses, known as covered entities, as well as their business associates that perform certain services that involve creating, receiving, maintaining or transmitting protected health information for or on behalf of such covered entities. HIPAA requires covered entities and business associates, like us, to develop and maintain policies with respect to the protection of, and use the disclosure of electronic protected health information, and to follow certain notification requirements in the event of a breach. Violations of HIPAA may result in significant civil, criminal and administrative fines and penalties and/or additional reporting and oversight obligations if required to enter into a resolution agreement and corrective action plan with the United States Department of Health and Human Services ("HHS") to settle allegations of HIPAA non-compliance. Further, entities that knowingly obtain, use, or disclose protected health information maintained by a HIPAA covered entity in a manner that is not authorized or permitted by HIPAA may be subject to criminal penalties. As a "business associate," we are directly liable for compliance with HIPAA's privacy and security requirements. We also have obligations under the business associate agreements that we are required to enter into with certain clients that are covered by HIPAA and certain subcontractors that we engage in connection with our business operations.

Content Moderation

Certain laws may apply to content moderation, such as laws regulating hate speech on the internet. Governments may seek to impose additional regulations moderating content on the internet. These laws are currently the subject of significant debate, and we expect that these laws will continue to evolve and change over time.

Anti-Corruption

The Foreign Corrupt Practices Act ("FCPA") prohibits United States businesses and their representatives from offering to pay, paying, promising to pay or authorizing the payment of money or anything of value to a foreign official in order to influence any act or decision of the foreign official in his or her official capacity or to secure any other improper advantage in order to obtain or retain business. The FCPA also obligates companies whose securities are listed in the United States to comply with accounting provisions requiring us to maintain books and records, which in reasonable detail, accurately and fairly reflect the transactions and dispositions of the assets of the corporation, including international subsidiaries, if any, and to devise and maintain a system of internal accounting controls sufficient to provide reasonable assurances regarding the reliability of financial reporting and the preparation of financial statements.

Globally, other countries in which we operate have enacted anti-bribery laws and/or regulations similar to the FCPA, such as the Anti-Graft and Corrupt Practices Act in the Philippines and the United Kingdom Bribery Act 2010, all of which prohibit companies and their intermediaries from bribing government officials for the purpose of obtaining or keeping business or otherwise obtaining favorable treatment. We operate in many parts of the world that have experienced government corruption to some degree, and, in certain circumstances, strict compliance with anti-bribery laws may conflict with local customs and practices, although adherence to local customs and practices is generally not a defense under United States and

other anti-bribery laws. We maintain a Global Code of Conduct and various other policies against bribery and corruption, and train and monitor our employees to act in accordance with these policies.

Where You Can Find More Information

We file annual, quarterly and current reports, proxy statements and other information with the SEC. Our SEC filings are available to the public over the internet at the SEC's website at www.sec.gov. Our SEC filings are also available on our website at ir.taskus.com as soon as reasonably practicable after they are filed with or furnished to the SEC. Our website and the information contained on or connected to that site are not incorporated into this Annual Report on Form 10-K.

Item 1A. Risk Factors

Certain factors may have a material adverse effect on our business, financial condition, and results of operations. You should carefully consider the following risks, together with all of the other information contained in this Annual Report, including the sections titled "Cautionary Note Regarding Forward-Looking Statements" and "Management's Discussion and Analysis of Financial Condition and Results of Operations" and our financial statements and the related notes included elsewhere in this Annual Report. Any of the following risks could have an adverse effect on our business, financial condition, results or operations or prospects and could cause the trading price of our Class A common stock to decline, which would cause you to lose all or part of your investment. Our business, financial condition, results of operations or prospects could also be harmed by risks and uncertainties not currently known to us or that we currently do not believe are material.

Risks Related to Our Business and Industry

Our business is dependent on key clients, and the loss of a key client could have an adverse effect on our business and results of operations.

We derive a substantial portion of our revenue from a few key clients who generally retain us across multiple service offerings. Our top five clients accounted for 44% of our revenue for the fiscal year ended December 31, 2022. Our top client accounted for an aggregate of 22% of our revenue for the fiscal year ended December 31, 2022, across multiple service offerings. The reduction in revenue or loss of all or a portion of our business with, or the failure to retain a significant amount of business with, any of our key clients could have a material adverse effect on our business, financial condition and results of operations.

Our clients may terminate contracts before completion or choose not to renew contracts and a loss of business or non-payment from clients could materially affect our results of operations.

Our ability to maintain continuing relationships with our clients is essential to the growth and profitability of our business. However, the volume of work performed for any specific client is likely to vary from year to year, especially since we generally are not our clients' exclusive outsourcing provider and we generally do not have long-term commitments from clients to purchase our services and solutions. Our contracts are typically one to three years in length with automatic renewal provisions, but certain contracts may provide for termination at the client's convenience with advance notice and may or may not include penalties or required payments in the event the termination right is exercised.

Our clients' ability to terminate engagements with or without cause, including for convenience, or opt for month to month contracts makes our future revenues and profitability uncertain.

In addition, the services and solutions we provide to our clients, and the revenue and income from those services and solutions, may decline or vary as the type and quantity of services and solutions we provide changes over time. Our ability to establish and maintain multi-year close relationships with our clients is essential to the growth and profitability of our business. If we fail to maintain these relationships and successfully obtain new engagements from our existing clients, we may not achieve our revenue growth and other financial goals.

There are a number of factors relating to our clients that are outside of our control, which have in some cases led them to terminate or not renew a contract or project with us, be unable to pay us, or restrict our agreements with other clients, including:

- financial difficulties;
- a demand for price reductions by that client;
- corporate restructuring, or mergers and acquisitions activity;
- change in our client's outsourcing strategy to retain the same type and volume of work with TaskUs but to enter into lower cost contracts and move work to another lower-cost TaskUs support location;
- change in strategic priorities or economic conditions, resulting in elimination of the impetus for the project or a reduced level of technology related spending;
- change in outsourcing strategy resulting in moving more work to the client's in-house technology departments or to our competitors or transfer to a lower cost TaskUs support location;
- government regulation that affects our clients' business;
- restrictions on serving certain potential clients that may be viewed as competing with certain existing clients;
- replacement of existing software with packaged software supported by licensors; and
- uncertainty and disruption to the global markets.

Termination or non-renewal of a client contract could cause us to experience a higher than expected number of unassigned employees and thus compress our margins until we are able to reallocate our headcount. The loss of any of our

major clients or a significant decrease in the volume of work they outsource to us or the price they are willing or able to pay us, if not replaced by new service engagements and revenue, could cause us to incur expenses, including related to severance payments, and materially adversely affect our revenues and results of operations.

We may fail to cost-effectively acquire and retain new clients, which would adversely affect our business, financial condition and results of operations.

Our continued growth depends on our ability to cost-effectively acquire new clients, particularly high-growth companies where there is a significant opportunity to expand our relationship in subsequent periods. Our ability to acquire new clients, in turn, depends on our ability to attract, train, retain and motivate sales and marketing personnel; remain competitive in our industry; anticipate and address the technological and geographic needs of our clients; and foster awareness of our services and our brand, among other factors. In addition, our ability to attract new clients in new industry verticals, new geographies and with respect to new services or solutions will depend on our ability to effectively train our sales and marketing personnel and develop effective strategies to communicate the value of our services to prospective clients in those industries and geographies. Our clients operate in highly competitive industries that are subject to constant change and disruption. To the extent that our clients do not succeed, we will need to identify and attract new clients that we believe present opportunities for growth and expansions with TaskUs. We cannot guarantee that we will continue to identify or attract new clients, including high-growth, brand defining consumer technology companies.

Even when we do attract new clients, such new client wins may not result in significant revenue, and there can be no assurance that we will be able to expand the relationship or that the client will not terminate. Accordingly, net revenue retention, win rate and new client wins should not be viewed as leading indicators of our revenue. In addition, a significant portion of the revenue we recognize in each period is derived from agreements entered into in prior periods. Consequently, a decline in sales to new clients or a decline in renewals or upsells with existing clients in any one period may not be immediately reflected in our results of operations for such period, but could be reflected in future periods.

If we provide inadequate service or cause disruptions in our clients' businesses or fail to comply with the quality standards required by our clients under our agreements, it could result in significant costs to us, the loss of our clients and damage to our corporate reputation.

Any defects or errors or failure to meet clients' expectations in the performance of our contracts could result in claims for substantial damages against us. Our contracts generally limit our liability for damages that arise from negligent acts, errors, mistakes or omissions in rendering services to our clients. However, we cannot be sure that these contractual provisions will protect us from liability for damages in the event we are sued. In certain circumstances, we have agreed to high liability limitations or unlimited liability for some claims, such as claims related to intellectual property infringement or data security breaches. Such claims for which we may be required to indemnify our clients, could be substantial. The successful assertion of one or more large claims against us in amounts greater than those covered by our current insurance policies could materially adversely affect our business, financial condition and results of operations. Even if such assertions against us are unsuccessful, we may incur reputational harm and substantial legal fees. In addition, a failure or inability to meet a contractual requirement could seriously damage our reputation and limit our ability to attract new business.

Also, many of our client contracts contain timing commitments, service level and performance requirements, including requirements relating to the quality of our solutions. Failure to complete projects by scheduled dates may cause reputational harm and the loss of future business. Failure to meet service requirements or real or perceived errors made by our employees in the course of delivering our solutions could result in a reduction of revenue, which could have a material adverse effect on our business, financial condition, results of operations and prospects.

Unauthorized or improper disclosure of personal or other sensitive information, or security breaches and incidents, whether inadvertent or purposeful, including as the result of a cyber-attack, could result in liability and harm our reputation, each of which could adversely affect our business, financial condition, results of operations and prospects.

Our business depends significantly upon our technology infrastructure, data, equipment, and systems. Our clients also typically provide data and systems that our employees use to provide services to those clients. Internal or external attacks on our, our third party service providers' or our clients' technology infrastructure, data, equipment, or systems could disrupt the normal operations of our and our clients' businesses, including by impeding our ability to provide critical solutions to our clients. In addition, in the ordinary course of our business we collect, use, store, process, and transmit information about our employees, our clients and customers of our clients, including personal information and protected health information. While we believe we take reasonable measures to protect the security of, and against unauthorized or other improper access to, our technology infrastructure, data, equipment, and systems, including with respect to personal, protected health, and proprietary information, it is possible that our security controls and practices may not prevent unauthorized or other improper access to our technology infrastructure, data, equipment, or systems, or the disclosure or misuse of personal, protected health or proprietary information. Such unauthorized or other improper access, disclosures, security breaches or incidents may be inadvertent, or



may be caused by intentional misconduct or other malfeasance or by human error or technical malfunctions, including those caused by hackers, employees, contractors, or vendors. In the past, we have experienced, and in the future, we may again experience, data security incidents resulting from unauthorized access to our and our service providers' systems and unauthorized acquisition of our data and our clients' data including: inadvertent disclosure, misconfiguration of systems, phishing or malware attacks.

Cybersecurity threats and attacks may take on a variety of forms, ranging from inadvertent disclosures or acts by employees to purposeful attacks by individuals and groups of hackers and even sophisticated organizations, including state-sponsored actors. Cybersecurity risks may result from viruses, worms, and other malicious software programs, to hacking or other significant security incidents (e.g., phishing and ransomware attacks) targeted against information technology infrastructure and systems, any of which could result in (i) disclosure, unauthorized access to, or corruption of data, including personal information, confidential information and proprietary information, (ii) defective products, including as a result of system and production downtimes, and (iii) interruptions in the ability to operate our business. Any of the foregoing could subject us to liability or damage our reputation. In addition, as the techniques used to obtain unauthorized access or sabotage systems change frequently and may not be identified when they are first launched against a target, despite our efforts to secure our technology infrastructure, data, equipment, and systems, we may be unable to anticipate or promptly detect all attacks or to implement adequate preventative or mitigation measures against them.

Any unauthorized access, acquisition, use, or destruction of data we collect, use, store, process or transmit, the unavailability of such data, or other disruptions of our ability to provide services and solutions to our clients, regardless of whether it originates or occurs on our systems or those of third party service providers or our clients, could expose us to significant liability under our contracts, as well as to regulatory actions, litigation, investigations, remediation obligations, damage to our reputation and brand, supplemental disclosure obligations, loss of client, customer, consumer, and partner confidence in the security of our applications, impairment to our business, and corresponding fees, fines, costs, expenses, loss of revenues, and other potential liabilities as well as increased costs or loss of revenue or other harm to our business. In addition, if a high profile security breach occurs within our industry, our clients and potential clients may lose trust in the security of our systems and information even if we are not directly affected.

Further, as we continue to evaluate new solutions and services for our clients, these new solutions or services, or the third-party components we use to provide such solutions, may contain or introduce cybersecurity threats or vulnerabilities to our clients' information technology networks. Our clients may maintain their own proprietary, sensitive, regulated or confidential information that could be compromised in a cybersecurity attack or incident, or their systems may be disabled or disrupted as a result of such an attack or incident. Our clients, regulators, or other third parties may attempt to hold us liable, through contractual indemnification clauses or directly, for any such losses or damages resulting from such an attack.

Trust and Safety (formerly known as Content Security), including content monitoring and moderation services, is a large portion of our business. The longterm impacts on the mental health and well-being of our employees doing this work are unknown. This work may lead to stress disorders and may create liabilities for us. This work is also subject to significant press and regulatory scrutiny. As a result, we may be subject to negative publicity or liability, or face difficulties recruiting and retaining employees, any of which could have an adverse effect on our reputation, business, financial condition and results of operations.

Some of our clients maintain platforms and websites that permit users to post content that is made generally available on these platforms and websites. These posts sometimes contain content that is defamatory, pornographic, hateful, violent, racist, scandalous, obscene, offensive, objectionable, or illegal, or that otherwise violates the policies of our clients ("Prohibited Content"). In addition to Prohibited Content, employees review posts that are political in nature, which may constitute objectionable content to them. Some of our employees work as content moderators on behalf of our clients, screening posts for Prohibited Content. While we believe that content moderation is a vital part of maintaining an open and safe internet for everyone, employees exposed to Prohibited Content on a regular basis are more likely to develop mental health issues, such as stress disorders, or experience other negative health impacts, and are more likely to resign from their employment. In addition, employers of content moderators, including our company, have been subject to significant negative media coverage and other public relations challenges, as well as legal actions by or on behalf of content moderators claiming significant damages for mental health issues allegedly developed while on the job. Additionally, content moderation is subject to regulation in certain jurisdictions and we may receive inquiries from government authorities and regulators regarding our compliance with laws and regulations, many of which are evolving and subject to interpretation.

We are dedicated to improving the efficiency and accuracy of content moderation while also mitigating its impact on the health and well-being of our content moderator employees. Despite these efforts, we could be subject to claims made by such employees. These claims could lead to liability and negative publicity, harm our reputation, and impact our ability to retain or recruit employees to work as content moderators. For example, we may be required under applicable law to provide accommodations for employees who experience or assert they are experiencing such mental health consequences. These

accommodations could result in increased costs and reductions in the availability of employees who can perform content moderation work for our clients. Our content moderation employees may also make claims under workers' compensation programs or other public or private insurance programs in connection with their employment or applicable labor or other laws. Any such employee claims or demands could result in increased costs, and could lead us to limit our content moderation business entirely, any of which would adversely impact our business, financial condition and results of operations.

In addition to employee-related controversies surrounding content moderation, companies that are engaged in content moderation, including certain of our clients, are under increasing scrutiny by both the public and lawmakers to be more transparent about how content moderation decisions are made and about the guidelines they create.

We also face scrutiny for our application of our client guidelines. Our content moderation employees may erroneously or deliberately make content moderation decisions, many of which may be subjective in nature, that are inconsistent with client guidelines, which could result in a failure to meet our clients' expectations or adverse publicity, either of which could impair our reputation and our ability to retain existing clients or attract new clients or expose us to liability to users of client platforms. In addition, the content that our content moderation employees analyze is selected for review by our clients' systems and moderated by our employees based on our clients' policies and rules, and the tools used by our clients to identify content may fail to identify content that violates relevant content policy or community guidelines or, in certain jurisdictions, legal requirements. Although the methods employed to select content for review are not within the scope of the services we provide, the failure of objectionable content to be appropriately moderated on our clients' platforms, for whatever reason, could adversely impact our reputation for content moderation service delivery and our ability to attract and retain clients.

Our business, and those of our clients, are subject to laws related to content moderation in some jurisdictions. In the United States, the Communications Decency Act ("CDA") Section 230 provides protection to those who provide "interactive computer services" (e.g., websites, social media platforms) from being liable for the speech of their users (with certain exceptions). The law also shields interactive computer services from civil liability for a good faith action voluntarily taken to restrict access to or availability of content that the provider or user considers to be obscene, lewd, lascivious, filthy, excessively violent, harassing, or otherwise objectionable, whether or not such material is constitutionally protected. The content moderation that is both required and permitted by CDA Section 230 is currently a topic of significant debate in the United States, with some taking the position that interactive computer services are using CDA Section 230 to censor speech, and others taking the position that not enough action is being taken to remove Prohibited Content. As a result of our content moderation business, we risk being part of this ongoing controversy, which could result in negative publicity and harm our ability to retain and attract clients, and negatively impact our business, financial condition and results of operations.

Furthermore, changes to CDA Section 230 are currently being debated by lawmakers, but the final content of these changes, if any, are currently unknown. In October of 2020, the chair of the Federal Communications Commission ("FCC") announced that the FCC will be drafting regulations to clarify the meaning of CDA Section 230. Changes to CDA Section 230 remain uncertain, and could have a significant impact on our business, including by requiring us to comply with additional regulations, subjecting our business, and the businesses of our clients, to increased liability for content moderation activities, significantly increasing our expenses to comply with applicable laws and regulations, or shrinking the market for content moderation, any of which would adversely impact our business, financial condition and results of operations.

Our failure to detect and deter criminal or fraudulent activities or other misconduct by our employees, or third parties such as contractors and consultants that may have access to our data, could result in loss of trust from our clients and negative publicity, which would have an adverse effect on our business and results of operations.

Because we have access to our clients' sensitive and confidential information in the ordinary course of our business, our employees have engaged and could engage in criminal, fraudulent or other conduct prohibited by applicable law, client contracts or internal policy. The remote work environment implemented in our response to the COVID-19 pandemic and our inability to maintain access controls on physical space has reduced our ability to monitor employee conduct and has elevated the risk of our employees engaging in such conduct undetected by us. For example, employees may exfiltrate data from client systems by using cameras to photograph their computer screens or provide unauthorized users with access to our and clients' computer systems. Since transitioning to a remote work environment, we have detected increased incidence of attempted employee fraud. For example, certain of our employees have abused their access to client systems to confer benefits, such as credits for our clients' services, on themselves or their associates, improperly collected sensitive customer data such as credit card or other payment information and engaged in other malfeasance, which has in certain cases resulted in harm to our relationships with impacted clients. Although we terminate employees when our investigations establish misconduct and have implemented measures designed to identify and deter such misconduct, such as fraud prevention training, there can be no assurance that such measures will prevent or detect further employee misconduct. If our employees, or third parties, including contractors and consultants, use their access to our and our clients' systems as a conduit for criminal activity or other misconduct, our clients and their customers may not consider our services and solutions safe and trustworthy, and we could receive negative press coverage or other public attention as a result. Such loss of trust and negative publicity could cause our

existing clients to terminate or reduce the scope of their dealings with us and harm our ability to attract new clients, which would have an adverse effect on our business and results of operations. Further, we may be subject to claims of liability by our clients or their customers based on the misconduct or malfeasance of our employees, and our insurance policies may not cover all potential claims to which we are exposed or indemnify us for all liability.

Global economic and political conditions, especially in the social media and meal delivery and transport industries from which we generate significant revenue, could adversely affect our business, results of operations, financial condition and prospects.

Our results of operations may vary based on the impact of changes in the global economy and political environment on us and our clients. While it is often difficult to predict the impact of general economic and political conditions on our business, unfavorable economic or political conditions could adversely affect the demand for some of our clients' products and services and, in turn, could cause a decline in the demand for our services and solutions and materially adversely affect our revenues, financial condition and results of operations. We derive a significant portion of our revenues from high-growth consumer technology companies located in the United States. In particular, a substantial portion of our clients are concentrated in the social media, meal delivery and transport industries. The transportation, hospitality, entertainment, e-commerce, FinTech (including cryptocurrency) and retail industries are particularly sensitive to the economic environment, and tend to decline during general economic downturns. In the past we have experienced, and may in the future experience, substantial variation in revenues from our high growth consumer technology clients, including our FinTech (including cryptocurrency) clients. Our business growth largely depends on continued demand for our services and solutions from clients in these industries and other industries that we may target in the future, as well as on trends in these industries to purchase such services and solutions or to move such services and solutions in-house.

In addition, as many of our clients are venture-backed technology companies that have not yet attained profitability, our clients may be particularly susceptible to economic downturns, especially if economic or financial conditions impair their ability to access continued funding. If the U.S. economy further weakens or slows, or a negative or an uncertain political climate persists, pricing for our services and solutions may be depressed and our clients may reduce or postpone their spending significantly, which may, in turn, lower the demand for our services and solutions and negatively affect our revenues and profitability.

Our business is heavily dependent upon our international operations, particularly in the Philippines and India, and any disruption to those operations would adversely affect us.

Our business and future growth depend largely on continued demand for our services performed in the Philippines and the United States. During the fiscal year ended December 31, 2022, we derived 53% of our revenue from work performed in the Philippines, 26% of our revenue from work performed in the United States and 11% of our revenue from work performed in India. The Philippines has experienced political instability, acts of natural disaster, such as typhoons and flooding, and the occasional health and security threat and continues to be at risk of similar and other events that may disrupt our operations. In addition, we have benefited from many policies of the Government of India and the Indian state government in the state in which we operate which are designed to promote foreign investment. There is no assurance that such policies will continue. Various factors, such as changes in the central or state governments, could trigger significant changes in India's economic liberalization and deregulation policies and disrupt business and economic conditions in India generally and our business in particular. We also conduct operations in Mexico, Taiwan, Ireland, Greece, Croatia, Serbia, Colombia, Malaysia and other international locations which are subject to various risks germane to those locations.

Our international operations, particularly in the Philippines and India, and our ability to maintain our offshore sites in those jurisdictions are an essential component of our business model, as the labor costs in certain of those jurisdictions are substantially lower than the cost of comparable labor in the United States and other developed countries, which allows us to competitively price our solutions. Our competitive advantage would be greatly diminished and may disappear altogether as a result of a number of factors, including:

- political unrest and geopolitical tensions;
- social unrest;
- terrorism or war;
- health pandemics (including the COVID-19 pandemic) or epidemics;
- failure of power grids in certain of the countries in which we operate, which are subject to frequent outages;
- currency fluctuations;
- changes to the laws of the jurisdictions in which we operate; or
- increases in the cost of labor and supplies in the jurisdictions in which we operate.

Our business and our international operations may also be affected by actual or threatened trade war or other governmental action related to trade restrictions, such as tariffs or other trade controls. If we are unable to continue to leverage the skills and experience of our international workforce, particularly in the Philippines and India, we may be unable to provide our solutions at an attractive price and our business could be materially and negatively impacted.

In addition, the Russian invasion of Ukraine and resulting sanctions and other measures imposed in response thereto have increased the level of economic and political uncertainty in Eastern Europe and worldwide. We do not have employees, facilities, or operations in either Russia or Ukraine; however, the continuation of the conflict or its political expansion into surrounding geographic areas could directly impact us, our clients, vendors or subcontractors, which could impact our operations and financial performance. We continue to monitor the situation closely to ensure business continuity plans are in place for neighboring countries where we have a presence, but there can be no assurance that such plans will be effective.

Our business is subject to a variety of U.S. federal and state, as well as international laws and regulations, including those regarding data privacy and security, and we or our clients may be subject to regulations related to the processing of certain types of sensitive and confidential information. Any failure to comply with applicable data privacy and security laws and regulations could harm our business, results of operations and financial condition.

We and our clients are subject to data privacy and security-related laws and regulations that impose obligations in connection with the collection, use, storage, processing or transmitting of personal and sensitive information. Existing U.S. federal and various state and foreign data privacy and security related laws and regulations are rapidly evolving and subject to potentially differing and/or contradictory interpretations, and we expect that legislative and regulatory bodies will expand existing or enact new laws and regulations regarding data privacy and information security related matters in the future, which may require us to expend significant resources to adapt to these changes, or stop offering our services and solutions in certain countries. In addition, because the scope of these laws is changing and may be subject to differing interpretations, and may be inconsistent among countries and jurisdictions in which we operate, or conflict with other rules, it may be costly for us to comply with these laws and regulations, and our attempts to comply with them may adversely affect our business, results of operations and financial condition.

Because global laws, regulations, industry standards and other legal obligations concerning privacy and data security have continued to develop and evolve rapidly, it is possible that we or our business may not be, or may not have been, compliant with each such applicable law, regulation, industry standard or other legal obligation. We, our clients or our third-party service providers could be adversely affected if legislation or regulations are expanded to require changes in our business practices or the business practices of our clients, or our third-party service providers or if governing jurisdictions interpret or implement their legislation or regulations in ways that negatively affect our, our clients' or our third-party service providers' business, results of operations or financial condition.

Although we believe we take reasonable efforts to comply with all applicable laws and regulations with respect to security of our own systems, networks, and data, we rely heavily on the use of our clients' and third party service providers' systems to perform services, and we have no or limited ability to control such parties' systems, policies and practices or ensure that there are adequate safeguards in place with respect to these systems. If we or our customers or third-party service providers fail to comply with current or future laws or regulations, we may be subject to litigation regulatory investigations, fines, individual claims, commercial liabilities or other liabilities, as well as negative publicity and a potential loss of business.

We also strive to comply with applicable industry (including self-regulatory) standards and codes of conduct relating to privacy and information security, and are subject to the terms of our own privacy policies and privacy-related obligations to third parties. Any failure or perceived failure by us to comply with applicable industry standards and codes of conduct, our privacy policies, or our privacy-related obligations to third-parties, may result in litigation, regulatory investigations, fines, individual claims, commercial liabilities or other liabilities, as well as negative publicity and a potential loss of business. Further, although we generally obtain and rely on contractual representations that our clients are in compliance with applicable laws and regulations, any such failure or perceived failure by our clients with respect to their users, customers or other third parties, may result in similar consequences to them and, to the extent our work for such clients is associated with such failure or perceived failure, to us. Additionally, if third parties we work with violate applicable laws, our policies or other privacy or security-related obligations, such violations may also put our clients' information at risk and could in turn have an adverse effect on our business. Governmental agencies may also request or take data for national security or informational purposes, and also can make data requests in connection with criminal or civil investigations or other matters, which could harm our reputation and our business.

Certain of our clients are engaged in highly regulated industries and require solutions that ensure security given the nature of the content and information being distributed and associated applicable regulatory requirements. In particular, our employees may access, use or disclose protected health information in compliance with the requirements of the Health Insurance Portability and Accountability Act of 1996, as amended by the Health Information Technology for Economic and Clinical

Health Act, and related regulations, which are collectively referred to as HIPAA, and/or related federal and state laws and regulations. As a business associate, we are directly liable for compliance with HIPAA's privacy and security requirements. We also have obligations under the business associate agreements that we are required to enter into with certain clients that are covered by HIPAA and certain subcontractors that we engage in connection with our business operations. Compliance efforts can be expensive and burdensome, and responses to enforcement activity can consume significant internal resources. If we fail to comply with our obligations under HIPAA and related federal and state laws and regulations, we may be subject to penalties, mitigation and breach notification expenses, private litigation and contractual damages, corrective action plans, resolution and monitoring agreements and related regulatory oversight and reputational harm.

Our business prospects will suffer if we are unable to continue to anticipate our clients' needs by adapting to market and technology trends, investing in technology as it develops, and adapting our services and solutions to changes in technology and client expectations.

The use of technology in our industry has and is expected to continue to expand and change rapidly. Our business depends, in part, upon our ability to develop and implement solutions that anticipate and keep pace with continuing changes in technology, industry standards and client preferences. We may incur significant expenses in an effort to keep pace with client preferences for technology or to gain a competitive advantage through technological expertise or new technologies.

If we do not recognize the importance of a particular new technology to our business in a timely manner, are not committed to investing in and developing or adopting such new technology and applying these technologies to our business, or are unable to attract and retain the technologists necessary to develop and implement such technologies, our current solutions may be less attractive to existing and new clients, and we may lose market share to competitors who have recognized these trends and invested in such technology. There can be no assurance that we will have sufficient capacity or capital to meet these challenges. Any such failure to recognize the importance of such technology, a decision not to invest in and develop or adopt such technology that keeps pace with evolving industry standards and changing client demands, or an inability to attract and retain the technologists necessary to develop and implement such technology could have a material adverse effect on our business, financial condition, results of operations and prospects.

Our growth and profitability will depend on our ability to develop and adopt new services and solutions that expand our existing offerings by leveraging new technological trends and cost efficiencies in our operations, while meeting rapidly evolving client expectations. As technology evolves, more tasks currently performed by our team members may be replaced by automation, robotics, artificial intelligence, chatbots and other technological advances, which puts our lowerskill tier one customer care offerings at risk. These technology innovations could potentially reduce our business volumes and related revenues, unless we are successful in adapting and deploying them profitably.

We may not be successful in anticipating or responding to our client expectations and interests in adopting evolving technology solutions, and their integration in our offerings may not achieve the intended enhancements or cost reductions. Services and solutions offered by our competitors may make our services and solutions not competitive or even obsolete and may negatively impact our clients' interest in our solutions. Our failure to innovate, maintain technological advantages, or respond effectively and timely to transformational changes in technology could have a material adverse effect on our business, financial condition, and results of operations.

Fluctuations against the U.S. dollar in the local currencies in the countries in which we operate could have a material effect on our results of operations.

A majority of our revenues are in U.S. Dollars and our costs are primarily in local currencies, including the U.S. Dollar, Philippine Peso, Indian Rupee, Mexican Peso, Euro and Taiwanese Dollar. While we utilize hedging contracts, an appreciation of local currencies against the U.S. Dollar would cause a net adverse impact to our profitability. Our exchange rate forward contracts are not designated hedges under Accounting Standards Codification Topic 815, Derivatives and Hedging. Because our financial statements are presented in U.S. Dollars and revenues are primarily generated in U.S. Dollars, whereas some portion of the cost is incurred in foreign currencies, any significant unhedged fluctuations in the currency exchange rates between the U.S. Dollar and the currencies of countries in which we incur costs in local currencies will affect our results of operations and financial statements. This may also affect the comparability of our financial results from period to period, as we convert our subsidiaries' statements of financial position into U.S. Dollars from local currencies at the period-end exchange rate, and income and cash flow statements at average exchange rates for the year. See Part II, Item 7 "Management's Discussion and Analysis of Financial Condition and Results of Operations—Trends and Factors Affecting our Performance."

As we increase our revenues from non-U.S. sites or expand our solution delivery or back office footprint to other international locations, this effect may be magnified. We may in the future engage in additional hedging strategies in an effort to reduce the adverse impact of fluctuations in foreign currency exchange rates, which may not be successful. See also Part II, Item 7A "Quantitative and Qualitative Disclosures About Market Risk—Foreign Currency Risk."



Our business depends on a strong brand and corporate reputation, and if we are not able to maintain and enhance our brand, our ability to expand our client base will be impaired and our business and operating results will be adversely affected.

Our corporate reputation is a significant factor in our clients' and prospective clients' determination of whether to engage us. We believe the "TaskUs" brand name and our reputation are important corporate assets that help distinguish our services from those of our competitors and also contribute to our efforts to recruit and retain talented employees. However, our corporate reputation is susceptible to damage by actions or statements made by current or former employees or clients, competitors, vendors, adversaries in legal proceedings and government regulators, as well as members of the investment community and the media. Our reputation could also be harmed by our association with certain clients with high visibility in the public. There is a risk that negative information about our company, even if based on false rumor or misunderstanding, could adversely affect our business. In particular, damage to our reputation could be difficult and time consuming to repair, could make potential or existing clients reluctant to select us for new engagements, resulting in a loss of business, and could adversely affect our recruitment and retention efforts. Damage to our reputation could also reduce the value and effectiveness of our "TaskUs" brand name and investor confidence in us and result in a decline in the price of our Class A common stock.

Pricing pressure may reduce our revenue or gross profits and adversely affect our financial results.

The prices for our services and solutions may decline for a variety of reasons, including competition in our business and pricing leverage from clients. In particular, we tend to face increased pricing pressure from clients as we expand the existing services and solutions we provide to them. Further, our reliance on any individual client for a significant portion of our revenue may give that client a certain a certain degree of pricing leverage against us when negotiating contracts and terms of service and solutions.

In addition, competition continues to increase in the markets in which we operate, and we expect competition to further increase in the future. If we are unable to maintain our pricing due to competitive pressures or other factors, our margins will be reduced and our gross profits, business, financial condition and results of operations would be adversely affected.

The success of our business depends on our senior management and key employees.

Our success depends on the continued service and performance of our senior management, particularly Bryce Maddock, our Co-Founder and Chief Executive Officer, and Jaspar Weir, our Co-Founder and President, and other key employees. In each of the industries in which we participate, there is competition for experienced senior management and personnel with industry-specific expertise. We may not be able to retain our key personnel or recruit skilled personnel with appropriate qualifications and experience. The loss of key members of our personnel, particularly to competitors, could have a material adverse effect on our business, financial condition, results of operations and prospects.

We currently do not maintain key man life insurance for any of the members of our senior management team or other key employees. We also do not have long-term employment contracts with all of our key employees. If one or more of our senior executives or key employees are unable or unwilling to continue in their present positions, it could disrupt our business operations, and we may not be able to replace them easily, on a timely basis or at all.

If any of our senior management team, key employees, sales executives or other key sales personnel joins a competitor or forms a competing company, we may lose clients, suppliers, know-how and staff members to them, and our revenue may be materially adversely affected. Additionally, there could be unauthorized disclosure or use of our technical knowledge, business practices or procedures by such personnel. Any non-competition, non-solicitation or non-disclosure agreements we have with our senior executives or key employees might not provide effective protection to us in light of legal uncertainties and jurisdictional variations associated with the enforceability of such agreements.

The COVID-19 pandemic, including the resulting global economic uncertainty and measures taken in response to the pandemic, has adversely impacted our business, financial condition and results of operations.

The COVID-19 pandemic has had a widespread and detrimental effect on the global economy and has adversely impacted our business and results of operations. Although we successfully mobilized and implemented a virtual operating model in 2020 in response to the pandemic, we are unable to accurately predict the full long-term impact that the COVID-19 pandemic, or any future outbreaks of contagious diseases or other adverse public health developments will have on our results of operations, financial condition, liquidity and cash flows. Our compliance with additional health and safety measures has impacted our day-to-day operations and disrupted our business and the business of our clients. Because the severity, magnitude and duration of the COVID-19 pandemic and its full economic consequences remain uncertain, rapidly changing and difficult to predict, the ultimate impact of the COVID-19 pandemic on our business, financial condition and results of operations remains unknown.



Risks Related to Macro-Economic, Geographical and Political Conditions

Our results of operations have been, and could in the future be, adversely affected by volatile, unfavorable or uncertain economic and political conditions, particularly in the markets in which our clients and operations are concentrated, and the effects of these conditions on our clients' businesses.

Global macroeconomic and geopolitical conditions affect us, our clients' businesses and the markets in which we and they operate. Volatile, unfavorable and uncertain economic and political conditions have in the past compromised and could in the future compromise business confidence in the markets in which our clients and operations are concentrated, resulting in clients reducing, deferring or eliminating spending with us, which negatively affects our business. Growth and demand in the markets we or our clients serve could slow, stagnate or contract, in each case, for an extended period of time. Because we operate globally and have significant businesses in many markets, an economic slowdown in any of those markets could adversely affect our results of operations.

Ongoing economic and political volatility and uncertainty and changing demand patterns affect our business in a number of other ways, including making it more difficult to accurately forecast client demand and effectively build our revenue and resource plans. Economic and political volatility and uncertainty is particularly challenging because it may take some time for the effects and changes in demand patterns resulting from these and other factors to manifest themselves in our business and results of operations. Changing demand patterns from economic and political volatility and uncertainty or otherwise, including as a result of increasing geopolitical tensions, inflation, economic downturns, changes in consumer behavior, changes in government regulations, global health emergencies and their impact on us and our clients, could have a significant negative impact on our business, financial condition and results of operations.

Natural events, health pandemics (including the COVID-19 pandemic) or epidemics, infrastructure breakdowns, wars, widespread civil unrest, terrorist attacks and other acts of violence involving any of the countries in which we or our clients have operations could adversely affect our operations and client confidence.

Natural events (such as floods, volcanic eruptions, tsunamis and earthquakes), health pandemics or epidemics, wars, civil unrest, terrorist attacks and other acts of violence or war could result in significant worker absenteeism, increased attrition rates, lower asset utilization rates, voluntary or mandatory closure of our sites, our inability to meet dynamic employee health and safety requirements, our inability to meet contractual service levels for our clients, our inability to procure essential supplies, travel restrictions on our employees, and other disruptions to our business. For instance, the COVID-19 pandemic resulted in the mandatory closure of some of our sites. In particular, a natural disaster, catastrophic event or public health pandemic or epidemic could cause us or our clients to suspend all or a portion of their operations for a significant period of time, result in a permanent loss of resources, or require the relocation of personnel and material to alternate sites that may not be available or adequate. Such events could adversely affect global economies, worldwide financial markets and our clients' levels of business activity and could potentially lead to economic recession, which could impact our clients' purchasing decisions and reduce demand for our services and solutions and, consequently, adversely affect our business, financial condition, results of operations and cash flows.

In addition, global climate change is expected to result in certain natural disasters occurring more frequently or with greater intensity, such as tsunamis, cyclones, typhoons, drought, wildfires, sea-level rise, heavy rains and flooding. Any such disaster or series of disasters in areas where we have a concentration of sites, such as the Philippines, India, or Texas, could significantly disrupt our operations and have a material adverse effect on our business, results of operations and financial condition. For example, a significant portion of our operations are located in or near Manila, Philippines, in sites that are in close proximity to each other. A natural disaster, fire, earthquake, volcanic activity, tsunami, power interruption, work stoppage, outbreaks of pandemics or contagious diseases (such as the COVID-19 pandemic) or other calamity in the Manila metropolitan area would significantly disrupt our ability to deliver our solutions and services and operate our business.

Our sites, key technology systems and data and voice communications may also be damaged or disrupted as a result of technical disruptions such as electricity or infrastructure breakdowns, including from additional stress relating to an increase in working from home and Wi-Fi usage and including damage to telecommunications cables, computer glitches, power failures and electronic viruses or human-caused events such as protests, riots, labor unrest, terrorist attacks and cyberattacks. Such events, or any natural or weather-related disaster, could lead to the disruption of information systems and telecommunication services for sustained periods. They also may make it difficult or impossible for employees to reach our sites. Any significant failure, damage or destruction of our equipment or systems, or any major disruptions to basic infrastructure such as power and telecommunications systems in the sites in which we operate, could impede our ability to provide solutions to our clients and thus adversely affect their businesses, have a negative impact on our reputation and may cause us to incur substantial additional expenses to repair or replace damaged equipment, internet server connections, information technology systems or sites. In addition, operations of our significant suppliers and distributors could be adversely affected if manufacturing, logistics or other operations in these locations are disrupted for any reason, such as those listed above, and, consequently, our operations could be adversely affected. Even if our operations are unaffected or recover quickly from any such events, if our clients cannot timely



resume their own operations due to a catastrophic event, they may reduce or cancel their orders, which may adversely affect our results of operations. We may also be liable to our clients for disruption in service resulting from such damage or destruction. Any of these events, their consequences or the costs related to mitigation or remediation could have a material adverse effect on our business, financial condition, results of operations and prospects.

While we maintain property and business interruption insurance, our insurance coverage may not be sufficient to guarantee costs of repairing the damage caused by such disruptive events and such events may not be covered under our policies. Prolonged disruption of our services and solutions, even if due to events beyond our control, could also entitle our clients to terminate their contracts with us or result in other brand and reputational damages, which would have a material adverse effect on our business, financial condition, results of operations and prospects.

Our operations in emerging markets subject us to greater economic, financial, and banking risks than we would face in more developed markets.

We have significant operations in certain emerging market economies, including the Philippines and India. Emerging markets are vulnerable to market and economic volatility to a greater extent than more developed markets, which presents risks to our business and operations. A significant portion of our revenues are generated by services for companies headquartered in the United States. However, many of our personnel and sites are located in lower cost locations, including emerging markets. This exposes us to foreign exchange risks relating to revenues, compensation, purchases, capital expenditures, receivables and other balance-sheet items. As we continue to leverage and expand our global delivery model into other emerging markets, a larger portion of our revenues and incurred expenses may be in currencies other than U.S. Dollars. Currency exchange volatility caused by economic instability or other factors could materially impact our results. See Part II, Item 7A "Quantitative and Qualitative Disclosures About Market Risk—Foreign Currency Risk."

The economies of certain emerging market countries where we operate have experienced periods of considerable instability and have been subject to abrupt downturns. We have cash in banks in countries where the banking sector generally does not meet the banking standards of more developed markets, bank deposits made by corporate entities are not insured, and the banking system remains subject to instability. A banking crisis, or the bankruptcy or insolvency of banks that receive or hold our funds, particularly in the United States, may result in the loss of our deposits or adversely affect our ability to complete banking transactions in that region. In addition, some countries where we operate may impose regulatory or practical restrictions on the movement of cash and the exchange of foreign currencies within their banking systems, which would limit our ability to use cash across our global operations and increase our exposure to currency fluctuations. Emerging market vulnerability, and especially its impact on currency exchange volatility and banking systems, could have a material adverse effect on our business, financial condition and results of operations.

Risks Related to Our Growth and Business Strategies

We may face difficulties as we expand our operations into countries in which we have no prior operating experience and in which we may be subject to increased business and economic risks that could impact our results of operations.

We have continued to expand our international operations in order to maintain an appropriate cost structure and meet our clients' needs, which has included opening sites in new jurisdictions and providing our services and solutions in additional languages. We expect our continued expansion efforts will include expanding into countries other than those in which we currently operate and where we have less familiarity with local procedures. It may involve expanding into less developed countries, which may have less political, social or economic stability and less developed infrastructure and legal systems. As we continue to expand our business into new countries, we may encounter economic, regulatory, personnel, technological and other difficulties that increase our expenses or delay our ability to start up our operations or become profitable in such countries. This may affect our relationships with our clients and could have an adverse effect on our business, financial condition, results of operations and prospects.

Any new markets or countries into which we attempt to provide our services and solutions may not be receptive. In addition, our ability to manage our business and conduct our operations internationally requires considerable management attention and resources and is subject to the particular challenges of supporting a rapidly growing business in an environment of multiple languages, cultures, customs, legal and regulatory systems, alternative dispute systems, and commercial markets. International expansion has required, and will continue to require, investment of significant funds and other resources. Operating internationally subjects us to new risks and may increase risks that we currently face, including risks associated with:

- compliance with applicable international laws and regulations, including laws and regulations with respect to privacy, data protection, consumer protection, and unsolicited email, and the risk of penalties to our users and individual members of management or employees if our practices are deemed to be out of compliance;
- recruiting and retaining talented and capable employees, and maintaining our company culture across our sites;

- providing our services and solutions and operating our business across a significant distance, in different languages and among different cultures, including the potential need to modify our services and solutions to ensure that they are culturally appropriate and relevant in different countries;
- management of an employee base in jurisdictions, such as Mexico, Greece and Ireland, that do not give us the same employment and retention flexibility as does the United States;
- operating in jurisdictions that do not protect intellectual property rights to the same extent as does the United States;
- compliance by us and our business partners with anti-corruption laws, import and export control laws, tariffs, trade barriers, economic sanctions, and
 other regulatory limitations on our ability to provide our platform in certain international markets;
- foreign exchange controls that might require significant lead time in setting up operations in certain geographic territories and might prevent us from repatriating cash earned outside the United States;
- political and economic instability;
- changes in diplomatic and trade relationships, including the imposition of new trade restrictions, trade protection measures, import or export requirements, trade embargoes and other trade barriers;
- double taxation of our international earnings and potentially adverse tax consequences due to changes in the income and other tax laws of the United States or the international jurisdictions in which we operate; and
- higher costs of doing business internationally, including increased accounting, travel, infrastructure, and legal compliance costs.

Compliance with laws and regulations applicable to our international operations substantially increases our cost of doing business in international jurisdictions. We may be unable to keep current with changes in laws and regulations. Although we have implemented policies and procedures designed to support compliance with these laws and regulations, there can be no assurance that we will always maintain compliance or that all of our employees, contractors, partners, and agents will comply. Any violations could result in enforcement actions, fines, civil and criminal penalties, damages, injunctions, or reputational harm. If we are unable to comply with these laws and regulations or manage the complexity of our global operations successfully, our business, financial condition and results of operations could be adversely affected.

We face substantial competition in our business.

The markets in which we compete are highly competitive, highly fragmented and continuously evolving. We face competition from a variety of companies, including some of our own clients, and we expect competition to remain intense in the future. Our services and solutions may easily be replicated by our competitors, and our services can be moved from one provider to another.

Some of our existing and future competitors have or will have greater financial, human and other resources, longer operating histories, larger geographic presence, greater technological expertise and more established relationships in the industries that we currently serve or may serve in the future. In addition, some of our competitors may enter into strategic or commercial relationships among themselves or with larger, more established companies in order to increase their ability to address client needs and reduce operating costs, or enter into similar arrangements with potential clients. Further, trends of consolidation in our industries and among competitors may result in new competitors with greater scale, a broader footprint, new, disruptive technologies or delivery models and price efficiencies attractive to our clients. Increased competition, our inability to compete successfully, pricing pressures or loss of market share could result in reduced operating profit margins and diminished financial performance, which would have a material adverse effect on our business, financial condition, results of operations and prospects.

We may acquire other companies in pursuit of growth, which may divert our management's attention, result in dilution to our shareholders and consume resources that are necessary to sustain our business.

As part of our business strategy, we regularly review potential strategic transactions, including potential acquisitions, dispositions, consolidations, joint ventures or similar transactions, some of which may be material. We expect to continue to evaluate potential strategic transactions on an ongoing basis.

Negotiating potential strategic transactions can be time consuming, difficult and expensive, and our ability to complete these transactions may be subject to conditions or approvals that are beyond our control. Consequently, these transactions, even if undertaken and announced, may not close.

An acquisition, investment or new business relationship may result in unforeseen operating difficulties and expenditures. In particular, we may encounter difficulties assimilating or integrating the businesses, technologies, services, products, personnel or operations of acquired companies, particularly if the key personnel of the acquired company choose not to work



for us, the acquired company's technology is not easily compatible with ours or we have difficulty retaining the clients of any acquired business due to changes in management or otherwise. Historically, we have primarily grown our operations organically, and we do not have significant experience managing the acquisition of a business, including with diligence or integration. Mergers or acquisitions may also disrupt our business, divert our resources and require significant management attention that would otherwise be available for the development of our business. Moreover, the anticipated benefits of any merger, acquisition, investment or similar partnership may not be realized or we may be exposed to unknown liabilities, including litigation against the companies we may acquire, for example from failure to identify all of the significant risks or liabilities associated with the target business.

Any of these risks could materially and adversely affect our business, financial condition, results of operations and prospects.

We have a relatively short history of operating at a large, global scale and may not be able to sustain our revenue growth rate or profitability in the future.

We have experienced rapid revenue growth in recent periods. Our revenue increased by 26.3% from \$760.7 million in the fiscal year ended December 31, 2021 to \$960.5 million in the fiscal year ended December 31, 2022 and 59.1% from \$478.0 million in the fiscal year ended December 31, 2020 to \$760.7 million in the fiscal year ended December 31, 2021. Our rapid growth has been fueled in part by the rapid growth of our major clients in high growth industries, such as social media, meal delivery and transport, e-commerce and FinTech. We may not be able to sustain revenue growth consistent with our recent history or at all. You should not consider our revenue growth in recent periods as indicative of our future performance. As we grow our business, we expect our revenue growth rates to slow in future periods. Our revenue growth rate may slow due to a number of factors, which may include slowing demand for our services, increasing competition, decreasing growth of our overall market, our inability to engage and retain a sufficient number of skilled employees or otherwise scale our business, prevailing wages in the markets in which we operate or our failure, for any reason, to capitalize on growth opportunities. In addition, any slowdown in the growth of our major clients, or the industries that we serve, may adversely impact the rate of our revenue growth.

In addition, the industry in which we operate is continuously evolving. Competition, fueled by rapidly changing consumer demands and constant technological developments, renders the industry in which we operate one in which success and performance metrics are difficult to predict and measure. Because services and technologies are rapidly evolving and each company within the industry can vary greatly in terms of the services it provides, its business model, and its results of operations, it can be difficult to predict how any company's services, including ours, will be received in the market. While enterprises have been willing to devote significant resources to incorporate new technologies and market practices into their business models, enterprises may not continue to spend any significant portion of their budgets on our services in the future. If our clients' demand for our services declines, as a result of economic conditions, market factors or shifts in the technology industry, our business would suffer and our financial condition and results of operations would be adversely affected.

Risks Related to Labor, Employees and Management

Increases in employee expenses as well as changes to labor laws could reduce our profit margin.

We may not be successful in our attempt to control costs associated with salaries and benefits. For the fiscal year ended December 31, 2022, payroll and related costs accounted for approximately \$672 million, or 70%, of our revenue. Employee benefits expenses in each of the countries in which we operate are a function of the country's economic growth, level of employment and overall competition for qualified employees in the country. In addition, wage inflation, whether driven by competition for talent or ordinary course pay increases, may increase our cost of providing services and reduce our profitability if we are not able to pass those costs on to our clients or charge premium prices. We may need to increase employee compensation more than in previous periods to remain competitive in attracting the quantity and quality of employees that our business requires, which may reduce our profit margins and have a material adverse effect on our business, financial condition, results of operations, cash flows and prospects. In addition, wage increases or other expenses related to the termination of our employees may reduce our profit margins and have a material adverse effect on our business, financial condition, results of operations, we may be subject to increased operating costs, including higher employee compensation expenses in these new jurisdictions relative to our current operating costs, which could have a negative effect on our profit margin.

Furthermore, many of the countries in which we operate have labor protection laws, which may include statutorily mandated minimum annual wage increases, legislation that imposes financial obligations on employers and laws governing the employment of workers. These labor laws in one or more of the key jurisdictions in which we operate, particularly in the United States, the Philippines or India, may be modified in the future in a way that is detrimental to our business. Recently, a number of state and local governments in the United States have increased the minimum wage for employees with other such laws proposed, and there have been various proposals discussed to increase the federal minimum wage in the United States. As

federal or state minimum wage rates increase, we may need to increase the wages paid to our hourly team members. Further, should we fail to increase our wages competitively in response to increasing wage rates, our attrition could increase and the quality of our workforce could decline, causing our client service to suffer. Additionally, the U.S. Department of Labor has issued regulations increasing the minimum threshold for overtime "exempt" employees, and additional increases may be proposed, which could result in a substantial increase in our payroll expense. If these labor laws become more stringent, it may become more difficult for us to discharge employees, or cost-effectively downsize our operations as our level of activity fluctuates, both of which would likely reduce our profit margins and have a material adverse effect on our business, financial condition, results of operations and prospects.

Additionally, as we expand to other markets, some of those markets may have employment laws that provide greater job security, bargaining or other rights to employees than the laws in the United States. Such employment rights require us to work collaboratively with the legal representatives of the employees to effect any changes to labor arrangements. A strike, work stoppage or slowdown by our employees or significant dispute with our employees, whether or not related to negotiations, could result in a significant disruption of our operations or higher ongoing labor costs and could have a material adverse effect on our business, financial condition, results of operations and prospects and harm our reputation.

In addition, our employees may in the future elect to form unions and seek to bargain collectively. If employees at any of our sites become unionized, we may be required to raise wage levels or grant other benefits that could result in an increase in our compensation expenses, in which case our profitability may be adversely affected.

Our clients often dictate where they wish for us to locate the sites that serve their customers, such as "near-shore" jurisdictions located in close proximity to the United States or specific locations elsewhere in the world. There is no assurance that we will be able to find and secure locations suitable for operations in jurisdictions which meet our cost-effectiveness and security standards. Our inability to expand our operations to such locations may impact our ability to secure new and additional business from clients, and could adversely affect our growth and results of operations.

We may fail to attract, hire, train and retain sufficient numbers of skilled employees in a timely fashion at our sites to support our operations, which could have a material adverse effect on our business, financial condition, results of operations and prospects.

Our business relies on large numbers of trained and skilled employees at our sites, and our success depends to a significant extent on our ability to attract, hire, train and retain skilled employees. The outsourcing and technology industries generally experience high employee turnover. In addition, we compete for skilled employees not only with other companies in our industry, but also with companies in other industries, such as social media, meal delivery and transport, ecommerce and FinTech, among others. Increased competition for these employees, particularly in tight labor markets, remains high and we expect such competition to continue, and could have an adverse effect on our business. Additionally, a significant increase in the turnover rate among trained employees could increase our costs, including personnel expenses and training costs and decrease our operating profit margins and could have an adverse effect on our ability to complete existing contracts in a timely manner, meet client objectives and expand our business.

In addition, our failure to attract, train and retain personnel with the experience and skills necessary to fulfill the needs of our existing and future clients or to assimilate new employees successfully into our operations could have a material adverse effect on our business, financial condition, results of operations and prospects by impacting our ability to maintain and renew existing client engagements, obtain new business, and increase our margins.

Further, we may incur additional expenses in rehiring and retraining employees and/or bridging the gap between internal assignments, creating inelasticity of our labor costs relative to short-term movements in client demand. Additionally, the hiring and training of our employees in response to increased demand takes time and results in additional short term expenses. These factors constrain our ability to adjust our labor costs for short-term movements in demand, which could have a material adverse effect on our business, financial condition and results of operations.

There may be adverse tax and employment law consequences if the independent contractor status of some of our personnel or the exempt status of our employees is successfully challenged.

In several countries, a small number of individuals provide services to us as independent contractors. In addition, over 100,000 individuals have accounts on TaskVerse, an open platform that connects a global community of freelancers to complete a variety of tasks in exchange for compensation. Freelancers who perform projects on the TaskVerse are not employees of TaskUs. The criteria to determine whether an individual is considered an independent contractor, an employee, or some other classification are typically fact sensitive and vary by jurisdiction, as can the interpretation of the applicable laws. If a government authority or court makes any adverse determination with respect to project classifications in general or one or more of our independent contractors specifically, we could incur significant costs, including for prior periods, in respect of tax withholding, social security taxes or payments, workers' compensation and unemployment contributions, and recordkeeping, or



we may be required to modify our business model, any of which could materially adversely affect our business, financial condition and results of operations and increase the difficulty in attracting and retaining personnel.

Risks Related to Our Clients and Client Contracts

If our clients decide to enter into or further expand insourcing activities in the future, or if current trends toward outsourcing services and/or outsourcing activities are reversed, it may materially adversely affect our business, results of operations, financial condition and prospects.

Our current agreements with our clients do not prevent our clients from insourcing services that are currently outsourced to us, and none of our clients have entered into any non-compete agreements with us. Our current clients may seek to insource services similar to those we provide. Any decision by our clients to enter into or further expand insourcing activities in the future could cause us to lose a significant volume of business and may materially adversely affect our business, financial condition, results of operations and prospects.

Moreover, the trend towards outsourcing business processes may not continue and could be reversed by factors beyond our control, including negative perceptions attached to outsourcing activities, government regulations against outsourcing activities, or technological developments or improvements in automation that cause insourcing to be a more attractive economic option. Political opposition to outsourcing services and/or activities may also arise in certain countries if there is a perception that such actions have a negative effect on domestic employment opportunities.

In addition, our business may be adversely affected by potential new laws and regulations prohibiting or limiting outsourcing of certain core business activities of our clients in key jurisdictions in which we conduct our business, such as in the United States. The introduction of such laws and regulations or the change in interpretation of existing laws and regulations could adversely affect our business, financial condition, results of operations and prospects.

The consolidation of our clients or potential clients may adversely affect our business, financial condition, results of operations and prospects.

Consolidation of the potential users of our solutions may decrease the number of clients who contract for our solutions. Any significant reduction in or elimination of the use of the solutions we provide as a result of consolidation would result in reduced revenue to us and could harm our business. Such consolidation may encourage clients to apply increasing pressure on us to lower the prices we charge for our solutions, which could have a material adverse effect on our business, financial condition, results of operations and prospects.

The terms of our client contracts or inaccurate forecasting may limit our profitability or enable our clients to reduce or terminate their use of our solutions.

Some of our client contracts do not have minimum volume requirements, and the profitability of each client contract or work order may fluctuate, sometimes significantly, throughout various stages of the program. Further, clients in some cases do not accurately forecast their demand for our services, which has resulted in and may in the future may result in over-hiring for certain campaigns without the ability to charge the client for these excess headcount costs, including severance and post-employment benefits. There can be no assurance that our clients will not terminate their contracts before their scheduled expiration dates, that the volume of services for these programs will not be reduced, that we will be able to avoid penalties or earn performance bonuses for our solutions, or that we will be able to terminate unprofitable contracts without incurring significant liabilities. For these reasons, there can be no assurance that our client contracts will be able to achieve or maintain any particular level of profitability through our client contracts. In addition, these risks make it more difficult to predict our financial results in future periods.

We may be subject to liability claims if we breach our contracts, and our insurance may be inadequate to cover our losses.

We are subject to numerous obligations in our contracts with our clients. Despite the procedures, systems and internal controls we have implemented to comply with our contracts, on occasion we have in the past failed and may in the future fail to achieve these commitments, whether through a weakness in these procedures, systems and internal controls, negligence or the willful act of an employee or contractor, or other factors beyond our control, such as weaknesses in our clients' systems and security. Our insurance policies, including our cyber and errors and omissions insurance, may be inadequate to compensate us for the potentially significant losses that may result from claims arising from breaches of our contracts (including breaches that result in the unauthorized access to systems or disclosure of data), disruptions in our services, failures or disruptions to our infrastructure, catastrophic events, the COVID-19 pandemic, disasters or otherwise. In addition, such insurance may not be available to us in the future on economically reasonable terms, or at all. Further, our insurance may not cover all claims made against us and defending a suit, regardless of its merit, could be costly and divert management's attention.

If our current insurance coverage is or becomes insufficient to protect against losses incurred, our business, financial condition and results of operations may be adversely affected.

We provide services and solutions that are integral to our clients' businesses. If we were to default in the provision of any contractually agreed-upon services or solutions, our clients could suffer significant damages and make claims against us for those damages. We currently carry cyber and errors and omissions liability coverage in an amount we consider appropriate for all services we provide. To the extent client damages are deemed recoverable against us in amounts substantially in excess of our insurance coverage, or if our claims for insurance coverage are denied by our insurance carriers for any reason, including reasons beyond our control, there could be a material adverse effect on our revenue, business, financial condition and results of operations.

Although we maintain professional liability insurance, product liability insurance, commercial general and property insurance, business interruption insurance, workers' compensation coverage, and umbrella insurance for certain of our operations, our insurance coverage does not insure against all risks in our operations or all claims we may receive. Damage claims from clients or third parties brought against us or claims that we initiate due to a data security breach, the disruption of our business, litigation, or natural disasters, may not be covered by our insurance, may exceed the limits of our insurance coverage, and may result in substantial costs and diversion of resources even if insured. Some types of insurance are not available on reasonable terms or at all in some countries in which we operate, and we cannot insure against damage to our reputation. The assertion of one or more large claims against us, whether or not successful and whether or not insured, could materially adversely affect our reputation, business, financial condition and results of operations.

Risks Related to Intellectual Property and Technology

Others could claim that we infringe, violate, or misappropriate their intellectual property rights, which may result in substantial costs, diversion of resources and management attention and harm to our reputation.

Our success largely depends on our ability to use and develop our technology, tools, code, methodologies and services without infringing, misappropriating or otherwise violating the intellectual property rights of third parties, including patents, copyrights, trade secrets and trademarks. We or our clients may be subject to claims that our services and solutions infringe, misappropriate, or violate the intellectual property rights of third parties, vendors, current and former employees, and independent contractors. In our contracts, we agree to indemnify our clients for expenses and liabilities resulting from third-party claims that our solutions infringe, misappropriate, or violate their intellectual property rights, in some cases excluding third party components. In some instances, the amount of these indemnity obligations may be greater than the revenues we receive from the client under the applicable contract. Further, our current and former employees and independent contractors could challenge our exclusive rights to the software and other technology they have developed in the course of their employment or engagement with us.

Any such claims, whether or not they have merit or are successful, may result in substantial costs, divert management attention and other resources, harm our reputation and prevent us from offering our solutions to clients. A successful claim against us could materially and adversely affect our business, resulting in our being required to enter into license agreements (if available on commercially reasonable terms or at all), substitute inferior or costlier technologies into our solutions, pay monetary damages or royalties and/or comply with an injunction against providing some or all of our solutions to clients.

We also license software from third parties. Other parties may claim that our use of such licensed software infringes their intellectual property rights. Although we seek to secure indemnification protection from our software vendors to protect us against such claims, not all of our vendors agree to provide us with sufficient indemnification protection, and even in the instances where we do secure such protection, it is possible that such vendors may not honor those obligations or that we may have a costly dispute with a vendor over such obligations.

If we fail to adequately protect our intellectual property rights and proprietary information in the United States and abroad, our competitive position could be impaired and we may lose valuable assets, experience reduced revenues and incur costly litigation to protect our rights.

We believe that our success is dependent, in part, upon protecting our intellectual property rights and proprietary information, including trade secrets. We rely on a combination of intellectual property rights, including trademarks, copyright, trade secrets, contractual restrictions and technical measures to establish and protect our intellectual property rights and proprietary information. However, the steps we take to protect our intellectual property rights and proprietary information. However, the steps we take to protect our intellectual property rights and proprietary information. However, the steps we take to protect our intellectual property rights and proprietary information may provide only limited protection and may not now or in the future provide us with a competitive advantage. Any of our intellectual property rights may be challenged by others and could be invalidated through administrative process or litigation. Furthermore, legal standards relating to the validity, enforceability and scope of protection of intellectual property rights are uncertain. Despite our precautions, it may be possible for unauthorized third parties to copy our technology and use information that we regard as proprietary to create products and services that compete with our solutions, which may cause us to lose market share or render us unable to operate our business profitably. In addition, some contractual provisions protecting against

unauthorized use, copying, transfer, and disclosure of our technology may be unenforceable under the laws of jurisdictions outside the United States and the laws of some countries do not protect intellectual property rights to the same extent as the laws of the United States, and as a result we may not be able to protect our technology and intellectual property in all jurisdictions in which we operate.

We engage in a number of measures designed to mitigate risks related to our intellectual property rights and proprietary information, including trade secrets, but there can be no guarantees that these measures will be effective in controlling access to or the distribution of our proprietary information. Further, these measures will not prevent potential competitors from independently developing technologies that may be substantially equivalent or superior to ours.

While our contracts with our clients provide that we retain the ownership rights to our pre-existing proprietary intellectual property, in some cases we may assign to clients intellectual property rights in and to some aspects of the work product developed specifically for these clients in connection with these projects. If we assign intellectual property rights to clients that may be more broadly useful in our business, that would limit or prevent our ability to use such intellectual property rights in our solutions.

We may be required to spend significant resources to monitor and protect our intellectual property rights. Litigation may be necessary in the future to enforce our intellectual property rights, including to protect our trade secrets. Our inability to protect our proprietary technology against unauthorized copying or use, as well as any costly litigation that we may enter into to protect and enforce our intellectual property rights, could make it more expensive for us to do business and adversely affect our operating results by delaying further sales or the implementation of our technologies, impairing the functionality of our solutions, delaying introductions of new features or applications or injuring our reputation.

Our solutions use open source software, and any failure to comply with the terms of one or more applicable open source licenses could adversely affect our business, subject us to litigation, and create potential liability.

Some of our solutions use software made available under open source licenses, and we expect to continue to incorporate open source software in our solutions in the future. Open source software is typically freely available, but is licensed under various requirements that bind the licensee. While the use of open source software may reduce development costs and speed up the development process, it may also present certain risks, that may be greater than those associated with the use of third-party commercial software. For example, open source software is generally provided without any warranties, support or other contractual protections regarding infringement or the quality of the code, including the existence of security vulnerabilities. In addition, some license requirements may include that we offer our solutions that incorporate the open source software for no cost, that we make publicly available the source code for any modifications or derivative works we create based upon, incorporating or using the open source software, or that we licenses such modifications or derivative works under the terms of the particular open source license. We cannot guarantee we comply with all obligations under these licenses. If the owner of the copyright in the relevant open source software were to allege that we had not complied with the conditions of one or more open source licenses, we could be required to incur significant expenses defending against such allegations, may be subject to the payment of damages, enjoined from further use of the software, required to comply with conditions of the license (which may include releasing the source code of our proprietary software to third parties without charge), or forced to devote additional resources to re-engineer all or a portion of our solutions to avoid using the open source software. Any of these events could create liability for us, damage our reputation, and have an adverse effect on our revenue, and operations.

Our business relies heavily on owned and third-party technology and computer systems, which subjects us to various uncertainties.

We rely heavily on sophisticated and specialized communications and computer technology coupled with third-party telecommunications and bandwidth providers to provide high-quality and reliable real-time solutions on behalf of our clients through our sites. We rely on client relationship management and other systems and technology in our contact center operations. Our operations, therefore, depend on the proper functioning of our and third parties' equipment and systems, including hardware and software. We also rely on the data services provided by local communication companies in the countries in which we operate as well as domestic and international service providers.

We may in the future experience system disruptions, outages, and other performance problems. These problems may be caused by a variety of factors, including infrastructure changes, earthquakes, terrorist attacks, war, floods, fires, power loss, telecommunication failures, vendor issues, software defects, human error, viruses, worms, security attacks (internal or external), fraud, spikes in customer usage, or denial of service attacks. In some instances, we may not be able to identify the cause or causes of these performance problems within an acceptable period of time. Because of the large amount of data that we collect and process in our systems, it is possible that these issues could result in data loss or corruption, or cause the data to be unavailable, incomplete or contain inaccuracies that our clients, their customers and other users regard as significant. Furthermore, the availability or performance of our solutions could also be adversely affected by our clients' and their customers' and other users' inability to access the internet. For example, our clients and their customers and other users access



our solutions through their internet service providers. If a service provider fails to provide sufficient capacity to support our applications or otherwise experiences service outages, such failure could interrupt our clients' and their customers' and other users' access to our applications, which could adversely affect their perception of our applications' reliability and our revenues.

We seek to maintain sufficient capacity in our operations infrastructure to meet the needs of all of our clients and users, as well as our own needs, and to ensure that our services and solutions are accessible, including backup and redundancy mechanisms. Despite our efforts, any disruptions in the delivery of our services due to the failure of our systems, hardware or software, whether provided and maintained by third parties or our in-house teams, or due to interruptions in our data services or those of third parties that adversely affect the quality or reliability (or perceived quality or reliability) of our solutions or render us unable to handle increased volumes of client interaction during periods of high demand, may result in reduction in revenue, loss of clients, or require unexpected investments in new systems or technology to ensure that we can continue to provide high-quality and reliable solutions to our clients. These types of interruptions or failures could also adversely impact our timekeeping, scheduling, and workforce management applications, such as scheduling, forecasting and reporting applications and home build systems for employee timekeeping, scheduling and employee leave requests. The occurrence of any such interruption or unplanned investment could materially adversely affect our business, financial positions, operating results and prospects.

In addition, in some areas of our business, we depend upon the quality and reliability of the services and products of our clients which we help sell to their end customers. If the services and solutions we provide to our clients through their services and products experience technical difficulties or quality issues, our clients may face difficulties selling their services and products to their end customers and we may have a harder time selling services and solutions to our clients, which could have an adverse impact on our business and operating results.

We further anticipate that it will be necessary to continue to invest in our technology and communications infrastructure to ensure reliability and maintain our competitiveness. This is likely to result in significant ongoing capital expenditures for maintenance as well as growth as we continue to grow our business. There can be no assurance that any of our information systems will be adequate to meet our future needs or that we will be able to incorporate new technology to enhance and develop our existing solutions. Moreover, investments in technology, including future investments in upgrades and enhancements to hardware or software, may not necessarily maintain our competitiveness. Our future success will also depend in part on our ability to anticipate and develop information technology solutions that keep pace with evolving industry standards and changing client demands.

Our business prospects will suffer if we are unable to continue to anticipate our clients' needs by adapting to market and technology trends, investing in technology as it develops, and adapting our services and solutions to changes in technology and client expectations.

Our success depends, in part, upon our ability to anticipate our clients' needs by adapting to market and technology trends. We may need to invest significant resources in research and development to maintain and improve our solutions and respond to our clients' changing needs. If we are unable to further refine and enhance our solutions or to anticipate innovation opportunities and keep pace with evolving technologies in a timely manner or on a cost effective basis, our solutions could become uncompetitive or obsolete and as a result our clients may terminate their relationship with us or choose to divert their business elsewhere, and our revenue may decline as a result. In addition, we may experience technical problems and additional costs as we introduce new solutions, deploy future iterations of our solutions and integrate new solutions with existing client systems and workflows. If any of these or related problems were to arise, our business, financial condition, results of operations and prospects could be adversely affected.

Our clients span industry verticals, including social media, e-commerce, gaming, streaming media, food delivery and ride sharing, Technology, FinTech and HealthTech. If we are unable to successfully adapt our solutions to these industry verticals, if we are not successful in attracting successful clients in these industry verticals, or if these industry verticals do not grow in line with our expectations, our potential growth opportunities could be compromised.

In the event we acquire or invest in new companies and those companies fail to obtain all intellectual property rights necessary to enable full use of intellectual property acquired, we may not realize the return on investment that we anticipate and may have exposure to claims for intellectual property misappropriation or infringement. Further, if we invest in new companies and key human resources needed to use the technology leave the company, we may not be able to realize the return on investment expected.

Risks Related to Legal, Regulatory and Tax Matters

We are subject to laws and regulations in the United States and other countries in which we operate, including export restrictions, economic sanctions, the FCPA, and similar anti-corruption laws. Compliance with these laws requires significant resources and non-compliance may result in civil or criminal penalties and other remedial measures.

We are subject to many laws and regulations that restrict our international operations, including laws that prohibit activities involving restricted countries, organizations, entities and persons that have been identified as unlawful actors or that are subject to U.S. sanctions. The U.S. Office of Foreign Assets Control ("OFAC"), and other international bodies have imposed sanctions that prohibit us from engaging in trade or financial transactions with certain countries, businesses, organizations and individuals. Furthermore, we are subject to U.S. export controls, specifically the Export Administration Regulations, and the export controls of other jurisdictions. We are also subject to the FCPA, and anti-bribery and anti-corruption laws in other countries, which prohibit companies and their intermediaries from bribing government officials for the purpose of obtaining or keeping business or otherwise obtaining favorable treatment. We operate in many parts of the world that have experienced government corruption to some degree, and, in certain circumstances, strict compliance with anti-bribery laws may conflict with local customs and practices, although adherence to local customs and practices is generally not a defense under U.S. and other anti-bribery laws.

Our compliance program contains controls and procedures designed to ensure our compliance with the FCPA, OFAC and other sanctions, export controls and laws and regulations. The continuing implementation and ongoing development and monitoring of our compliance program is time consuming and expensive, and could result in the discovery of compliance issues or violations by us or our employees, independent contractors, subcontractors or agents of which we were previously unaware. In addition, due to uncertainties and complexities in the regulatory environment, we cannot assure you that regulators will interpret laws and regulations the same way we do, or that we will always be in full compliance with applicable laws and regulations.

Any violations of these or other laws, regulations and procedures by our employees, independent contractors, subcontractors and agents, including third parties we associate with or companies we acquire, could expose us to administrative, civil or criminal penalties, fines or business restrictions, which could have a material adverse effect on our results of operations and financial condition and would adversely affect our reputation and the market for shares of our Class A common stock and may require certain of our investors to disclose their investment in us under certain state laws.

We and our affiliates from time to time are required to report specified dealings or transactions involving Iran or other sanctioned individuals or entities.

The Iran Threat Reduction and Syria Human Rights Act of 2012 ("ITRA") requires companies subject to SEC reporting obligations under Section 13 of the Exchange Act to disclose in their periodic reports specified dealings or transactions involving Iran or other individuals and entities targeted by certain OFAC sanctions. In some cases, ITRA requires companies to disclose these types of transactions even if they were permissible under U.S. law. Companies that currently may be or may have been at the time considered our affiliates have from time to time publicly filed and/or provided to us the disclosure reproduced on Exhibit 99.1 of this report, which disclosure is hereby incorporated by reference herein. We do not independently verify or participate in the preparation of these disclosures. We are required to separately file with the SEC a notice when such activities have been disclosed in this report, and the SEC is required to post such notice of disclosure on its website and send the report to the President and certain US Congressional committees. The President thereafter is required to initiate an investigation and, within 180 days of initiating such an investigation, determine whether sanctions should be imposed. Disclosure of such activity, even if such activity is not subject to sanctions under applicable law, and any sanctions actually imposed on us or our affiliates as a result of these activities, could harm our reputation and have a negative impact on our business, and any failure to disclose any such activities as required could additionally result in fines or penalties.

Litigation or legal proceedings could expose us to significant liabilities and have a negative impact on our reputation or business.

From time to time, we have been and may in the future be party to various claims and litigation proceedings, including class actions. We evaluate these claims and litigation proceedings to assess the likelihood of unfavorable outcomes and to estimate, if possible, the amount of potential losses. Based on these assessments and estimates, we establish reserves, as appropriate. These assessments and estimates are based on the information available to management at the time and involve a significant amount of management judgment. Although we are not currently party to any litigation that we consider material, actual outcomes or losses may differ materially from our assessments and estimates.

Even when these claims are not meritorious, the defense of these claims may divert our management's attention, and may result in significant expenses. The results of litigation and other legal proceedings are inherently uncertain, and adverse judgments or settlements in some of these legal disputes may result in adverse monetary damages, penalties or injunctive relief against us, which could have a material adverse effect on our financial position, cash flows or results of operations. Any claims

or litigation, even if fully indemnified or insured, could damage our reputation and make it more difficult to compete effectively or to obtain adequate insurance in the future.

Furthermore, while we maintain insurance for certain potential liabilities, such insurance does not cover all types and amounts of potential liabilities and is subject to various exclusions as well as caps on amounts recoverable. Even if we believe a claim is covered by insurance, insurers may dispute our entitlement to recovery for a variety of potential reasons, which may affect the timing and, if the insurers prevail, the amount of our recovery.

Our global operations expose us to numerous legal and regulatory requirements and failure to comply with such requirements, including unexpected changes to such requirements, could adversely affect our results of operations.

We service our clients' customers around the world. We are subject to numerous, and sometimes conflicting, legal regimes of the United States and foreign national, state and provincial authorities on matters as diverse as anti-corruption, content requirements, trade restrictions, tariffs, taxation, sanctions, immigration, internal and disclosure control obligations, securities regulation, anti-competition, data security, privacy, labor relations, wages and severance, and health care requirements. For example, our operations in the United States are, and our operations outside of the United States may also be, subject to U.S. laws on these diverse matters. U.S. laws may be different in significant respects from the laws of the Philippines and India, where we have significant operations, and other jurisdictions where we have operations or are seeking to expand. We also have expanded and may seek to expand operations in emerging market jurisdictions where legal systems are less developed or familiar to us. In addition, there can be no assurance that the laws or administrative practices relating to taxation (including the current position as to income and withholding taxes), foreign exchange, export controls, economic sanctions or otherwise in the jurisdictions where we have operations. Compliance with diverse legal requirements is costly, time consuming and requires significant resources. Violations of one or more of these regulations in the conduct of our business could result in significant fines, criminal sanctions against us or our repitations on our ability to process information, unfavorable publicity and other reputational damage, restrictions on our ability to process information and allegations by our clients that we have not performed our contractual obligations. Due to the varying degrees of development of the legal systems of the countries in which we operate, local laws might be insufficient to protect our rights.

Although we take precautions to prevent our services from being provided or deployed in violation of such laws, our services could be provided inadvertently in violation of such laws despite the precautions we take, including usage by our clients in violation of our terms of service. We also cannot assure you that our employees agents and other third parties will not take actions in violation of our policies and applicable law, for which we may be ultimately held responsible, including entering into contracts or agreements with third parties without our knowledge or consent that would result in such violation. If we fail to comply with these laws, we and our employees could be subject to civil or criminal penalties, including the possible loss of export privileges, monetary penalties, and, in extreme cases, imprisonment of responsible employees for knowing and willful violations of these laws. We may also be adversely affected through penalties, reputational harm, loss of access to certain markets, or otherwise.

In addition, various countries regulate the import and export of certain encryption and other technology, including import and export permitting and licensing requirements, and have enacted laws that could limit our ability to distribute our services and solutions or could limit our users' ability to access our services and solutions in those countries. Changes in our services and solutions, or future changes in export and import regulations may prevent our users with international operations from utilizing our services and solutions globally or, in some cases, prevent the export or import of our services and solutions to certain countries, governments, or persons altogether. Any change in export or import regulations, economic sanctions, or related legislation, or change in the countries, governments, persons, or technologies targeted by such regulations, could result in decreased use of our services and solutions by, or in our decreased ability to export or sell services and solutions to, existing or potential users with international operations. Any decreased use of our platform or limitation on our ability to export or sell our services and solutions would likely adversely affect our business, financial condition and results of operations.

We cannot predict whether any material suits, claims, or investigations may arise in the future. Regardless of the outcome of any future actions, claims, or investigations, we may incur substantial defense costs and such actions may cause a diversion of management time and attention. Also, it is possible that we may be required to pay substantial damages or settlement costs which could have a material adverse effect on our business, financial condition, results of operations and prospects.

From time to time, some of our employees spend significant amounts of time at our client's sites, often in foreign jurisdictions, which expose us to certain risks.

Some of our projects require a portion of the work to be undertaken at our clients' facilities, which are often located outside our employees' country of residence. The ability of our employees to work in locations around the world may depend on their ability to obtain the required visas and work permits, and this process can be lengthy and difficult. Immigration laws are subject to legislative change, as well as to variations in standards of application and enforcement due to political forces and economic conditions and international travel, which may be adversely affected by regional or global circumstances or travel restrictions also affects our employees' ability to work in foreign jurisdictions. In addition, we may become subject to taxation in jurisdictions where we would not otherwise be so subject as a result of the amount of time that our employees spend in any such jurisdiction in any given year. While we seek to monitor the number of days that our employees spend in each country to avoid subjecting ourselves to any such taxation, there can be no assurance that we will be successful in these efforts.

Our business operations and financial condition could be adversely affected by negative publicity about offshore outsourcing or anti-outsourcing legislation in the countries in which our clients operate.

Concerns that offshore outsourcing has resulted in a loss of jobs and sensitive technologies and information to foreign countries have led to negative publicity concerning outsourcing in some countries. Many organizations and public figures in the United States and Europe have publicly expressed concern about a perceived association between offshore outsourcing IT service providers and the loss of jobs in their home countries.

Current or prospective clients may elect to perform services that we offer, or may be discouraged from transferring these services to offshore providers such as ourselves, to avoid any negative perceptions that may be associated with using an offshore provider or for data privacy and security concerns. As a result, our ability to compete effectively with competitors that operate primarily out of facilities located in these countries could be harmed.

Governments and industry organizations may also adopt new laws, regulations or requirements, or make changes to existing laws or regulations, that could impact the demand for, or value of, our services. If we are unable to adapt the solutions we deliver to our clients to changing legal and regulatory standards or other requirements in a timely manner, or if our solutions fail to allow our clients to comply with applicable laws and regulations, our clients may lose confidence in our services and could switch to services offered by our competitors, or threaten or bring legal actions against us.

Increases in income tax rates, changes in income or other tax laws or disagreements with tax authorities could adversely affect our business, financial condition or results of operations.

We are subject to income taxes in the United States and in certain foreign jurisdictions in which we operate. Increases in income tax rates or other changes in income tax laws in any particular jurisdiction could reduce our after-tax income from such jurisdictions and could adversely affect our business, financial condition or results of operations. Our operations outside the United States generate a significant portion of our income and many of the other countries in which we have significant operations, have recently made or are actively considering changes to existing tax laws. For example, in August 2022, the Inflation Reduction Act (the "IRA") was signed into law. The IRA, among other things, includes a new 15% corporate minimum tax as well as a 1% excise tax on corporate stock repurchases completed after December 31, 2022, subject to certain exceptions.

Additional changes in the U.S. tax regime or in how U.S. multinational corporations are taxed on foreign earnings, including changes in how existing tax laws are interpreted or enforced, could adversely affect our business, financial condition or results of operations.

We cannot predict the outcome of any specific legislative proposals or amendments to existing treaties. Since we operate or have operations in a number of foreign jurisdictions, our plans for expansion or our results of operations in such jurisdictions could be adversely affected if adopted proposals resulted in an increase in our tax burden, costs of our tax compliance or otherwise adversely affected our results of operations and cash flows. There are no assurances that we will be able to implement effective tax planning strategies to optimize our tax position following changes in tax laws globally. Our effective tax rate and our results of operations may be impacted by any changes in tax laws.

In addition, we are subject to periodic examination of our income tax returns by the IRS and other tax authorities around the world. There can be no assurance that the outcomes from these examinations will not have an adverse effect on our provision for income taxes and cash tax liability.

If our favorable tax treatment is overturned, we may be subject to significant penalties.

Several of our sites, primarily located in the Philippines, benefit from tax incentives or concessional rates provided by local laws and regulations. Most of our sites located within special economic zones in the Philippines benefit from favorable tax treatment provided by registrations with the PEZA/BOI. These benefits vary from site to site and may include income tax



holidays, reduced income taxes, and reduced VAT. Under the PEZA or BOI registrations, favorable tax treatment for certain of our registered sites have expired, but may be renewed for subsequent periods provided we meet certain criteria for NFEE and CELR. The income tax holiday for one of our sites expired in July 2019 and was retro-actively extended through July 2021. This site has since been granted reduced income tax incentives of 5% of gross income until April 2031. The income tax holiday for a second site expired December 2020, and was retro-actively extended through December 2021. This site has since been granted reduced income tax incentives of 5% of gross income until April 2031. The income tax holiday for a third site expired in September 2020, and was retro-actively extended through September 2022. This site has since been granted reduced income tax incentives of 5% of gross income tax holiday for a fourth site ended in November 2022, and was extended until November 2023. We continue to engage with PEZA or BOI in order to meet the necessary criteria for favorable tax treatment and will file the extension applications before each respective due date.

The favorable tax treatment under PEZA or BOI registrations decreased total foreign taxes by \$6.1 million and \$6.7 million for the years ended December 31, 2022 and 2021, respectively. More generally, future changes in either tax incentives or concessional rates provided by local laws and regulations could require us to pay significant tax liabilities, and we may not have the available cash or borrowing capacity to make the payments, which could materially impair our ability to conduct our business.

Risks Related to Finance and Accounting

Our profitability will suffer if we are not able to maintain asset utilization levels, price appropriately and control our costs.

Our profitability is largely a function of the efficiency with which we utilize our assets, particularly our people and sites, and the pricing that we are able to obtain for our solutions. Our utilization rates are affected by a number of factors, including our ability to transition employees from completed projects to new assignments, hire and assimilate new employees, forecast demand for our services and solutions and thereby maintain an appropriate headcount in each of our locations and geographies, manage attrition, accommodate our clients' requests to shift the mix of delivery locations during the pendency of a contract, and manage resources for training, professional development and other typically non-billable activities. In addition, we rely in part on our clients' own forecasts when we forecast demand for our services and solutions, and we have in the past experienced, and may in the future experience, substantial variation from these forecasts in our clients' actual demand. If we are unable to manage our asset utilization levels, there could be a material adverse effect on our business, financial condition and results of operations.

The pricing of our services and solutions is usually included in statements of work entered into with our clients. We may not accurately price certain contracts to reflect the true cost of providing services. In certain cases, we have committed to pricing with limited to no sharing of risks regarding inflation and currency exchange rates. In addition, we are obligated under some of our contracts to deliver productivity benefits to our clients, such as reduction in handle time or response time.

Our profitability is also a function of our ability to control our costs and improve our efficiency. As we increase the number of our employees and grow our business, we may not be able to manage a significantly larger and more geographically diverse workforce and our profitability may suffer. Our cost management strategies also include improving the alignment between the demand for our services and our resource capacity, including our contact center utilization; the costs of service delivery; the cost of sales and general and administrative costs as a percentage of revenues; and the use of process automation for standard operating tasks. If we fail to accurately estimate future wage inflation rates, unhedged currency exchange rates or our costs, or if we fail to accurately estimate the productivity benefits we can achieve under a contract, it could have a material adverse effect on our business, financial condition and results of operations. If we are not effective in managing our operating and administrative costs in response to changes in demand and pricing for our services, or if we are unable to absorb or pass on to our clients the increases in our costs of operations, our results of operations could be materially adversely affected.

Our operating results may fluctuate from quarter to quarter due to various factors.

Our operating results may vary significantly from one quarter to the next and our business may be impacted by factors such as client loss, the timing of new contracts and of new service or solution offerings, termination of existing contracts, variations in the volume of business from clients resulting from changes in our clients' operations, the business decisions of our clients regarding the use of our solutions, start-up costs, delays or difficulties in expanding our operating sites and infrastructure, delays or difficulties in recruiting, changes to our revenue mix or to our pricing structure or that of our competitors, inaccurate estimates of resources and time required to complete ongoing projects, currency fluctuation and seasonal changes in the operations of our clients. The financial benefit of gaining a new client may not be recognized at the intended time due to delays in the implementation of our solutions or negatively impacted due to an increase in the start-up costs. These factors may cause differences in revenues and income among the various quarters of any financial year, which means that the individual quarters of a year may not be predictive of our financial results in any other period.



Portions of our business have long sales cycles and long implementation cycles, which require significant resources and working capital.

Due to the nature of our business, our sales cycles often require a significant investment of capital, resources and time to allow us to educate potential clients on the value of our services and solutions and assess the feasibility of integrating our systems and processes with theirs. As a result, our selling cycle, which may continue for multiple years, is subject to many risks and delays over which we have little or no control, including our clients' decisions to choose alternatives to our solutions and timing of budget cycles and approval processes.

In addition, implementing our services and solutions involves a significant commitment of resources over an extended period. Our clients may also experience delays in obtaining internal approvals or delays associated with technology or system implementations, thereby further delaying the implementation process.

If we fail to close sales with potential clients to whom we have devoted significant time and resources, or if our current and future clients are not willing or able to invest the time and resources necessary to implement our services and solutions, our business, financial condition, results of operations and prospects could suffer.

If we are unable to timely and effectively collect on billed and unbilled receivables from clients, our cash flows and results of operations may be adversely affected.

Our business depends on our ability to timely and effectively bill and collect payment from our clients. We typically bill and collect on relatively short cycles. We maintain provisions against receivables. Actual losses on client balances could differ from those that we currently anticipate and, as a result, we may need to adjust our provisions. In addition, our assessment of the creditworthiness of our clients may differ from the actual creditworthiness of those clients at the time of such assessment. Macroeconomic conditions have caused financial difficulties for some of our clients and could result in financial difficulties for other clients, including limited access to the credit markets, insolvency or bankruptcy. Such conditions have caused some clients and could cause other clients to delay payment, request modifications of their payment terms, or default on their payment obligations to us, all of which could increase our receivables balance.

Timely collection of fees for client services depends on our ability to complete our contractual commitments and subsequently effectively bill for and collect our contractual service fees. In addition, if we experience an increase in the time required to bill and collect for our services or if our clients are delayed in making payments or stop payments altogether, our cash flows could be adversely affected, which in turn could adversely affect our ability to make necessary investments and, therefore, could affect our results of operations.

We are exposed to adverse changes in our clients' payment policies. If our clients implement policies which extend the payment terms of our invoices, our working capital levels could be adversely affected and our financing costs may increase. If we are unable to fund our working capital requirements, access financing at competitive rates or make investments to meet the expanding business of our existing and potential new clients, our business, financial condition, results of operations and prospects could be adversely affected.

During weak economic periods, there is an increased risk that our clients will file for bankruptcy protection, which may harm our revenue, profitability, and results of operations. For example, in connection with the COVID-19 pandemic, certain of our former clients filed for bankruptcy protection under the U.S. Bankruptcy Code. Although we filed claims for payment of amounts we are owed in these cases, we may not ultimately recover amounts owed. We also face risk from international clients that file for bankruptcy protection in foreign jurisdictions, particularly given that the application of foreign bankruptcy laws may be more difficult to predict. In addition, we may determine that the cost of pursuing any creditor claim outweighs the recovery potential of such claim. As a result, increases in client bankruptcy during weak economic periods could adversely affect our business, financial condition, results of operations, and cash flows.

We are subject to risks associated with our incurrence of debt.

On September 7, 2022, the Company entered into a credit agreement with both new and existing lenders which amended and restated our 2019 Credit Agreement. The 2022 Credit Agreement includes a \$270.0 million term Ioan and a \$190.0 million credit facility (each as defined in "Management's Discussion and Analysis of Financial Condition and Results of Operations—Liquidity and Capital Resources—Indebtedness"). The 2022 Credit Facilities (as defined in "Management's Discussion and Analysis of Financial Condition and Results of Operations—Liquidity of Operations—Liquidity and Capital Resources—Indebtedness") mature on September 7, 2027.

Further, an increase to our level of indebtedness could:

require us to dedicate an increased portion of our cash flow from operations to payments on our indebtedness, which could reduce the availability of
cash flow to fund acquisitions, start-ups, working capital, capital expenditures and other general corporate purposes;



- limit our ability to borrow money or sell stock for working capital, capital expenditures, debt service requirements and other purposes;
- limit our flexibility in planning for, and reacting to, changes in our industry or business;
- make us more vulnerable to unfavorable economic or business conditions; and
- limit our ability to make acquisitions or take advantage of other business opportunities.

In the event we incur additional indebtedness, the risks described above could increase.

In addition, the interest rate on our 2022 Credit Facilities is variable. An increase in the variable rate used to determine the interest we are required to pay could have a material adverse effect on our business, financial condition, results of operations and prospects. See Part II, Item 7A, in this Annual Report, "Quantitative and Qualitative Disclosures About Market Risk—Interest Rate Risk."

Our ability to raise additional capital through traditional means may be limited or impractical, causing us to seek funds through other types of financing, including private or public equity or debt offerings, which may result in dilution and harm our business and our ability to compete.

We may require additional capital to fund our operations and future growth, which may not be available to us on acceptable terms and on a timely basis, if at all. We may seek funds through borrowings or other financing, including private or public equity or debt offerings.

If we raise additional funds through further issuances of equity or convertible debt securities, our existing stockholders could suffer significant dilution, and any new equity securities we issue could have rights, preferences, and privileges superior to those of holders of our Class A common stock. If we are unable to obtain adequate financing or financing on terms satisfactory to us, when we require it, our ability to continue to pursue our business objectives and to respond to business opportunities, challenges, or unforeseen circumstances could be significantly limited, and our business, financial condition and results of operations could be materially adversely affected. In addition, as a condition to providing additional funds to us, future investors may demand, and may be granted, rights superior to those of existing stockholders.

Debt financing, if available, is likely to involve restrictive covenants limiting our flexibility in conducting future business activities, and, in the event of insolvency, debt holders would be repaid before holders of our equity securities receive any distribution of our corporate assets. We also could be required to seek funds through arrangements with partners or others that may require us to relinquish rights or jointly own some aspects of our technologies or products that we would otherwise pursue on our own.

We track certain operational metrics with internal systems and tools and do not independently verify such metrics. Certain of our operational metrics are subject to inherent challenges in measurement, and real or perceived inaccuracies in such metrics may harm our reputation and negatively affect our business.

We track certain operational metrics, including key metrics such as net revenue retention rate, cNPS, eNPS, win rate and seat turn, with internal systems and tools that are not independently verified by any third party and which may differ from estimates or similar metrics published by third parties due to differences in sources, methodologies, or the assumptions on which we rely. Our internal systems and tools have a number of limitations, and our methodologies for tracking these metrics may change over time, which could result in unexpected changes to our metrics, including the metrics we publicly disclose. If the internal systems and tools we use to track these metrics undercount or overcount performance or contain algorithmic or other technical errors, or if survey respondents are uncertain as to the confidentiality of their responses, the data we report may not be accurate. While these numbers are based on what we believe to be reasonable estimates of our metrics for the applicable period of measurement, there are inherent challenges and uncertainties in measuring these metrics. In addition, some of these metrics, such as win rate, are expected to fluctuate significantly from period to period based on timing of one or more client purchase decisions or other factors, which makes it difficult for us to accurately predict such metrics for any future period. Furthermore, we calculate our win rate on the basis of the total estimated annual revenue value for "won" and "lost" opportunities, which requires us to make judgments about the expected future revenue value of our client contracts at the time of such contracts, as well as the expected future revenue value of opportunities closed as "lost." These estimates for our "won" opportunities are not updated based on events that occur subsequent to entering into such contracts and do not account for the possibility that our clients may terminate such contracts for convenience with advance notice or reduce their use of our solutions. Limitations or errors with respect to how we measure data or with respect to the data that we measure may affect our understanding of certain details of our business, which could affect our long-term strategies. If our operating metrics are not accurate representations of our business, or if investors do not perceive our operating metrics to be accurate, or if we discover material inaccuracies with respect to these figures, our reputation may be significantly harmed, and our operating and financial results could be adversely affected. Our operating metrics are not necessarily indicative of the historical performance of our business or the results that may be expected for any future period.



Our sites operate on leasehold property, and our inability to renew our leases on commercially acceptable terms or at all may adversely affect our results of operations.

Our sites operate on leasehold property. Our leases are subject to renewal and we may be unable to renew such leases on commercially acceptable terms or at all. Our inability to renew our leases, or a renewal of our leases with a rental rate higher than the prevailing rate under the applicable lease prior to expiration, may cause an increase in operating costs and, in the in the event of non-renewal of our leases, may cause delays in relocation that could lead to a disruption in our operations.

Risks Related to Ownership of our Class A Common Stock

Our Sponsor and our Co-Founders control us and their interests may conflict with ours or yours in the future.

Our Sponsor and our Co-Founders beneficially owned approximately 96.3% of the combined voting power of our Class A common stock and Class B common stock as of December 31, 2022. Moreover, we nominated to our board of directors individuals designated by our Sponsor and our Co-Founders in accordance with the stockholders agreement we entered into in connection with our IPO. Our Sponsor and our Co-Founders retained the right to designate directors subject to the maintenance of certain ownership requirements in the Company. Even when our Sponsor and our Co-Founders cease to own shares of our stock representing a majority of the total voting power, for so long as our Sponsor and our Co-Founders continue to own a significant percentage of our stock, they will still be able to significantly influence or effectively control the composition of our board of directors and the approval of actions requiring stockholder approval through their voting power. Accordingly, for such period of time, our Sponsor and our Co-Founders will have significant influence with respect to our management, business plans and policies, including the appointment and removal of our officers. In particular, for so long as our Sponsor continues to own a significant percentage of our stock, our Sponsor will be able to cause or prevent a change of control of our company or a change in the composition of our board of directors and could preclude any unsolicited acquisition of our company. The concentration of ownership could deprive you of an opportunity to receive a premium for your shares of Class A common stock as part of a sale of our company and ultimately might affect the market price of our Class A common stock.

The dual class structure of our common stock has the effect of concentrating voting control with those stockholders who held our common stock prior to the completion of our IPO, and it may depress the trading price of our Class A common stock.

Our Class A common stock has one vote per share and our Class B common stock has ten votes per share. Our Sponsor and our Co-Founders held in the aggregate 96.3% of the combined voting power of our Class A common stock and our Class B common stock as of December 31, 2022. Because of the ten-to-one voting ratio between our Class B and Class A common stock, the holders of our Class B common stock collectively will continue to control a majority of the combined voting power of our common stock and therefore be able to control all matters submitted to our stockholders for approval so long as the shares of Class B common stock represent at least 9.1% of all outstanding shares of our Class A and Class B common stock. Each share of our Class B common stock may be convertible into one share of our Class A common stock at any time and will convert automatically upon certain transfers and upon the earlier of (i) June 10, 2028 and (ii) (x) with respect to our Sponsor, the first date on which the aggregate number of out class B common stock held by our Sponsor ceases to represent at least 5.0% of the aggregate number of our outstanding shares of common stock and (y) with respect to each Co-Founder, the first date on which the aggregate number of shares of our Class B common stock held by such Co-Founder ceases to represent at least 5.0% of the aggregate number of our outstanding shares of common stock and (y) with respect to each Co-Founder, the first date on which the aggregate number of shares of our Class B common stock held by such Co-Founder ceases to represent at least 5.0% of the aggregate number of our organizational documents and any merger, consolidation, sale of all or substantially all of our assets, or other major corporate transaction requiring stockholder approval. In addition, this may prevent or discourage unsolicited acquisition proposals or offers for our common stock that you may feel are in your best interest as one of our stockholders.

Future transfers or sales by holders of Class B common stock will generally result in those shares converting to Class A common stock, except for certain transfers described in our amended and restated certificate of incorporation, including transfers effected for estate planning purposes where sole dispositive power and exclusive voting control with respect to the shares of Class B common stock is retained by the transferring holder. The conversion of Class B common stock to Class A common stock will have the effect, over time, of increasing the relative voting power of those individual holders of Class B common stock who retain their shares in the long term.

In addition, we cannot predict whether our dual class structure will result in a lower or more volatile market price of our Class A common stock, in adverse publicity or other adverse consequences. Certain index providers have announced restrictions on including companies with multiple class share structures in certain of their indices. For example, S&P Dow Jones has stated that companies with multiple share classes will not be eligible for inclusion in the S&P Composite 1500 (composed of the S&P 500, S&P MidCap 400 and S&P SmallCap 600), although existing index constituents in July 2017 were grandfathered. Under the announced policies, our dual class capital structure would make us ineligible for inclusion in any of these indices. Given the sustained flow of investment funds into passive strategies that seek to track certain indices, exclusion

from stock indices would likely preclude investment by many of these funds and could make our Class A common stock less attractive to other investors. As a result, the market price of our Class A common stock could be materially adversely affected.

Our amended and restated certificate of incorporation does not limit the ability of our Sponsor to compete with us, and our Sponsor may have investments in businesses whose interests conflict with ours.

Our Sponsor and its affiliates engage in a broad spectrum of activities, including investments in the businesses that may compete with us. In the ordinary course of their business activities, our Sponsor and its affiliates may engage in activities where their interests conflict with our interests or those of our stockholders. Our amended and restated certificate of incorporation provides that none of our Sponsor, any of its affiliates or any director who is not employed by us (including any non-employee director who serves as one of our officers in both his or her director and officer capacities) or his or her affiliates has any duty to refrain from engaging, directly or indirectly, in the same business activities or similar business activities or lines of business in which we operate. Our Sponsor also may pursue acquisition opportunities that may be complementary to our business, and, as a result, those acquisition opportunities may not be available to us. In addition, our Sponsor may have an interest in our pursuing acquisitions, divestitures and other transactions that, in its judgment, could enhance its investment, even though such transactions might involve risks to us and our stockholders.

We are a "controlled company" within the meaning of the rules of Nasdaq and, as a result, qualify for, and intend to rely on, exemptions from certain corporate governance requirements. You will not have the same protections afforded to stockholders of companies that are subject to such requirements.

Our Sponsor and our Co-Founders are parties to a stockholders agreement and beneficially own approximately 96.3% of the combined voting power of all classes of our stock entitled to vote generally in the election of directors. As a result, we are a "controlled company" within the meaning of the corporate governance standards of Nasdaq. Under these rules, a company of which more than 50% of the voting power in the election of directors is held by an individual, group or another company is a "controlled company" and may elect not to comply with certain corporate governance requirements. For example, controlled companies, within one year of the date of the listing of their Class A common stock:

- are not required to have a board of directors that is composed of a majority of "independent directors," as defined under the Nasdaq rules;
- are not required to have a compensation committee that is composed entirely of independent directors; and
- are not required to have director nominations be made, or recommended to the full board of directors, by our independent directors or by a nominations committee that is composed entirely of independent directors.

Accordingly, you may not have the same protections afforded to stockholders of companies that are subject to all of the corporate governance requirements of Nasdaq.

We are an "emerging growth company," and we cannot be certain if the reduced reporting requirements applicable to emerging growth companies will make our Class A common stock less attractive to investors.

We are an "emerging growth company" as defined in the Jumpstart Our Business Startups Act of 2012 (the "JOBS Act"). We will remain an "emerging growth company" until the earliest to occur of:

- the last day of the fiscal year during which our total annual revenue equals or exceeds \$1.235 billion (subject to adjustment for inflation);
- the last day of the fiscal year following the fifth anniversary of our IPO;
- the date on which we have, during the previous three-year period, issued more than \$1 billion in non-convertible debt; or
- the date on which we are deemed to be a "large accelerated filer" under the Exchange Act.

We may take advantage of exemptions from various reporting requirements that are applicable to other public companies that are not emerging growth companies, including but not limited to, reduced disclosure obligations regarding executive compensation in our periodic reports and proxy statements and exemptions from the requirements of holding a nonbinding advisory vote on executive compensation and stockholder approval of any golden parachute payments not previously approved. Investors may find our Class A common stock less attractive because we may rely on these exemptions. If some investors find our Class A common stock less attractive trading market for our Class A common stock and our per share trading price may be materially adversely affected and more volatile.

Our independent registered public accounting firm is not required to formally attest to the effectiveness of our internal control over financial reporting until after we are no longer an emerging growth company. At such time, our independent registered public accounting firm may issue a report that is adverse in the event it is not satisfied with the level at which our internal control over financial reporting is documented, designed, or operating. Any failure to maintain effective internal control over financial reporting could adversely affect the results of annual independent registered public accounting firm attestation



reports regarding the effectiveness of our internal control over financial reporting that we will eventually be required to include in our periodic reports that are filed with the SEC. Ineffective disclosure controls and procedures and internal control over financial reporting could also cause investors to lose confidence in our reported financial and other information, which would likely have a negative effect on the trading price of our Class A common stock. In addition, if we are unable to continue to meet these requirements, we may not be able to remain listed on Nasdaq.

If securities or industry analysts do not publish research or reports about our business, or if they downgrade their recommendations regarding our Class A common stock, our stock price and trading volume could decline.

The trading market for our Class A common stock will be influenced by the research and reports that industry or securities analysts publish about us or our business. If any of the analysts who cover us downgrade our Class A common stock or publish inaccurate or unfavorable research about our business, our Class A common stock price may decline. If analysts cease coverage of us or fail to regularly publish reports on us, we could lose visibility in the financial markets, which in turn could cause our Class A common stock price or trading volume to decline and our Class A common stock to be less liquid.

If our operating and financial performance in any given period does not meet any guidance that we provide to the public, the market price of our Class A common stock may decline.

We may, but are not obligated to, provide public guidance on our expected operating and financial results for future periods. Any such guidance will be comprised of forward-looking statements subject to the risks and uncertainties described in this report and in our other public filings and public statements. Our actual results may not always be in line with or exceed any guidance we have provided, especially in times of economic uncertainty. If, in the future, our operating or financial results for a particular period do not meet any guidance we provide or the expectations of investment analysts, or if we reduce our guidance for future periods, the market price of our Class A common stock may decline. Even if we do issue public guidance, there can be no assurance that we will continue to do so in the future.

The market price of shares of our Class A common stock has been, and may continue to be, volatile and may decline regardless of our operating performance, which could cause the value of your investment to decline.

The market price of our Class A common stock has fluctuated significantly in response to numerous factors and may continue to be subject to wide fluctuations. Securities markets worldwide experience significant price and volume fluctuations. This market volatility, as well as general economic, market or political conditions, could reduce the market price of shares of our Class A common stock regardless of our operating performance. In addition, our operating results may fail to match our past performance and could be below the expectations of public market analysts and investors due to a number of potential factors, including variations in our quarterly operating results, any decision by significant clients to terminate or reduce our services (including failure to renew their contracts with us), additions or departures of key management personnel, failure to meet analysts' earnings estimates, publication of research reports about our industry, the performance of direct and indirect competitors, litigation and government investigations, changes or proposed changes in laws or regulations or differing interpretations or enforcement thereof affecting our business, adverse market reaction to any indebtedness we may incur or securities we may issue in the future, changes in market valuations of similar companies, announcements by our competitors of significant contracts, acquisitions, dispositions, strategic og shares of our Class A common stock has in the past, and could in the future, be subject to additional volatility or decrease significantly, as a result of speculation in the press or the investment community about our industry or our company, including, as a result of short sellers who publish, or arrange for the publication of, opinions or characterizations of our business prospects or similar matters calculated to create negative market momentum in order to profit from a decline in the market price of our Class A common stock.

Stock markets and the price of our Class A shares have, and may in the future, experience extreme price and volume fluctuations. In the past, following periods of volatility in the overall market and the market price of a company's securities, including as a result of reports published by short sellers, securities class action litigation has often been instituted against these companies. Such litigation, that has or may in the future be instituted against us, as well as responding to reports published by short sellers or other speculation in the press or the investment community, could result in substantial costs and a diversion of our management's attention and resources.

Because we have no current plans to pay cash dividends on our common stock, you may not receive any return on your investment unless you sell your Class A common stock for a price greater than that which you paid for it.

We have no current plans to pay cash dividends. The declaration, amount and payment of any future dividends on shares of common stock will be at the sole discretion of our board of directors. Our board of directors may take into account general and economic conditions, our financial condition and results of operations, our available cash and current and anticipated cash needs, capital requirements, contractual, legal, tax and regulatory restrictions and implications on the payment of dividends by us to our stockholders or by our subsidiaries to us and such other factors as our board of directors may deem relevant. In



addition, our ability to pay dividends is limited by our existing indebtedness and may be limited by covenants of other indebtedness we or our subsidiaries incur in the future. As a result, you may not receive any return on an investment in our Class A common stock unless you sell your shares of our Class A common stock for a price greater than that which you paid for them.

You may be diluted by the future issuance of additional Class A common stock or Class B common stock in connection with our incentive plans, acquisitions or otherwise.

As of December 31, 2022 we had approximately 2,470,742,000 shares of Class A common stock and approximately 179,967,000 shares of Class B common stock authorized but unissued. Our amended and restated certificate of incorporation authorizes us to issue these shares of Class A and Class B common stock and options, rights, warrants and appreciation rights relating to Class A and Class B common stock for the consideration and on the terms and conditions established by our board of directors in its sole discretion, whether in connection with acquisitions or otherwise. As of December 31, 2022, we had 7,723,711 shares of Class A common stock issuable in respect of outstanding stock options granted under the 2019 Stock Incentive Plan and the 2021 Omnibus Incentive Plan with a weighted average exercise price of \$12.98 per share. We also had 7,268,641 shares of Class A common stock issuable in respect of outstanding restricted stock units, including awards with market conditions, granted under the 2021 Omnibus Incentive Plan. Additionally, we have 9,132,323 shares of Class A common stock available for grant under our Omnibus Incentive Plan. Further, we have reserved 5,000,000 shares of Class A common stock under our Employee Stock Purchase Plan, approved by the stockholders on June 14, 2022. Any Class A or Class B common stock that we issue, including under our Omnibus Incentive Plan or other equity incentive plans that we may adopt in the future, would dilute the percentage ownership held by the investors who purchase Class A common stock.

We may issue preferred stock whose terms could materially adversely affect the voting power or value of our Class A common stock.

Our amended and restated certificate of incorporation authorizes us to issue, without the approval of our stockholders, one or more classes or series of preferred stock having such designations, preferences, limitations and relative rights, including preferences over our Class A common stock respecting dividends and distributions, as our board of directors may determine. The terms of one or more classes or series of preferred stock could adversely impact the voting power or value of our Class A common stock. For example, we might grant holders of preferred stock the right to elect some number of our directors in all events or on the happening of specified events or the right to veto specified transactions. Similarly, the repurchase or redemption rights or liquidation preferences we might assign to holders of preferred stock could affect the residual value of the Class A common stock.

If we or our pre-IPO owners sell additional shares of our Class A common stock or Class B common stock or are perceived by the public markets as intending to sell them, the market price of our Class A common stock could decline.

The sale of substantial amounts of shares of our Class A common stock or Class B common stock in the public or private markets, or the perception that such sales could occur, could harm the prevailing market price of shares of our Class A common stock. These sales, or the possibility that these sales may occur, also might make it more difficult for you to sell your Class A common stock in the future at a time and at a price that you deem appropriate, if at all.

In addition, we have filed a registration statement on Form S-8 under the Securities Act to register shares of our Class A common stock or securities convertible into or exchangeable for shares of our Class A common stock issued pursuant to our 2019 Stock Incentive Plan and our Omnibus Incentive Plan. Shares registered under such registration statement will be available for sale in the open market. Our initial registration statement on Form S-8 covered 26,372,781 shares of our Class A common stock.

We have, and in the future, may also issue our securities in connection with investments or acquisitions. The amount of shares of our Class A common stock issued in connection with an investment or acquisition could constitute a material portion of our then outstanding shares of Class A common stock. As restrictions on resale end, the market price of our shares of Class A common stock could drop significantly if the holders of these restricted shares sell them or are perceived by the market as intending to sell them. These factors could also make it more difficult for us to raise additional funds through future offerings of our shares of Class A common stock as consideration for acquisitions of other businesses, investments or other corporate purposes.

Anti-takeover provisions in our organizational documents and Delaware law might discourage or delay acquisition attempts for us that you might consider favorable.

Our amended and restated certificate of incorporation and amended and restated bylaws contain provisions that may make the merger or acquisition of our company more difficult without the approval of our board of directors. Among other things, these provisions:

- provide that our board of directors will be divided into three classes, as nearly equal in size as possible, with directors in each class serving three-year terms and with terms of the directors of only one class expiring in any given year;
- provide for the removal of directors only for cause and only upon the affirmative vote of the holders of at least 66 2/3% in voting power of the
 outstanding shares of our capital stock entitled to vote, if the parties to our stockholders agreement and their affiliates cease to beneficially own less
 than 30% of the total voting power of all then outstanding shares of our capital stock entitled to vote generally in the election of directors and provide
 that specified directors designated pursuant to the stockholders agreement may not be removed without cause without the consent of the specified
 designating party;
- our dual class common stock structure, which provides our holders of Class B common stock with the ability to significantly influence the outcome
 of matters requiring stockholder approval, even if they own significantly less than a majority of the shares of our outstanding Class A common stock
 and Class B common stock;
- provide that, subject to the rights of the holders of any preferred stock and the rights granted pursuant to the stockholders agreement, vacancies and newly created directorships may be filled only by the remaining directors, if the parties to our stockholders agreement and their affiliates cease to beneficially own less than 30% of the total voting power of all then outstanding shares of our capital stock entitled to vote generally in the election of directors;
- would allow us to authorize the issuance of shares of one or more series of preferred stock, including in connection with a stockholder rights plan, financing transactions or otherwise, the terms of which series may be established and the shares of which may be issued without stockholder approval, and which may include super voting, special approval, dividend, or other rights or preferences superior to the rights of the holders of common stock;
- prohibit stockholder action by written consent from and after the date on which the parties to our stockholders agreement and their affiliates cease to beneficially own at least 30% of the total voting power of all then outstanding shares of our capital stock entitled to vote generally in the election of directors and require the consent of our Sponsor in any action by written consent;
- provide for certain limitations on convening special stockholder meetings;
- provide that the board of directors is expressly authorized to make, alter, or repeal our bylaws and that our stockholders may only amend our bylaws with the approval of 66 2/3% or more of all of the outstanding shares of our capital stock entitled to vote, if the parties to our stockholders agreement and their affiliates beneficially own less than 30% of the total voting power of all then outstanding shares of our capital stock entitled to vote generally in the election of directors; and
- provide that certain provisions of our amended and restated certificate of incorporation may be amended only by the affirmative vote of the holders of at least 66 2/3% in voting power of the outstanding shares of our capital stock entitled to vote thereon, if the parties to our stockholders agreement and their affiliates cease to beneficially own less than 30% of the total voting power of all then outstanding shares of our capital stock entitled to vote generally in the election of directors;
- establish advance notice requirements for nominations for elections to our board or for proposing matters that can be acted upon by stockholders at stockholder meetings; and
- provide that, subject to the rights of holders of any preferred stock and the terms of our stockholders agreement, the total number of directors shall be determined exclusively by resolution adopted by the board.

We have opted out of Section 203 of the General Corporation Law of the State of Delaware (the "DGCL"); however, our amended and restated certificate of incorporation contains similar provisions providing that we may not engage in certain "business combinations" with any "interested stockholder" for a three-year period following the time that the stockholder became an interested stockholder, unless the transaction fits within an enumerated exception, such as board approval of the business combination or the transaction that resulted in such stockholder becoming an interested stockholder. Our amended and restated certificate of incorporation provides that our Sponsor and its affiliates, and any of their respective direct or indirect transferees, and any group as to which such persons are a party, do not constitute "interested stockholders" for purposes of this provision. These anti-takeover provisions and other provisions under our amended and restated certificate of incorporation,



amended and restated by laws or Delaware law could discourage, delay or prevent a transaction involving a change in control of our company, including actions that our stockholders may deem advantageous, or negatively affect the trading price of our Class A common stock. These provisions could also discourage proxy contests and make it more difficult for you and other stockholders to elect directors of your choosing and to cause us to take other corporate actions you desire.

Our amended and restated certificate of incorporation designates the Court of Chancery of the State of Delaware and the federal district courts of the United States of America as the sole and exclusive forums for certain types of actions and proceedings that may be initiated by our stockholders, which could limit our stockholders' ability to obtain a favorable judicial forum for disputes with the Company or the Company's directors, officers or other employees.

Our amended and restated certificate of incorporation provides that, unless we consent to the selection of an alternative forum, the Court of Chancery of the State of Delaware shall, to the fullest extent permitted by law, be the sole and exclusive forum for any (1) derivative action or proceeding brought on behalf of our Company, (2) action asserting a claim of breach of a fiduciary duty owed by any current or former director, officer, employee or stockholder of our Company to the Company or the Company's stockholders, (3) action asserting a claim against the Company or any current or former director or officer of the Company arising pursuant to any provision of the DGCL or our amended and restated certificate of incorporation or our amended and restated bylaws, or (4) action asserting a claim against us or any current or former director or officer of the Company governed by the internal affairs doctrine. Our amended and restated certificate of incorporation further provides that, unless we consent in writing to the selection of an alternative forum, to the fullest extent permitted by law, the federal district courts of the United States of America will be the exclusive forum for the resolution of any complaint asserting a cause of action arising under the federal securities laws of the United States of America. Our amended and restated certificate of incorporation provides that, to the fullest extent permitted by law, any person or entity purchasing or otherwise acquiring any interest in any shares of our capital stock shall be deemed to have notice of and to have provided consent to the forum provisions in our amended and restated certificate of incorporation. These choice-of-forum provisions may limit a stockholder's ability to bring a claim in a judicial forum that it finds favorable or convenient for disputes with the Company or the Company's directors, officers, other employees or stockholders, which may discourage such lawsuits. However, we note that there is uncertainty as to whether a court would enforce our forum selection provisions and that investors cannot waive compliance with the federal securities laws and the rules and regulations thereunder. If a court were to find these provisions of our amended and restated certificate of incorporation inapplicable or unenforceable with respect to one or more of the specified types of actions or proceedings, we may incur additional costs associated with resolving such matters in other jurisdictions, which could materially and adversely affect our business, financial condition and results of operations and result in a diversion of the time and resources of our management and board of directors.

Item 1B. Unresolved Staff Comments

None.

Item 2. Properties

As of December 31, 2022, we leased approximately 1.5 million square feet of office space around the world, including our designated corporate headquarters located in New Braunfels, Texas. Our leases usually have a range of expiration dates from two to five years, and typically include a renewal option for an additional term. We operate from time to time in temporary sites to accommodate growth before new sites are available. We lease all of our properties and do not own any real property. We intend to procure additional space in the future as we continue to add employees and expand geographically.

Item 3. Legal Proceedings

The information required with respect to this item can be found under Note 10, "Commitments and Contingencies" in the Notes to Consolidated Financial Statements included in this Annual Report and is incorporated by reference into this Item 3.

Item 4. Mine Safety Disclosures

Not applicable.



Part II

Item 5. Market for Registrant's Common Equity, Related Stockholder Matters and Issuer Purchases of Equity Securities

Market Information for Common Stock

Our Class A common stock has been listed on the Nasdaq Stock Market LLC ("Nasdaq") under the symbol "TASK" since June 11, 2021. Prior to that time, there was no public market for our stock.

Our Class B common stock is not listed on any stock exchange nor traded on any public market.

Holders of Record

As of December 31, 2022, there were 129 stockholders of record of our Class A common stock, and the closing price of our Class A common stock was \$16.90 per share as reported on the Nasdaq. Because many of our shares of Class A common stock are held by brokers and other institutions on behalf of stockholders, we are unable to estimate the total number of stockholders represented by these record holders. As of December 31, 2022, there were seven stockholders of record of our Class B common stock.

Dividend Policy

We have no current plans to pay dividends on our common stock. Any decision to declare and pay dividends in the future will be made at the sole discretion of our board of directors and will depend on, among other things, our results of operations, cash requirements, financial condition, contractual restrictions and other factors that our board of directors may deem relevant. Because we are a holding company and have no direct operations, we will only be able to pay dividends from funds we receive from our subsidiaries. In addition, our ability to pay dividends is limited by covenants in our existing indebtedness and may be limited by the agreements governing any indebtedness we or our subsidiaries may incur in the future.

Purchases of Equity Securities by the Issuer

During the three months ended December 31, 2022, our purchases Class A common stock were as follows:

Period	Total number of Shares Purchased ⁽¹⁾	A	verage Price Paid per Share ⁽²⁾	Total Number of Shares Purchased as Part of Publicly Announced Plans or Programs	Va	pproximate Dollar lue of Shares That May Yet Be Purchased Under the Plans or Programs (in thousands)
October 1, 2022 through October 31, 2022	665,397	\$	19.57	665,397	\$	73,275
November 1, 2022 through November 30, 2022	245,623	\$	17.27	245,623	\$	69,033
December 1, 2022 through December 31, 2022			—		\$	
Total	911,020	_		911,020		

(1) On September 7, 2022, our board of directors authorized the commencement of a share repurchase program, which authorizes us to purchase up to \$100.0 million of shares of our common stock from time to time through open market purchases, in privately negotiated transactions or by other means, including through the use of trading plans intended to qualify un 10b5-1 under the Exchange Act. Open market repurchases are expected to be structured to occur within the pricing volume requirements of Rule 10b-18. The timing and total amount repurchases will depend upon, business, economic and market conditions, corporate and regulatory requirements, prevailing stock prices, restrictions under the terms of our loan agreem other relevant considerations. The repurchase program terminates on December 31, 2024, and may be modified, suspended or discontinued at any time at our discretion. The program obligate the Company to acquire any amount of Class A common stock.

(2) Average price paid per share includes costs associated with the repurchases.

Recent Sale of Unregistered Securities and Use of Proceeds

None.

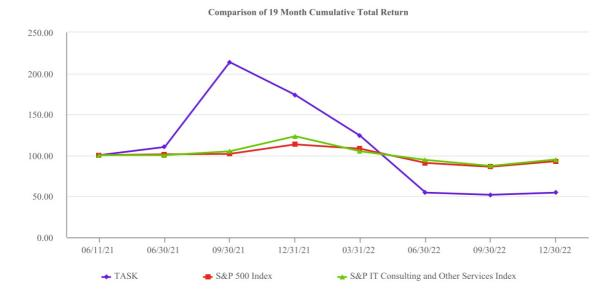
Stock Performance Graph

This performance graph shall not be deemed "soliciting material" or to be "filed" with the SEC for purposes of Section 18 of the Exchange Act, or otherwise subject to the liabilities under that Section, and shall not be deemed to be incorporated by reference into any filing of the Company under the Securities Act, or the Exchange Act.

The following graph shows a comparison of the cumulative total return for our Class A common stock, the Standard & Poor's ("S&P") 500 Index and the S&P IT Consulting and Other Services Index. The graph assumes that \$100 was invested (with reinvestment of all dividends) at the market close on June 11, 2021, the date our common stock began trading on the



Nasdaq, in our Class A common stock, the S&P 500 Index and the S&P IT Consulting and Other Services Index. The stock price performance of the following graph is not necessarily indicative of future stock price performance.



Item 6. [Reserved]

Item 7. Management's Discussion and Analysis of Financial Condition and Results of Operations

The following discussion and analysis of our financial condition and results of operations should be read in conjunction with our consolidated financial statements and related notes included in Part II, Item 8 of this Annual Report. In addition to historical data, the following discussion contains forward-looking statements that involve risks and uncertainties. Our actual results could differ materially from those discussed in our forward-looking statements as a result of various factors, including but not limited to those discussed under "Cautionary Note Regarding Forward-Looking Statements" and disclosed or referenced in Part I, Item 1A "Risk Factors" in this Annual Report. The following discussion and analysis also includes a discussion of certain non-GAAP financial measures. For a description and reconciliation of the non-GAAP measures discussed in this section, see "—Non-GAAP Financial Measures" below.

This Annual Report includes certain historical consolidated financial and other data for TaskUs, Inc. ("we," "us," "our" or the "Company"). The following discussion provides a narrative of our financial condition and results of operations for the fiscal year ended December 31, 2022 compared to the fiscal year ended December 31, 2021. A discussion regarding our financial condition and results of operations for the fiscal year ended December 31, 2021 compared to the fiscal year ended December 31, 2020, other than the comparison of service revenue by delivery geography, can be found in "Management's Discussion and Analysis of Financial Condition and Results of Operations" in our <u>Annual Report on Form 10-K</u> for the year ended December 31, 2021, as filed with the SEC on March 9, 2022, which is incorporated herein by reference. India, which was previously included in Rest of World, is now reported separately within revenue disaggregation by geographical location. As a result, the comparison of service revenue by delivery geography for the years ended December 31, 2021 and 2020 has been recast, and included in this Annual Report, for comparability.

Overview

We are a provider of outsourced digital services and next-generation customer experience to the world's most innovative companies, helping our clients represent, protect and grow their respective brands. We serve our clients to support their end customers' urgent needs, navigate an increasingly-complex compliance landscape, handle sensitive tasks, including online content moderation and enable artificial intelligence technology and automation. As of December 31, 2022, we served over 150 clients spanning established and emerging industry segments, including e-commerce, FinTech, food delivery and ride sharing, gaming, Technology, HealthTech, social media and streaming media.

Our global, omni-channel delivery model is focused on providing our clients three key services – Digital Customer Experience ("Digital CX"), Trust and Safety (formerly known as Content Security) and Artificial Intelligence ("AI") Services (formerly known as AI Operations). 92% of our revenue for the year ended December 31, 2022 was delivered from non-voice, digital channels or omni-channel services which allow us to utilize resources efficiently, thereby driving higher profitability.

We have designed our platform to enable us to rapidly scale and benefit from our clients' growth. We believe our ability to deliver "ridiculously good" outsourcing will enable us to continue to grow our client base.

At TaskUs, culture is at the heart of everything we do. Many of the companies operating in the Digital Economy are well-known for their obsession with creating a world-class employee experience. We believe clients choose TaskUs in part because they view our company culture as aligned with their own, which enables us to act as a natural extension of their brands and gives us an advantage in the recruitment of highly engaged frontline teammates who produce better results.

Business Highlights

We continued to grow revenue, despite challenging macroeconomic developments during 2022. As certain of our clients elected to shift work from the United States to the Philippines, India and Rest of World in 2022, we focused on working with clients to deliver service out of their optimal geography, which allows us to serve them better in the long-term, and cost management. We won 40 new clients in 2022, achieving a 43% new client win rate, and 63 current clients signed new statements of work with us.

Recent Financial Highlights

For the year ended December 31, 2022, we recorded service revenue of \$960.5 million, a 26.3% increase from \$760.7 million for the year ended December 31, 2021.

For the year ended December 31, 2022, we recorded net income of \$40.4 million compared to a net loss of \$58.7 million for the year ended December 31, 2021. This increase included expenses related to the one-time phantom shares bonuses and non-recurring teammate bonuses associated with the initial public offering ("IPO") of \$133.7 million and the impact of our continued revenue growth, partially offset by higher non-cash stock-based compensation expense which we began recognizing upon the IPO, the impact of foreign currency exchange rate forward contracts, depreciation and rising interest rates. Adjusted Net Income for the year ended December 31, 2022 increased 10.4% to \$142.8 million from \$129.4 million for the year ended

December 31, 2021. Adjusted EBITDA for the year ended December 31, 2022 increased 18.8% to \$223.2 million from \$187.9 million for the year ended December 31, 2021.

The operating results in any period are not necessarily indicative of the results that may be expected for any future period.

2022 Developments

Acquisition of heloo

On April 15, 2022, we acquired all of the equity interests of Parsec d.o.o. and Q Experience d.o.o. (collectively, "heloo"), a Croatia-based Digital Customer Experience solutions provider to European technology companies supporting 20 languages across seven additional Eastern European countries, including Bosnia, Serbia, and Slovenia. The results of operations of heloo subsequent to the April 15, 2022 acquisition date are included in the accompanying consolidated financial statements. See Note 3, "Business Combination" in the Notes to Consolidated Financial Statements included in this Annual Report.

Macroeconomic Trends

Macroeconomic factors, including global economic and geopolitical developments, increased inflation rates, interest rate increases, and foreign currency exchange rate changes, have direct and indirect impacts on our results of operations that are difficult to isolate and quantify. Due to market uncertainty and potential recession or other economic challenges, many of our customers are shifting their focus from growth to cost reduction resulting in certain customers electing to shift work from our onshore locations to our offshore delivery centers or reduce vendor spend across the board. This trend has been accelerated by our clients in the cryptocurrency and equity trading spaces. These factors contributed to a deceleration in our revenue growth rate and an increase in our operating costs. We expect some or all of these factors to continue to impact our operations in the near term; however, we believe that the increased cost focus also creates meaningful opportunities with both new and existing clients.

War in Ukraine

The Russian invasion of Ukraine and resulting sanctions and other measures imposed in response thereto have increased the level of economic and political uncertainty in Eastern Europe and worldwide. We do not have employees, facilities or operations in either Russia or Ukraine; however, the continuation of the conflict or its potential expansion into surrounding geographic areas, could directly impact us, our clients, vendors or subcontractors, which could impact our operations and financial performance. We continue to monitor the situation closely to ensure business continuity plans are in place for neighboring countries where we have a presence.

Trends and Factors Affecting our Performance

There are a number of key factors and trends affecting our results of operations.

New client wins and growing with our current clients

We won 40 new clients in 2022, and we achieved a 43% new client win rate for every dollar of new client opportunities we pursued. As of December 31, 2022, we served over 150 of the world's leading technology companies. In addition, over 99% of our revenues in 2022 were from recurring revenue contracts. As our clients grow in size and the complexity of their outsourcing needs increases, we believe we have an opportunity to increase the addressable spend available to TaskUs through enhanced penetration of current services as well as cross-selling new services. In 2022, 63 current clients signed new statements of work with us.

Expanded service offerings

We closely watch trends in the start-up and private equity space, working with founders and investors to develop custom service offerings. We also work closely with current and potential clients to develop offerings that we believe align with our core competencies and present an attractive market opportunity. This approach has earned us the opportunity to support some of the most innovative companies in history (often before anyone else) and has enabled significant expansion opportunities with large global enterprises. For example, we leveraged our knowledge of talent management and onboarding to launch our Learning Experience solution to support the onboarding and training of our clients' employees and we significantly expanded our AI Services capabilities to respond to the needs of our largest clients.

Expanding geographically

We expanded our presence from 23 sites in ten countries as of December 31, 2021 to 27 sites in 13 countries as of December 31, 2022. During 2022, we nearly doubled our Headcount in the Rest of World from approximately 2,200 employees as of December 31, 2021 to approximately 4,100 as of December 31, 2022. We have seen strong growth in Colombia, Greece and Malaysia, as well as Croatia and Serbia associated with our acquisition of heloo. We plan to continue expanding our geographic footprint to drive growth with both existing and new clients, which may result in one-time costs that may impact profitability.



As we enter new geographies and make new capabilities available, clients may elect to move current work with TaskUs in one geography to another geography to optimize cost or to provide additional business continuity to their operations. These changes in geographic mix may result in fluctuations in revenue and cost of service which are driven by the geography in which the work is being performed. These fluctuations are in line with our business model, which aims to deliver service out of the optimal geography for our clients. This allows us to serve our clients better in the long-term in most cases and deepens our relationship as we tend to grow and operate over multiple geographies contemporaneously with our larger clients over time as they grow. These fluctuations might be especially noticeable in a particular service line or geography on a period over period basis.

Cost management and financial flexibility

During 2022, we enhanced our focus on cost management and financial flexibility. We conducted a comprehensive review of our cost structure in order to drive efficiencies across functions. We generated net cash flow from operating activities of \$147.1 million and Free Cash Flow of \$103.3 million, respectively, and refinanced our credit facility which increased our borrowing capacity on our revolving credit facility to \$190.0 million. While we incurred certain one-time costs during the year, including severance in some cases, we believe these actions will have long-term benefits to the goal of enabling our future growth and profitability.

Hiring and retention of employees

In order to efficiently and effectively provide services to our clients, we must be able to quickly hire, train and retain employees. We offer our employees competitive wages with annual increases and also invest in their well-being. Our employee benefits and employee engagement costs may vary from period to period based on employee participation. We seek to retain sufficient employees to serve our clients' increasing business needs and position ourselves for growth. We believe our focus on employee culture leads to lower employee attrition levels. Apart from driving our high client satisfaction and retention metrics, lower employee attrition leads to lower hiring and training costs and higher employee productivity. The voluntary attrition rate for employees who were employed by TaskUs for more than 180 days was 26.0% for the year ended December 31, 2022.

Foreign currency fluctuations

We are subject to foreign currency exposure, primarily related to costs from the international locations in which we have operations. In order to mitigate this exposure, we enter into foreign currency exchange rate forward contracts for the larger geographies in which we operate to reduce the volatility of forecasted cash flows denominated in foreign currencies.

Key Components of Our Results of Operations

Service Revenue

We derive revenues from the following three service offerings:

- Digital Customer Experience: Principally consists of omni-channel customer care services primarily delivered through digital (non-voice) channels.
 Other solutions include customer care services for new product or market launches, trust & safety solutions and customer acquisition solutions.
- Trust and Safety: Principally consists of review and disposition of user and advertiser generated visual, text and audio content for purposes which
 include removal or labeling of policy violating, offensive or misleading content. We are developing and enforcing client designated Trust and Safety
 policies in several areas including intellectual property, job and commerce postings, objectionable material, political advertising, dating apps and
 digital marketplaces and gaming platforms. Also included in this area are our offerings for risk management, compliance, identity management and
 fraud.
- AI Services: Principally consists of high-quality data labeling services, annotation, context relevance and transcription services performed for the
 purpose of training and tuning machine learning algorithms, enabling them to develop cutting-edge AI systems.

As these services are delivered, we bill our clients on either time-and-materials, cost-plus, unit-priced, fixed-price, or outcome oriented basis. Service revenue from time-and-materials or cost-plus contracts is recognized as the services are performed. Service revenue from unit-priced contracts is recognized monthly as transactions are processed based on objective measures of output. Service revenue from fixed-price contracts is recognized monthly as service revenue is earned and obligations are fulfilled. Service revenue from outcome oriented contracts is recognized when it is reasonably certain that the desired outcome has been achieved.

Operating Expenses

Cost of Services

Cost of services consists primarily of costs related to delivery of services, and consists primarily of personnel costs like salaries and wages, employee welfare, employee engagement, recruiting, professional development and stock-based compensation expense. Additionally, cost of services includes expenses related to sites and technology costs that can be directly attributed to the delivery of services.

Selling, General, and Administrative

Selling expenses consist of personnel costs, travel expenses, and other expenses for our client services, sales and marketing teams. Additionally, it includes costs of marketing and promotional events, corporate communications, and other brand-building activities.

General and administrative expenses consist of personnel costs and related expenses for technology, human resources, legal, finance, global shared services, and executives including, professional fees, insurance premiums, cloud-based capabilities and other corporate expenses.

Depreciation

Depreciation is computed on the straight-line basis over the estimated useful life of our property and equipment assets, generally three to five years or, for leasehold improvements, over the term of the lease, whichever is shorter.

Amortization of Intangible Assets

Amortization of intangible assets relates primarily to our client relationship and trade name intangibles, which are amortized over their useful lives using the straight-line method, which reflects the pattern of benefit, and assumes no residual value.

Other Expense (Income)

Other expense (income) primarily consists of gains and losses resulting from changes in the fair value of the foreign currency exchange rate forward contracts that we are party to. Our forward contracts are not designated as hedging instruments. Other income also includes gains and losses resulting from the remeasurement of U.S.-denominated accounts to foreign currency and interest income.

Financing Expenses

Financing expenses primarily consist of interest expenses related to our term loan and revolving credit facility in addition to commitment fees related to the undrawn delayed draw loan and revolver borrowings.

Provision for (Benefit From) Income Taxes

Provision for (benefit from) income taxes consists primarily of income taxes related to U.S. federal and state income taxes and income taxes in foreign jurisdictions in which we conduct business.

Results of Operations

Comparison of the Years Ended December 31, 2022 and 2021

The following table sets forth our consolidated statement of income information for the years ended December 31, 2022 and 2021:

	Year ended December 31,					Period over Period Change			
(in thousands)		2022		2021		(\$)	(%)		
Service revenue	\$	960,489	\$	760,703	\$	199,786	26.3 %		
Operating expenses:									
Cost of services		558,761		431,736		127,025	29.4 %		
Selling, general, and administrative expense		260,003		335,312		(75,309)	(22.5)%		
Depreciation		37,915		29,038		8,877	30.6 %		
Amortization of intangible assets		19,882		18,847		1,035	5.5 %		
Loss on disposal of assets		31		52		(21)	(40.4)%		
Total operating expenses		876,592		814,985		61,607	7.6 %		
Operating income (loss)		83,897		(54,282)		138,179	NM		
Other expense		7,443		177		7,266	NM		
Financing expenses		11,921		6,504		5,417	83.3 %		
Income (loss) before income taxes		64,533		(60,963)		125,496	NM		
Provision for (benefit from) income taxes		24,111		(2,265)		26,376	NM		
Net income (loss)	\$	40,422	\$	(58,698)	\$	99,120	NM		

NM: not meaningful

Service revenue

Service revenue for the years ended December 31, 2022 and 2021 was \$960.5 million and \$760.7 million, respectively. Service revenue for the year ended December 31, 2022 increased by \$199.8 million or 26.3% when compared to the year ended December 31, 2021.

Service revenue by service offering

The following table presents the breakdown of our service revenue by service offering for each period:

		Year ended I	December 31,		Period over Period Change			
(in thousands)		2022	2021		(\$)	(%)		
Digital Customer Experience	\$	637,587	\$ 486,679) \$	150,908	31.0 %		
Trust and Safety		178,409	169,080)	9,329	5.5 %		
AI Services		144,493	104,944	1	39,549	37.7 %		
Service revenue	\$	960,489	\$ 760,703	3 \$	199,786	26.3 %		

The year over year growth in Digital Customer Experience, AI Services and Trust and Safety contributed 19.9%, 5.2% and 1.2%, respectively, of the total increase of 26.3% for the year ended December 31, 2022.

The 31.0% growth in Digital Customer Experience was primarily driven by an increase from existing clients in On Demand Travel + Transportation, FinTech, Entertainment + Gaming and Technology and new clients in On Demand Travel + Transportation, as well as new clients as a result of the acquisition of heloo.

The 37.7% growth in AI Services was driven by an increase from existing clients in Social Media and On Demand Travel + Transportation, partially offset by a decrease from Retail + E-Commerce.

The 5.5% growth in Trust and Safety was primarily driven by an increase from existing clients in Entertainment + Gaming, Retail + E-Commerce and FinTech, partially offset by a decrease from Social Media and On Demand Travel + Transportation.



Service revenue by delivery geography

The majority of our service revenues are derived from contracts with clients who are either located in the United States, or with clients who are located outside of the United States but whereby the contract specifies payment in United States Dollars. However, we deliver our services from multiple locations around the world.

The following table presents the breakdown of our service revenue by geographical location, based on where the services are provided:

		Year ended l	December 31,	Period over Period Change			
(in thousands)		2022	2021	(\$)	(%)		
Philippines	\$	504,361	\$ 402,340	\$ 102,021	25.4 %		
United States		252,457	246,642	5,815	2.4 %		
India		102,561	56,216	46,345	82.4 %		
Rest of World		101,110	55,505	45,605	82.2 %		
Service revenue	\$	960,489	\$ 760,703	\$ 199,786	26.3 %		

Revenue generated from services provided from our delivery sites in the Philippines grew primarily from expansion in all three of our service offerings, including the impact of certain clients electing to shift work from the United States. Digital Customer Experience contributed 15.4% of the total increase primarily driven by clients in On Demand Travel + Transportation, FinTech and Entertainment + Gaming. Trust and Safety contributed 7.4% of the total increase primarily driven by clients in Social Media and Retail + E-Commerce. AI Services contributed 2.6% of the total increase primarily driven by clients in Social Media as well as HealthTech, partially offset by clients in On Demand Travel + Transportation.

Revenue generated from services provided from our delivery sites in the United States grew primarily from expansion in two of our service offerings. Digital Customer Experience contributed 9.9% of the total increase primarily driven by clients in Technology, On Demand Travel + Transportation, Entertainment + Gaming and HealthTech, partially offset by clients in FinTech and Social Media. AI Services contributed 4.3% of the total increase primarily driven by clients in On Demand Travel + Transportation, partially offset by clients in Retail + E-Commerce. These increases were partially offset by an 11.8% decrease contributed by Trust and Safety primarily driven by clients in Social Media, partially offset by clients in FinTech. Certain of our clients elected to shift work from the United States to the Philippines and India in 2022. While we expect to see these shifts slow, we expect to grow faster outside of the United States in 2023 as we work to deliver service out of our clients' optimal geography, which allows us to serve them better in the long-term.

Revenue generated from services provided from our delivery sites in India grew primarily from expansion in all three of our service offerings, including the impact of certain clients electing to shift work from the United States. Digital Customer Experience contributed 40.2% of the total increase primarily driven by clients in On Demand Travel + Transportation and FinTech. AI Services contributed 33.1% of the total increase primarily driven by clients in Social Media, as well as HealthTech, On Demand Travel + Transportation and Retail + E-Commerce, partially offset by clients in FinTech. Trust and Safety contributed 9.1% of the total increase primarily driven by clients in Social Media, partially offset by clients in FinTech.

Revenue generated from services provided from our delivery sites in the Rest of World grew primarily from expansion in two of our service offerings. Digital Customer Experience contributed 77.0% of the total increase primarily driven by new clients as a result of the acquisition of heloo, clients in Entertainment + Gaming, FinTech and On Demand Travel + Transportation. Trust and Safety contributed 5.2% of the total increase primarily driven by clients in Entertainment + Gaming, partially offset by clients in On Demand Travel + Transportation. Growth in the Rest of World was led by Europe and Latin America.

Operating Expenses

Cost of Services

Cost of services for the years ended December 31, 2022 and 2021 was \$558.8 million and \$431.7 million, respectively. Cost of services for the year ended December 31, 2022 increased by \$127.0 million, or 29.4%, when compared to the year ended December 31, 2021. The increase was primarily driven by higher personnel costs of \$108.2 million related to an increase in Headcount to meet the demand in services from our customers. The remaining increase included costs associated with site expansions, returning a portion of employees back to office, and investments in software to support revenue growth.

Selling, general, and administrative expense

Selling, general, and administrative expense for the years ended December 31, 2022 and 2021 was \$260.0 million and \$335.3 million, respectively. Selling, general, and administrative expense for the year ended December 31, 2022 decreased by



\$75.3 million, or 22.5%, when compared to the year ended December 31, 2021. The decrease was primarily driven by lower personnel costs of \$87.2 million due primarily to expenses related to the one-time phantom shares bonuses and non-recurring teammate bonuses associated with the IPO of \$133.7 million, partially offset by higher stock-based compensation expense for equity-classified awards and increased headcount across functions in support of our growth, as well as earn-out consideration recognized as compensation expense. The decrease was partially offset by investments in software, as well as costs associated with resuming travel during 2022.

Depreciation

Depreciation for the years ended December 31, 2022 and 2021 was \$37.9 million and \$29.0 million, respectively. The increase in depreciation is a result of capital expenditures for additional technology and computers, as well as leasehold improvements associated with site expansions to support revenue growth.

Amortization of intangible assets

Amortization of intangible assets for the years ended December 31, 2022 and 2021 was \$19.9 million, and \$18.8 million, respectively. The increase in amortization is due to the acquisition of heloo on April 15, 2022. See Note 3, "Business Combination" in the Notes to Consolidated Financial Statements included in this Annual Report.

Other expense

Other expense for the years ended December 31, 2022 and 2021 was \$7.4 million and \$0.2 million, respectively. Changes in other expense are primarily driven by our exposure to foreign currency exchange risk resulting from our operations in foreign geographies, primarily the Philippines, offset by economic hedges using foreign currency exchange rate forward contracts.

Financing expense

Financing expense for the years ended December 31, 2022 and 2021 was \$11.9 million and \$6.5 million, respectively. Changes in financing expense are primarily driven by the rate of SOFR and LIBOR used to calculate the interest rate of our debt, the additional \$32.5 million draw on our Revolving Credit Facility on April 12, 2022 to fund cash payments relating to our acquisition of heloo and the Refinancing. See "—Liquidity and Capital Resources—Indebtedness—2019 Credit Agreement" and "—2022 Credit Agreement" for additional discussion on term loan.

Provision for (benefit from) income taxes

Provision for (benefit from) income taxes for the years ended December 31, 2022 and 2021 was \$24.1 million and \$(2.3) million, respectively. Our effective tax rate for the years ended December 31, 2022 and 2021 was 37.4% and 3.7%, respectively. There are certain items included within the provision for (benefit from) income taxes calculation which were directly related to the IPO in 2021 and not expected to recur in future periods, including certain phantom shares bonuses and equity awards made to officers which are not deductible under Section 162(m) of the Internal Revenue Code. Additionally, costs related to the issuance of stock-based compensation and costs related to the acquisition of heloo within the provision for (benefit from) income taxes calculation are adjusted for Non-GAAP purposes. If those costs are removed, the provision for income taxes would have been \$30.6 million and \$23.0 million and the effective tax rate would have been 21.4% and 20.0% for the years ended December 31, 2022 and December 31, 2021, respectively.

Comparison of the Years Ended December 31, 2021 and 2020

Service revenue

India, which was previously included in Rest of World, is now reported separately within revenue disaggregation by geographical location. As a result, the comparison of service revenue by delivery geography for the years ended December 31, 2021 and 2020 has been recast, and included in this Annual Report, for comparability.

Service revenue by delivery geography

The majority of our service revenues are derived from contracts with clients who are either located in the United States, or with clients who are located outside of the United States but whereby the contract specifies payment in United States Dollars. However, we deliver our services from multiple locations around the world.

The following table presents the breakdown of our service revenue by geographical location, based on where the services are provided:

(in thousands)		Year ended l	December 31,		Period over Period Change			
		2021	2020	(\$)		(%)		
Philippines	\$	402,340	\$ 267,687	\$	134,653	50.3 %		
United States		246,642	171,476		75,166	43.8 %		
India		56,216	16,069		40,147	249.8 %		
Rest of World		55,505	22,814		32,691	143.3 %		
Service revenue	\$	760,703	\$ 478,046	\$	282,657	59.1 %		

Revenue generated from services provided from our delivery sites in the Philippines grew from expansion in all three of our service offerings, Digital Customer Experience, Trust and Safety and AI Services, which contributed 29.7%, 12.8% and 7.8% of the total increase of 50.3% in the Philippines, respectively.

Revenue generated from services provided from our delivery sites in the United States grew from expansion in two of our service offerings, Digital Customer Experience and AI Services, which contributed 36.7% and 12.7% of the total increase of 43.8% in the United States, respectively, partially offset by a 5.6% decrease contributed by Trust and Safety due to the shift in revenues to the Philippines and Rest of World.

Revenues generated from services provided from our delivery sites in India grew primarily from expansion in all three of our service offerings, Digital Customer Experience, Trust and Safety and AI Services, which contributed 112.9%, 68.6% and 68.3% of the total increase of 249.8% in India, respectively.

Revenues generated from services provided from our delivery sites in the Rest of World grew primarily from expansion in all three of our service offerings, Digital Customer Experience, Trust and Safety and AI Services, which contributed 111.9%, 25.6% and 5.8% of the total increase of 143.3% in the Rest of World, respectively. Growth in the Rest of World was led by Latin America and Europe.

Revenue by Top Clients

The table below sets forth the percentage of our total service revenue derived from our largest clients for the years ended December 31, 2022 and 2021:

	Year ended Dece	ember 31,
	2022	2021
Top ten clients	58 %	62 %
Top twenty clients	72 %	76 %

Our clients are part of the rapidly growing Digital Economy and they rely on our suite of digital solutions to drive their continued success. For our existing clients, we benefit from our ability to grow as they grow and to cross sell new solutions, further deepening our entrenchment.

For the years ended December 31, 2022 and 2021, we generated 22% and 27%, respectively, of our service revenue from our largest client, and we generated less than 10% and 11%, respectively, of our service revenue from our second largest client.

We continue to identify and target high growth industry verticals and clients. Our strategy is to win new clients and further grow with our existing ones in order to achieve meaningful client and revenue diversification over time.



Foreign Currency

As a global company, we face exposure to movements in foreign currency exchange rates. Fluctuations in foreign currencies impact the amount of total assets, liabilities, revenue, operating expenses and cash flows that we report for our foreign subsidiaries upon the translation of these amounts into U.S. Dollars. See Item 7A., "Quantitative and Qualitative Disclosures About Market Risk" for additional information on how foreign currency impacts our financial results.

Key Operational Metrics

We regularly monitor the below operating metrics in order to measure our current performance and estimate our future performance:

	Year ended Dece	ember 31,
	2022	2021
Headcount (approx. at period end) ⁽¹⁾	49,500	40,100
Net revenue retention rate ⁽²⁾	114 %	141 %
(1) "It - decoup?" after to the total number of Testill's terminates allelable as of the and of a sing measurement	intervied As of December 21, 2022, our Headermatical	had a dama and the solo

(1) "Headcount" refers to the total number of TaskUs teammates globally as of the end of a given measurement period. As of December 31, 2022, our Headcount included approximately 500 contractor and agency teammates who support our heloo operations.

(2) "Net revenue retention rate" is an important metric we calculate annually to measure the retention and growth in the use of our services by our existing clients. Our net revenue retention rate as of a given fiscal year is calculated using a measurement period consisting of the two consecutive fiscal years ending with and including the most recent applicable fiscal year. Next, we define our "base cohort" as the population of clients that were using our services during the entire 12-month period of the first year of the measurement period. Net revenue retention rate is calculated as the quotient obtained by dividing (a) the revenue generated by the base cohort in the second year of measurement by (b) the revenue generated by the base cohort in the first year of measurement.

Non-GAAP Financial Measures

We use Adjusted Net Income, Adjusted Earnings Per Share ("EPS"), EBITDA, Adjusted EBITDA, Free Cash Flow and Conversion of Adjusted EBITDA, as key measures to assess the performance of our business.

Each of the measures are not recognized under accounting principles generally accepted in the United States of America ("GAAP") and do not purport to be an alternative to net income or cash flow as a measure of our performance. Such measures have limitations as analytical tools, and you should not consider any of such measures in isolation or as substitutes for our results as reported under GAAP. Additionally, Adjusted Net Income, Adjusted EPS, EBITDA, and Adjusted EBITDA exclude items that can have a significant effect on our profit or loss and should, therefore, be used in conjunction with profit or loss for the period. Our management compensates for the limitations of using non-GAAP financial measures by using them to supplement GAAP results to provide a more complete understanding of the factors and trends affecting the business than GAAP results alone. Because not all companies use identical calculations, these measures may not be comparable to other similarly titled measures of other companies.

Adjusted Net Income

Adjusted Net Income is a non-GAAP profitability measure that represents net income or loss for the period before the impact of amortization of intangible assets and certain items that are considered to hinder comparison of the performance of our business on a period-over-period basis or with other businesses. During the periods presented, we excluded from Adjusted Net Income amortization of intangible assets, transaction costs, earn-out consideration, the effect of foreign currency gains and losses, gains and losses on disposals of assets, COVID-19 related expenses, severance costs, natural disaster costs, one-time payments associated with the IPO, stock-based compensation expense and employer payroll tax associated with equity-classified awards and the related effect on income taxes of certain pre-tax adjustments, which include costs that are required to be expensed in accordance with GAAP. Our management believes that the inclusion of supplementary adjustments to net income (loss) applied in presenting Adjusted Net Income are appropriate to provide additional information to investors about certain material non-cash items and about unusual items that we do not expect to continue at the same level in the future.



The following table reconciles net income, the most directly comparable GAAP measure, to Adjusted Net Income for the years ended December 31, 2022 and 2021:

	Year ended December 31,				Period over Period Change			
(in thousands, except %)		2022		2021	 (\$)	(%)		
Net Income (loss)	\$	40,422	\$	(58,698)	\$ 99,120	NM		
Amortization of intangible assets		19,882		18,847	1,035	5.5 %		
Transaction costs ⁽¹⁾		953		6,969	(6,016)	(86.3)%		
Earn-out consideration ⁽²⁾		9,729		_	9,729	100.0 %		
Foreign currency losses ⁽³⁾		7,967		809	7,158	NM		
Loss on disposal of assets		31		52	(21)	(40.4)%		
COVID-19 related expenses ⁽⁴⁾		_		6,105	(6,105)	(100.0)%		
Severance costs ⁽⁵⁾		821		_	821	100.0 %		
Natural disaster costs ⁽⁶⁾		_		442	(442)	(100.0)%		
Phantom shares bonus ⁽⁷⁾		_		129,362	(129,362)	(100.0)%		
Teammate IPO bonus ⁽⁸⁾		_		4,361	(4,361)	(100.0)%		
Stock-based compensation expense ⁽⁹⁾		69,452		46,384	23,068	49.7 %		
Tax impacts of adjustments ⁽¹⁰⁾		(6,442)		(25,244)	18,802	(74.5)%		
Adjusted Net Income	\$	142,815	\$	129,389	\$ 13,426	10.4 %		
Net Income (loss) Margin ⁽¹¹⁾		4.2 %		(7.7)%				
Adjusted Net Income Margin ⁽¹¹⁾		14.9 %		17.0 %				

NM = not meaningful

(1) Represents non-recurring professional service fees primarily related to the acquisition of heloo in 2022 and the preparation for public offerings that have been expensed during the period in 2021.

(2) Represents earn-out consideration recognized as compensation expense related to the acquisition of heloo.

(3) Realized and unrealized foreign currency losses (gains) include the effect of fair market value changes of forward contracts and remeasurement of U.S. dollar-denominated accounts to foreign currency.

(4) Represents incremental expenses incurred that are directly attributable to the COVID-19 pandemic.

(5) Represents severance payments as a result of certain cost optimization measures we undertook during the period to restructure support roles.

(6) Represents one-time costs associated with emergency housing, transportation costs and bonuses for our employees in connection with the natural disaster related to the severe winter storm in Texas in February 2021.

(7) Represents expense for one-time, non-recurring payments of \$127.5 million to vested phantom shareholders in connection with the completion of the IPO, as well as associated payroll tax and 401(k) contributions.

(8) Represents expense for non-recurring bonus payments to certain employees in connection with the completion of the IPO.

(9) Represents stock-based compensation expense associated with equity-classified awards, as well as associated payroll tax.

(10) Represents tax impacts of adjustments to net income (loss) which resulted in a tax benefit during the period, including phantom shares bonus related to the IPO, and stock-based compensation expense and earn-out consideration after the IPO.

(11) Net Income (Loss) Margin represents net income (loss) divided by service revenue and Adjusted Net Income Margin represents Adjusted Net Income divided by service revenue.

Adjusted EPS

Adjusted EPS is a non-GAAP profitability measure that represents earnings available to shareholders excluding the impact of certain items that are considered to hinder comparison of the performance of our business on a period-over-period basis or with other businesses. Adjusted EPS is calculated as Adjusted Net Income divided by our diluted weighted-average number of shares outstanding, including the impact of any potentially dilutive common stock equivalents that are anti-dilutive to GAAP net income (loss) per share – diluted ("GAAP diluted EPS") but dilutive to Adjusted EPS. Our management believes that the inclusion of supplementary adjustments to earnings per share applied in presenting Adjusted EPS are appropriate to provide additional information to investors about certain material non-cash items and about unusual items that we do not expect to continue at the same level in the future.



The following table reconciles GAAP diluted EPS, the most directly comparable GAAP measure, to Adjusted EPS for the years ended December 31, 2022 and 2021:

	Year ended	Decem	ıber 31,
	 2022		2021
GAAP diluted EPS	\$ 0.39	\$	(0.62)
Per share adjustments to net income (loss) ⁽¹⁾	1.00		1.98
Per share adjustments for GAAP anti-dilutive shares ⁽²⁾	—		(0.10)
Adjusted EPS	\$ 1.39	\$	1.26
Weighted-average common stock outstanding – diluted	102,603,179		94,832,137
GAAP anti-dilutive shares ⁽²⁾	—		7,476,384
Adjusted weighted-average shares outstanding	 102,603,179		102,308,521

(1) Reflects the aggregate adjustments made to reconcile net income (loss) to Adjusted Net Income, as noted in the above table, divided by the GAAP diluted weighted-average number of shares outstanding for the relevant period.

(2) Reflects the impact of awards that were anti-dilutive to GAAP diluted EPS since we were in a net loss position, and therefore not included in the calculation, but would be dilutive to Adjusted EPS and are therefore included in the calculation.

EBITDA and Adjusted EBITDA

EBITDA is a non-GAAP profitability measure that represents net income or loss for the period before the impact of the benefit from or provision for income taxes, financing expenses, depreciation, and amortization of intangible assets. EBITDA eliminates potential differences in performance caused by variations in capital structures (affecting financing expenses), tax positions (such as the availability of net operating losses against which to relieve taxable profits), the cost and age of tangible assets (affecting relative depreciation expense) and the extent to which intangible assets are identifiable (affecting relative amortization expense).

Adjusted EBITDA is a non-GAAP profitability measure that represents EBITDA before certain items that are considered to hinder comparison of the performance of our business on a period-over-period basis or with other businesses. During the periods presented, we excluded from Adjusted EBITDA transaction costs, earn-out consideration, the effect of foreign currency gains and losses, gains and losses on disposals of assets, COVID-19 related expenses, severance costs, natural disaster costs, one-time payments associated with the IPO and stock-based compensation expense and employer payroll tax associated with equity-classified awards, which include costs that are required to be expensed in accordance with GAAP. Our management believes that the inclusion of supplementary adjustments to EBITDA applied in presenting Adjusted EBITDA are appropriate to provide additional information to investors about certain material non-cash items and about unusual items that we do not expect to continue at the same level in the future.

The following table reconciles net income, the most directly comparable GAAP measure, to EBITDA and Adjusted EBITDA for the years ended December 31, 2022 and 2021:

	Year ended December 31,					od Change
(in thousands, except %)	 2022		2021		(\$)	(%)
Net Income (loss)	\$ 40,422	\$	(58,698)		99,120	NM
Provision for (benefit from) income taxes	24,111		(2,265)		26,376	NM
Financing expenses	11,921		6,504		5,417	83.3 %
Depreciation	37,915		29,038		8,877	30.6 %
Amortization of intangible assets	19,882		18,847		1,035	5.5 %
EBITDA	134,251		(6,574)		140,825	NM
Transaction costs ⁽¹⁾	953		6,969		(6,016)	(86.3)%
Earn-out consideration ⁽²⁾	9,729				9,729	100.0 %
Foreign currency losses ⁽³⁾	7,967		809		7,158	NM
Loss on disposals of assets	31		52		(21)	(40.4)%
COVID-19 related expenses ⁽⁴⁾	_		6,105		(6,105)	(100.0)%
Severance costs ⁽⁵⁾	821		_		821	100.0 %
Natural disaster costs ⁽⁶⁾			442		(442)	(100.0)%
Phantom shares bonus ⁽⁷⁾			129,362		(129,362)	(100.0)%
Teammate IPO bonus ⁽⁸⁾			4,361		(4,361)	(100.0)%
Stock-based compensation expense(9)	69,452		46,384		23,068	49.7 %
Adjusted EBITDA	\$ 223,204	\$	187,910	\$	35,294	18.8 %
Net Income Margin ⁽¹⁰⁾	 4.2 %		(7.7)%			
Adjusted EBITDA Margin ⁽¹⁰⁾	 23.2 %)	24.7 %			

NM = not meaningful

- (1) Represents non-recurring professional service fees primarily related to the acquisition of heloo in 2022 and the preparation for public offerings that have been expensed during the period in 2021.
- (2) Represents earn-out consideration recognized as compensation expense related to the acquisition of heloo.
- (3) Realized and unrealized foreign currency losses (gains) include the effect of fair market value changes of forward contracts and remeasurement of U.S. dollar-denominated accounts to foreign currency
- (4) Represents incremental expenses incurred that are directly attributable to the COVID-19 pandemic.
- (5) Represents severance payments as a result of certain cost optimization measures we undertook during the period to restructure support roles.
- (6) Represents one-time costs associated with emergency housing, transportation costs and bonuses for our employees in connection with the natural disaster related to the severe winter storm in Texas in February 2021.
- (7) Represents expense for one-time, non-recurring payments of \$127.5 million to vested phantom shareholders in connection with the completion of the IPO, as well as associated payroll tax and 401(k) contributions.
- (8) Represents expense for non-recurring bonus payments to certain employees in connection with the completion of the IPO.
- (9) Represents stock-based compensation expense associated with equity-classified awards, as well as associated payroll tax.
- (10) Net Income (Loss) Margin represents net income (loss) divided by service revenue and Adjusted EBITDA Margin represents Adjusted EBITDA divided by service revenue.

Free Cash Flow

Free Cash Flow is a non-GAAP liquidity measure that represents our ability to generate additional cash from our business operations. Free Cash Flow is calculated as net cash provided by operating activities in the period minus cash used for purchase of property and equipment in the period. Our management believes that the inclusion of this non-GAAP measure, when considered with our GAAP results, provides management and investors with an additional understanding of our ability to generate additional cash for ongoing business operations and other capital deployment.

The following table reconciles net cash provided by (used in) operating activities, the most directly comparable GAAP measure, to Free Cash Flow for the years ended December 31, 2022 and 2021:

	Year ended	Decemb	er 31,
	 2022		2021
Net cash provided by (used in) operating activities	\$ 147,095	\$	(32,674)
Purchase of property and equipment	(43,758)		(59,363)
Free Cash Flow	\$ 103,337	\$	(92,037)
Conversion of Adjusted EBITDA ⁽¹⁾	46.3 %	,	(49.0)%

(1) Conversion of Adjusted EBITDA represents Free Cash Flow divided by Adjusted EBITDA.

Liquidity and Capital Resources

As of December 31, 2022, our principal sources of liquidity were cash and cash equivalents totaling \$134.0 million, which were held for working capital purposes, as well as the available balance of our 2022 Credit Facilities, described further below. Historically, we have made investments in supporting the growth of our business, which were enabled in part by our positive cash flows from operations during these periods. We expect to continue to make similar investments in the future.

We have financed our operations primarily through cash received from operations. We believe our existing cash and cash equivalents and our 2022 Credit Facilities will be sufficient to meet our working capital and capital expenditure needs for at least the next 12 months. Our future capital requirements will depend on several factors, including but not limited to our obligation to repay any amounts outstanding under our 2022 Credit Facilities, our revenue growth rate, timing of client billing and collections, the timing of expansion into new geographies, variability in the cost of delivering services in our geographies, the timing and extent of spending on technology innovation, the extent of our sales and marketing activities, and the introduction of new and enhanced service offerings and the continuing market adoption of our platform.

To the extent additional funds are necessary to meet our long-term liquidity needs as we continue to execute our business strategy, we anticipate that they will be obtained through the incurrence of additional indebtedness, additional equity financings or a combination of these potential sources of funds; however, such financing may not be available on favorable terms, or at all. If we are unable to raise additional funds when desired, our business, financial condition and results of operations could be adversely affected.

Potential investments in, or acquisitions of, complementary businesses, applications or technologies, could reduce our cash and cash equivalents, require us to seek additional equity or debt financing or repatriate cash generated by our international operations that could cause us to incur withholding taxes on any distributions. Additional funds from financing arrangements may not be available on terms favorable to us or at all.



As market conditions warrant, we and certain of our equity holders, including Blackstone and their respective affiliates, may from time to time seek to purchase our outstanding debt securities or loans, including borrowings under our 2022 Credit Facilities, in privately negotiated or open market transactions, by tender offer or otherwise. Subject to any applicable limitations contained in the agreements governing our indebtedness, any purchases made by us may be funded by the use of cash on our balance sheet or the incurrence of new secured or unsecured debt, including borrowings under our credit facilities. The amounts involved in any such purchase transactions, individually or in the aggregate, may be material. Any such purchases may be with respect to a substantial amount of a particular class or series of debt, with the attendant reduction in the trading liquidity of such class or series. In addition, any such purchases made at prices below the "adjusted issue price" (as defined for U.S. federal income tax purposes) may result in taxable cancellation of indebtedness income to us, which amounts may be material, and in related adverse tax consequences to us.

In September 2022, our board of directors approved a share repurchase program of up to \$100.0 million of shares of our Class A common stock. During the year ended December 31, 2022, we repurchased 1,649,931 shares of our Class A common stock under the share repurchase program for \$31.0 million, which we funded principally with available cash. As of December 31, 2022, approximately \$69.0 million remained available for share repurchases under our share repurchase program.

Indebtedness

As of December 31, 2022, our total indebtedness, net of debt financing fees was \$267.6 million.

2019 Credit Agreement

On September 25, 2019, we entered into a credit agreement (the "2019 Credit Agreement") that included a \$210.0 million term loan (the "2019 Term Loan Facility") and a \$40.0 million revolving credit facility (the "2019 Revolving Credit Facility" and, together with the 2019 Term Loan Facility, the "2019 Credit Facilities"). On April 30, 2021, we entered into Amendment No. 1 to the 2019 Credit Agreement with the existing lenders providing for \$50.0 million incremental revolving credit commitments on the same terms as our existing revolving credit facility. On September 7, 2022, we entered into the 2022 Credit Agreement (as defined below) and the total outstanding debt under the 2019 Credit Facilities of \$267.2 million was fully repaid.

2022 Credit Agreement

On September 7, 2022, we entered into a credit agreement (the "2022 Credit Agreement") with both new and existing lenders which amended and restated the 2019 Credit Agreement. The 2022 Credit Agreement includes a \$270.0 million term loan (the "2022 Term Loan Facility") and a \$190.0 million revolving credit facility (the "2022 Revolving Credit Facility" and, together with the 2022 Term Loan Facility, the "2022 Credit Facilities"). The proceeds of the 2022 Term Loan Facility were used to repay all borrowings under the 2019 Credit Facilities, to pay related fees and expenses and for general corporate purposes. The Revolving Credit Facility includes a letter of credit sub-facility of up to \$15.0 million, and the 2022 Credit Facilities include an uncommitted incremental facility, which, subject to certain conditions, would provide for additional term loan facilities, an increase in commitments under the Term Loan Facility and/or an increase in commitments under the Revolving Credit Facility, in an aggregate amount of up to \$268.8 million (which may increase based on LTM Consolidated EBITDA (as defined in the 2022 Credit Agreement)) plus additional amounts based on achievement of a certain consolidated total net leverage ratio.

The 2022 Term Loan Facility matures on September 7, 2027, and commencing with the fiscal quarter ending December 31, 2022, requires quarterly principal payments of 0.25% of the original principal amount through September 30, 2023, 0.625% of the original principal amount through September 30, 2024, 1.25% of the original principal amount through September 30, 2025, 1.875% of the original principal amount through September 30, 2025, 1.875% of the original principal amount through September 30, 2026, and 2.50% of the original principal amount through September 30, 2025, 1.875% of the original principal amount through September 30, 2026, and 2.50% of the original principal amount through September 30, 2026, 1.875% of the original principal amount through September 30, 2026, 1.875% of the original principal amount through September 30, 2026, 1.875% of the original principal amount through September 30, 2026, 1.875% of the original principal amount through September 30, 2026, 1.875% of the original principal amount through September 30, 2026, 1.875% of the original principal amount through September 30, 2026, 1.875% of the original principal amount through September 30, 2026, 1.875% of the original principal amount through September 30, 2026, 1.875% of the original principal amount through September 30, 2026, 1.875% of the original principal amount through September 30, 2026, 1.875% of the original principal amount through September 30, 2026, 1.875% of the original principal amount through September 30, 2026, 1.875% of the original principal amount through September 30, 2026, 1.875% of the original principal amount through September 30, 2026, 1.875% of the original principal amount through September 30, 2026, 1.875% of the original principal amount through September 30, 2026, 1.875% of the original principal amount through September 30, 2026, 1.875% of the original principal amount through September 30, 2026, 1.875% of the original principal amount through September 30, 2026, 1.875% of the original principal amount th

The 2022 Revolving Credit Facility provides us with access to a \$15.0 million letter of credit facility and a \$15.0 million swing line facility, each of which, to the extent used, reduces borrowing availability under the 2022 Revolving Credit Facility. The 2022 Revolving Credit Facility terminates on September 7, 2027. As of December 31, 2022, we had \$190.0 million of borrowing available under the 2022 Revolving Credit Facility.

Borrowings under the 2022 Credit Agreement, with the exception of swing line borrowings, bear interest, at our option, either at (i) an adjusted Term Secured Overnight Financing Rate ("SOFR rate") plus a margin of 2.25% per annum, subject to a SOFR rate floor of 0.00% or (ii) an alternative base rate plus a margin of 1.25% per annum, subject to an alternative base rate floor of 1.00%, Any borrowings under the swing line will be subject to the base rate. The 2022 Revolving Credit Facility also requires a commitment fee of 0.40% per annum of undrawn commitments to be paid quarterly in arrears. We have elected to pay interest on borrowings under the 2022 Term Loan Facility based on the SOFR rate. The interest rate in effect for the 2022 Term Loan Facility as of December 31, 2022 was 6.667% per annum.

The 2022 Credit Agreement contains a financial covenant requiring compliance with a maximum total net leverage ratio and certain other covenants, including, among other things, covenants restricting additional borrowings, investments (including acquisitions) and distributions. We were in compliance with all debt covenants as of December 31, 2022. Substantially all assets of our direct wholly owned subsidiary TU MidCo, Inc., its wholly owned subsidiary TU BidCo, Inc. and its material wholly owned domestic subsidiaries are pledged as collateral under the 2022 Credit Agreement, subject to certain customary exceptions.

See Note 8, "Long-Term Debt" in the Notes to Consolidated Financial Statements included in this Annual Report for additional information regarding our debt.

Cash Flows

The following table presents a summary of our consolidated cash flows from operating, investing and financing activities for the periods indicated:

	Year ended	Deceml	ber 31,
(in thousands)	 2022		2021
Net cash provided by (used in) operating activities	\$ 147,095	\$	(32,674)
Net cash used in investing activities	(67,993)		(59,363)
Net cash provided by (used in) financing activities	(4,035)		54,390

Operating Activities

Net cash provided by operating activities for the year ended December 31, 2022 was \$147.1 million compared to net cash used in operating activities of \$32.7 million for the year ended December 31, 2021. Net cash provided by operating activities for the year ended December 31, 2022 reflects net income of \$40.4 million, as well as the add back for non-cash charges totaling \$112.8 million, primarily driven by \$69.0 million in stock-based compensation expense, \$37.9 million of depreciation and \$19.9 million of amortization of intangible assets, partially offset by deferred taxes of \$11.8 million. These changes were partially offset by changes in operating assets and liabilities of \$6.1 million. Net cash used in operating assets and liabilities of \$62.8 million, primarily driven by an increase in accounts receivable of \$76.2 million. These changes were partially offset by the add back for non-cash charges totaling \$88.8 million, primarily driven by \$46.2 million in stock-based compensation expense, \$29.0 million of depreciation and \$18.8 million of amortization of intangible assets, partially offset by the add back for non-cash charges totaling \$88.8 million, primarily driven by \$46.2 million in stock-based compensation expense, \$29.0 million of depreciation and \$18.8 million of amortization of intangible assets, partially offset by deferred taxes of \$11.5 million.

Investing Activities

Net cash used in investing activities for the year ended December 31, 2022 was \$68.0 million compared to net cash used in investing activities of \$59.4 million for the year ended December 31, 2021. The increase in net cash used from investing activities was primarily driven by the acquisition of heloo, net of cash received.

Financing Activities

Net cash used in financing activities for the year ended December 31, 2022 was \$4.0 million compared to net cash provided by financing activities of \$54.4 million for the year ended December 31, 2021. Net cash used in financing activities for the year ended December 31, 2022 consisted of payments on long-term debt, including the repayment of all outstanding borrowings under the 2019 Credit Facilities, payments to acquire shares under our share repurchase program, payments for taxes related to net share settlement of equity awards and payments for debt financing fees, mostly offset by proceeds from the 2022 Credit Facilities, borrowings from our 2019 Revolving Credit Facility and proceeds from employee stock plans. Net cash provided by financing activities for the year ended December 31, 2021 consisted of proceeds from the IPO, net of underwriters' fees, partially offset by distribution of dividends, payments on long-term debt, payments for offering costs and payments for taxes related to net share settlement of equity awards.



Contractual Obligations

Our principal commitments consist of obligations for outstanding debt and leases for our office space. The following table summarizes our contractual obligations as of December 31, 2022:

	Payments Due by Period					
(in thousands)	Total		Current		Noncurrent	
Long-term debt obligations	\$	269,325	\$	3,712	\$	265,613
Operating lease obligations		49,560		13,528		36,032
Technology solution obligations		37,954		17,042		20,912
Total	\$	356,839	\$	34,282	\$	322,557

Technology solution obligations relate mainly to third-party cloud infrastructure agreements and subscription arrangements used to facilitate our operations at the enterprise level. If we fail to meet the minimum user or license commitment during any year, we are required to pay the difference.

In addition, in the ordinary course of business, we enter into agreements of varying scope and terms pursuant to which we agree to indemnify clients, vendors and other business partners with respect to certain matters, including, but not limited to, losses arising out of breach of such agreements, cybersecurity breach, services to be provided by us or from intellectual property infringement claims made by third parties. We have not included any such indemnification provisions in the contractual obligations table above. Historically, we have not experienced significant losses on these types of indemnification obligations.

JOBS Act Accounting Election

We qualify as an emerging growth company pursuant to the provisions of the JOBS Act. The JOBS Act permits an emerging growth company like us to take advantage of an extended transition period to comply with new or revised accounting standards applicable to public companies. We have elected to use the extended transition period until we are no longer an emerging growth company or until we choose to affirmatively and irrevocably opt out of the extended transition period. As a result, our financial statements may not be comparable to companies that comply with new or revised accounting pronouncements applicable to public companies.

Critical Accounting Estimates

Our consolidated financial statements and the related notes included elsewhere in this Annual Report are prepared in accordance with accounting principles generally accepted in the United States. The preparation of these consolidated financial statements requires us to make estimates and assumptions that affect the reported amounts of assets, liabilities, revenue, costs and expenses, provision for income taxes, and related disclosures. We base our estimates on historical experience and on various other assumptions that we believe to be reasonable under the circumstances. Changes in accounting estimates are reasonably likely to occur from period to period. Accordingly, actual results could differ significantly from the estimates made by our management. We evaluate our estimates and assumptions on an ongoing basis. To the extent that there are material differences between these estimates and actual results, our future financial statement presentation, financial condition, results of operations, and cash flows will be affected.

We believe that the following critical accounting policies involve a greater degree of judgment or complexity than our other accounting policies. Accordingly, these are the policies we believe are the most critical to aid in fully understanding and evaluating our consolidated financial condition and results of operations.

Revenue Recognition

We recognize revenue as services are performed and amounts are earned. Determining the method and amount of revenue to recognize requires us, at times, to make judgments and estimates. Specifically, we apply judgments in determining whether performance obligations are satisfied over-time and the method to measure progress towards completion. Additionally, the nature of our contracts gives rise to several types of variable consideration, including estimates on collectability, discounts, and client credits. Some contracts may include incentives or penalties related to costs incurred, benefits produced or adherence to schedules that may increase the variability in service revenues and margins earned on such contracts. Our estimates are monitored over the lives of our contracts and are based on an assessment of our anticipated performance, historical experience and other information available at the time.

Goodwill Impairment

Goodwill is the amount by which the cost of the acquired net assets in a business combination exceeds the fair value of the identifiable net assets on the date of purchase. Goodwill is not amortized.



We review goodwill for impairment annually on October 1, or more frequently when events or circumstances indicate goodwill may be impaired. We may initially assess qualitative factors to determine whether the existence of events or circumstances leads to a determination that it is more-likely-than-not that the estimated fair value of a reporting unit is less than its carrying amount ("Step 0"). If determined that it is more-likely-than-not the estimated fair value of a reporting unit is less than its carrying amount, a quantitative assessment is performed ("Step 1"). Under FASB Topic ASC 350 Intangibles—Goodwill and Other, entities have an unconditional option to bypass the qualitative assessment described in the preceding sentences for any reporting unit in any period and proceed directly to performing the quantitative goodwill impairment test. An entity may resume performing the qualitative assessment in any subsequent period. We have determined that we have a single reporting unit. Historically, the fair value of our reporting unit was estimated using a combination of the income approach, using a discounted cash flow methodology, and a market approach; the determination of discounted cash flows was based on our strategic plans and market conditions. Upon completion of the IPO, a public trading market for our common stock was established and, as a result, we consider our market capitalization (calculated as total common shares outstanding multiplied by the common equity price per share, as adjusted for a control premium factor, as necessary) to represent fair value. If the fair value of the reporting unit exceeds its carrying amount, goodwill is not considered to be impaired. If the carrying amount of the reporting unit exceeds its fair value, an impairment charge is recorded in an amount equal to that excess, but not more than the carrying value of goodwill.

As of October 1, 2022 and 2021, we opted to bypass the qualitative assessment under Step 0 and proceeded directly to performing a quantitative goodwill impairment test under Step 1. As a result of the quantitative assessment, we determined that the carrying value of the reporting unit did not exceed its fair value.

Stock-based Compensation

We account for our stock-based awards in accordance with provisions of ASC 718, Compensation—Stock Compensation ("ASC 718"). For equity awards, total compensation cost is based on the grant date fair value. For liability awards, total compensation cost is based on the fair value of the award on the date the award is granted and its remeasured value at each reporting date until its settlement.

Awards granted to employees contain service, performance and market conditions that affect vesting. We use the Black-Scholes model to determine the fair value of stock options with either solely service conditions or with a combination of service and performance conditions. The assumptions used in the Black-Scholes model, other than the fair value of our common stock, are estimated as follows:

- Expected term: Estimated based on the simplified method as we do not have adequate historical data.
- Risk-free interest rate: Based on the U.S. Treasury yield curve in effect at the time of grant.
- Expected volatility: Based on the historical stock price volatility of comparable publicly-traded companies in our peer group and the implied volatility of our assets and current leverage.
- Expected dividend yield: Zero percent, as we do not anticipate paying dividends on our common stock.

Prior to the IPO, we valued our options using a combination of Monte Carlo simulation and Black-Scholes model. A Monte Carlo simulation was first used to determine the number of options eligible for vesting, then a Black-Scholes model was used to estimate the value for the vested options given the simulated scenario, with the assumption that vested options will be exercised at the mid-point from the vesting date to its maturity date. Key assumptions in performing the option valuation include the expected time to liquidity event, total equity value, value per common share, the discount for lack of marketability to be applied to the common shares, and volatility of the common shares.

For unvested awards with performance conditions, we assess the probability of attaining the performance conditions at each reporting period which requires judgment. Awards that are deemed probable of attainment are recognized in expense over the requisite service period of the grant using a graded vesting model.

Prior to the IPO, independent valuations were performed to assist management in determining the fair value of the common stock. Given the absence of an active market for our common stock prior to the IPO, the board of directors was required to estimate the fair value of our common stock at the time of each option grant based on several factors, including consideration of input from management and third-party valuations. Management considered numerous factors to determine the best estimate of the fair value of our common stock, including:

- our operating and financial performance both historical and projected;
- · current business conditions and projections;
- the likelihood of achieving a liquidity event such as an initial public offering or sale of our company;
- the lack of marketability of our shares;
- the market performance of comparable publicly traded companies and guideline transactions; and

the overall macroeconomic environment.

The value of the common shares was then used as an input to the option valuation. Upon completion of the IPO, a public trading market for our common stock was established, and as a result, it is no longer necessary for our board of directors or management to estimate the fair value of our common stock in connection with our accounting for stock-based awards, as the fair value of our common stock will be determined based on its trading price on Nasdaq.

See Note 11, "Stock-Based Compensation" in the Notes to Consolidated Financial Statements, for additional information.

Income Taxes

Income taxes are accounted for under the asset and liability method. Deferred tax assets and liabilities are recognized for the future tax consequences attributable to differences between the financial statements carrying amounts of existing assets and liabilities and their respective tax bases and operating loss and tax credit carryforwards. Deferred tax assets and liabilities are measured using enacted tax rates expected to apply to taxable income in the years in which those temporary differences are expected to be recovered or settled. The effect on deferred tax assets and liabilities of a change in tax rates is recognized in income in the period that includes the enactment date. We recognize the effect of income tax positions only if those positions are more likely than not of being sustained. Recognized income tax positions are measured at the largest amount that is greater than 50% likely of being realized. Changes in recognition or measurement are reflected in the period in which the change in judgment occurs.

Recent Accounting Pronouncements

For additional information regarding recent accounting pronouncements adopted and under evaluation, refer to Note 2, "Summary of Significant Accounting Policies" of the Notes to Consolidated Financial Statements.

Item 7A. Quantitative and Qualitative Disclosures About Market Risk

Our activities expose us to a variety of financial risks: market risk (includes foreign currency), interest rate risk and credit risk.

Foreign Currency Risk

Our exposure to market risk arises principally from exchange rate risk. Although substantially all of our revenues are denominated in U.S. dollars, a substantial portion of our expenses were incurred and paid in the Philippine peso and Indian rupee in the year ended December 31, 2022. We also incur expenses in U.S. dollars, and currencies of the other countries in which we have operations. The exchange rates among the Philippine peso and the U.S. dollar have changed substantially in recent years and may fluctuate substantially in the future.

The average exchange rate of the Philippine peso against the U.S. dollar increased from 49.27 pesos during the year ended December 31, 2021 to 54.49 pesos during the year ended December 31, 2022, representing a depreciation of the Philippine peso of 10.6%. Based upon our level of operations during the year ended December 31, 2022, and excluding any forward contract arrangements that we had in place during that period, a 10% appreciation/depreciation in the Philippine peso against the U.S. dollar would have increased or decreased our expenses incurred and paid in the Philippine peso by approximately \$36.6 million or \$30.0 million, respectively, in the year ended December 31, 2022.

The average exchange rate of the Indian rupee against the U.S. dollar increased from 73.91 rupees during the year ended December 31, 2021 to 78.51 rupees during the year ended December 31, 2022, representing a depreciation of the Indian rupee of 6.2%. Based upon our level of operations during the year ended December 31, 2022, a 10% appreciation/depreciation in the Indian rupee against the U.S. dollar would have increased or decreased our expenses incurred and paid in the Indian rupee by approximately \$7.9 million or \$6.5 million, respectively, in the year ended December 31, 2022.

In order to mitigate our exposure to foreign currency fluctuation risks and minimize the earnings and cash flow volatility associated with forecasted transactions denominated in certain foreign currencies, and economically hedge our intercompany balances and other monetary assets and liabilities denominated in currencies other than functional currencies, we enter into foreign currency forward contracts. These derivatives have not been designated as hedges under ASC Topic 815, *Derivatives and Hedging* ("ASC 815"). Changes in the fair value of these derivatives are recognized in the consolidated statements of income and are included in other expense.

For the years ended December 31, 2022 and 2021, we realized losses of \$13.3 million and \$0.4 million, respectively, resulting from the settlement of forward contracts were included within other expense (income).

For the years ended December 31, 2022 and 2021, we had outstanding forward contracts. The forward contract receivable (payable) resulting from change in fair value was recorded under prepaid expenses (accounts payable and accrued



liabilities). For the years ended December 31, 2022 and 2021, unrealized losses (gains) on the forward contracts of \$(4.6) million and \$4.6 million, respectively, were included within other expense (income).

These contracts must be settled on the day of maturity or may be canceled subject to the receipts or payments of any gains or losses, respectively, equal to the difference between the contract exchange rate and the market exchange rate on the date of cancellation. We do not enter into foreign currency forward contracts for speculative or trading purposes. These derivative instruments do not subject us to material balance sheet risk due to exchange rate movements because gains and losses on the settlement of these derivatives are intended to offset revaluation losses and gains on the assets and liabilities being hedged.

Interest Rate Risk

Our exposure to market risk is influenced by the changes in interest rates paid on any outstanding balance on our borrowings, mainly under our 2022 Credit Facilities. All of our borrowings outstanding under the 2022 Credit Facilities as of December 31, 2022 accrue interest at SOFR plus 2.25%. Our total principal balance outstanding as of December 31, 2022 was \$269.3 million. Based on the outstanding balances and interest rates under the 2022 Credit Facilities as of December 31, 2022, a hypothetical 10% increase or decrease in SOFR would cause an increase or decrease in interest expense of \$1.2 million over the next 12 months.

Credit Risk

As of December 31, 2022, we had accounts receivable, net of allowance for doubtful accounts, of \$178.7 million, of which \$54.6 million was owed by two of our clients. Collectively, these clients represented 30% of our gross accounts receivable as of December 31, 2022.

Item 8. Financial Statements and Supplementary Data

TASKUS, INC. Index to Consolidated Financial Statements

	Page(s)
Report of Independent Registered Public Accounting Firm (KPMG LLP; Los Angeles, California; PCAOB ID 185)	63
Consolidated Balance Sheets	64
Consolidated Statements of Operations	65
Consolidated Statements of Comprehensive Income (Loss)	66
Consolidated Statements of Shareholders' Equity	67
Consolidated Statements of Cash Flows	68
Notes to Consolidated Financial Statements	69

Report of Independent Registered Public Accounting Firm

To the Shareholders and Board of Directors TaskUs, Inc.:

Opinion on the Consolidated Financial Statements

We have audited the accompanying consolidated balance sheets of TaskUs, Inc. and subsidiaries (the Company) as of December 31, 2022 and 2021, the related consolidated statements of operations, comprehensive income (loss), shareholders' equity, and cash flows for each of the years in the three-year period ended December 31, 2022, and the related notes (collectively, the consolidated financial statements). In our opinion, the consolidated financial statements present fairly, in all material respects, the financial position of the Company as of December 31, 2022 and 2021, and the results of its operations and its cash flows for each of the years in the three-year period ended December 31, 2022, in conformity with U.S. generally accepted accounting principles.

Change in Accounting Principle

As discussed in Note 2 to the consolidated financial statements, the Company has changed its method of accounting for leases as of January 1, 2022 due to the adoption of Financial Accounting Standards Board's Accounting Standards Update 2016-02, Leases (Topic 842).

Basis for Opinion

These consolidated financial statements are the responsibility of the Company's management. Our responsibility is to express an opinion on these consolidated financial statements based on our audits. We are a public accounting firm registered with the Public Company Accounting Oversight Board (United States) (PCAOB) and are required to be independent with respect to the Company in accordance with the U.S. federal securities laws and the applicable rules and regulations of the Securities and Exchange Commission and the PCAOB.

We conducted our audits in accordance with the standards of the PCAOB. Those standards require that we plan and perform the audit to obtain reasonable assurance about whether the consolidated financial statements are free of material misstatement, whether due to error or fraud. The Company is not required to have, nor were we engaged to perform, an audit of its internal control over financial reporting. As part of our audits, we are required to obtain an understanding of internal control over financial reporting but not for the purpose of expressing an opinion on the effectiveness of the Company's internal control over financial reporting. Accordingly, we express no such opinion.

Our audits included performing procedures to assess the risks of material misstatement of the consolidated financial statements, whether due to error or fraud, and performing procedures that respond to those risks. Such procedures included examining, on a test basis, evidence regarding the amounts and disclosures in the consolidated financial statements. Our audits also included evaluating the accounting principles used and significant estimates made by management, as well as evaluating the overall presentation of the consolidated financial statements. We believe that our audits provide a reasonable basis for our opinion.

/s/ KPMG LLP

We have served as the Company's auditor since 2015.

Los Angeles, California March 6, 2023

TASKUS, INC. Consolidated Balance Sheets (in thousands, except share data)

		December 31, 2022		December 31, 2021	
Assets					
Current assets:					
Cash and cash equivalents	\$	133,992	\$	63,584	
Accounts receivable, net of allowance for doubtful accounts of \$3,422 and \$1,819, respectively		178,678		162,895	
Other receivables		1,383		597	
Prepaid expenses		18,993		10,939	
Income tax receivable		2,879		3,863	
Other current assets		5,500		4,428	
Total current assets		341,425		246,306	
Noncurrent assets:					
Property and equipment, net		75,053		80,046	
Operating lease right-of-use assets		41,510			
Deferred tax assets		6,165		1,441	
Intangibles		212,993		221,448	
Goodwill		217,382		195,735	
Other noncurrent assets		7,487		5,022	
Total noncurrent assets		560,590		503,692	
Total assets	\$	902,015	s	749,998	
Liabilities and Shareholders' Equity	φ	702,015	φ	715,556	
Liabilities:					
Current liabilities:					
Accounts payable and accrued liabilities	\$	37,062	¢	40,890	
	\$		3		
Accrued payroll and employee-related liabilities		48,663		36,670	
Current portion of debt		3,334 11,614		51,135	
Current portion of operating lease liabilities Current portion of income tax payable		5,730		2,416	
Deferred revenue		3,481		4,095	
Deferred rent		3,481			
Total current liabilities		100.004		735	
		109,884		135,941	
Noncurrent liabilities:					
Income tax payable		2,293		2,886	
Long-term debt		264,225		187,240	
Operating lease liabilities		32,380		_	
Deferred rent		—		2,749	
Accrued payroll and employee-related liabilities		2,818		1,813	
Deferred tax liabilities		34,514		40,235	
Other noncurrent liabilities		288		—	
Total noncurrent liabilities		336,518		234,923	
Total liabilities		446,402		370,864	
Commitments and Contingencies (See Note 10)					
Shareholders' equity:					
Class A common stock, \$0.01 par value. Authorized 2,500,000,000; 29,257,651 issued and 27,607,720 outstanding and 27,431,264 shares is and outstanding, respectively	ssued	293		275	
Class B convertible common stock, \$0.01 par value. Authorized 250,000,000; 70,032,694 and 70,032,694 shares issued and outstanding, respectively		700		700	
Additional paid-in capital		631,908		556,418	
Accumulated deficit		(135,674)		(176,096)	
Accumulated other comprehensive loss		(10,647)		(2,163)	
Treasury stock, at cost with 1,649,931 and no shares, respectively		(30,967)			
Total shareholders' equity		455,613		379,134	
Total shareholders' equity		100,010			

See accompanying notes to consolidated financial statements.

TASKUS, INC.

Consolidated Statements of Operations (in thousands, except share and per share data)

	Year ended December 31,							
Service revenue	 2022		2021	2020				
	\$ 960,489	\$	760,703	\$	478,046			
Operating expenses:								
Cost of services	558,761		431,736		270,510			
Selling, general, and administrative expense	260,003		335,312		113,519			
Depreciation	37,915		29,038		20,155			
Amortization of intangible assets	19,882		18,847		18,847			
Loss on disposal of assets	31		52		1,116			
Contingent consideration	—		—		3,570			
Total operating expenses	876,592		814,985		427,717			
Operating income (loss)	83,897		(54,282)		50,329			
Other expense (income)	7,443		177		(1,572)			
Financing expenses	11,921		6,504		7,482			
Income (loss) before income taxes	 64,533		(60,963)		44,419			
Provision for (benefit from) income taxes	24,111		(2,265)		9,886			
Net income (loss)	\$ 40,422	\$	(58,698)	\$	34,533			
Net income (loss) per common share:								
Basic	\$ 0.41	\$	(0.62)	\$	0.38			
Diluted	\$ 0.39	\$	(0.62)	\$	0.38			
Weighted-average number of common shares outstanding:								
Basic	97,815,679		94,832,137		91,737,020			
Diluted	102,603,179		94,832,137		91,737,020			

See accompanying notes to consolidated financial statements.

TASKUS, INC. Consolidated Statements of Comprehensive Income (Loss) (in thousands)

	Year ended December 31,					
	2022		2021		2020	
Net income (loss)	\$	40,422	\$	(58,698)	\$	34,533
Retirement benefit reserves		(98)		(55)		329
Foreign currency translation adjustments		(8,386)		(5,524)		2,775
Comprehensive income (loss)	\$	31,938	\$	(64,277)	\$	37,637

See accompanying notes to consolidated financial statements.

TASKUS, INC. Consolidated Statements of Shareholders' Equity (in thousands, except share data)

	Ca	apital stoc	and additiona	al paid-in	capit	tal			Accumulated					
	Class A com	mon stock	Class B con common			Additional	А	ccumulated	other	Treasu	iry sto	ock	Total shareholders'	
	Shares	Amount	Shares	Amount	pa	aid-in capital		deficit	income (loss)	r Treasury stock Amount gloss) Shares Amount share 312 - \$ - - - - - 3,104 - - - 3,416 - \$ - - - - -<	equity			
Balance as of December 31, 2019		\$ —	91,737,020	\$ 917	\$	398,202	\$	(101,931)	\$ 312	—	\$	—	\$ 297,500	
Net income	—	—	—	_		—		34,533	—	_		—	34,533	
Other comprehensive income	_	_	—	—		—			3,104	_		—	3,104	
Balance as of December 31, 2020		\$	91,737,020	\$ 917	\$	398,202	\$	(67,398)	\$ 3,416	_	\$		\$ 335,137	
Issuance of common stock in the initial public offering, net of offering costs	5,553,154	56	_	_		116,636		_	_	_		_	116,692	
Conversion of common stock	21,704,326	217	(21,704,326)	(217))	—		_		_		—	—	
Issuance of common stock for settlement of equity awards	275,588	3	_	_		(3)		_	_	_		_	_	
Shares withheld related to net share settlement	(101,804)	(1)	—			(4,606)		—	—	_		—	(4,607)	
Stock-based compensation expense	_	—	—	_		46,189		—	_	_		_	46,189	
Distribution of dividends (\$0.55 per share)	—	—	—	_		-		(50,000)	—	-		—	(50,000)	
Net loss	_	_	_	—		_		(58,698)	_	_		—	(58,698)	
Other comprehensive loss		—	—	—		_			(5,579)	—		—	(5,579)	
Balance as of December 31, 2021	27,431,264	\$ 275	70,032,694	\$ 700	\$	556,418	\$	(176,096)	\$ (2,163)		\$		\$ 379,134	
Issuance of common stock for settlement of equity awards	1,819,740	18	_	_		3,460		_	_	_		_	3,478	
Shares withheld related to net share settlement	(193,456)	(2)	—	_		(4,143)		—	_	_		_	(4,145)	
Shares issued in acquisition of heloo	200,103	2	—			7,194		—	—	_		—	7,196	
Purchase of treasury stock	_	—	—	_		—		—	_	1,649,931		(30,967)	(30,967)	
Stock-based compensation expense	_	—	—			68,979		—	—	_		—	68,979	
Net income	_	—	—	—		—		40,422	—	_		—	40,422	
Other comprehensive loss			_						(8,484)	_		_	(8,484)	
Balance as of December 31, 2022	29,257,651	\$ 293	70,032,694	\$ 700	\$	631,908	\$	(135,674)	\$ (10,647)	1,649,931	\$	(30,967)	\$ 455,613	

See accompanying notes to consolidated financial statements.

67

TASKUS, INC. Consolidated Statements of Cash Flows (in thousands)

		2022	:	2021	2020
Cash flows from operating activities:					
Net income (loss)	\$	40,422	\$	(58,698)	\$ 34,533
Adjustments to reconcile net income (loss) to net cash provided by (used in) operating activities:					
Depreciation		37,915		29,038	20,149
Amortization of intangibles		19,882		18,847	18,847
Amortization of debt financing fees		569		526	457
Loss on disposal of assets		31		52	1,116
Provision for losses on accounts receivable		1,746		1,058	2,227
Unrealized foreign exchange losses (gains) on forward contracts		(4,589)		4,573	84
Deferred taxes		(11,755)		(11,477)	(6,496)
Stock-based compensation expense		68,979		46,189	—
Changes in operating assets and liabilities:					
Accounts receivable		(15,052)		(76,203)	(32,006)
Other receivables, prepaid expenses, and other current assets		(7,131)		(8,611)	(3,768)
Operating lease right-of-use assets		12,726		—	—
Other noncurrent assets		(1,240)		(2,380)	(67)
Accounts payable and accrued liabilities		1,822		4,493	13,535
Accrued payroll and employee-related liabilities		13,589		16,450	6,669
Operating lease liabilities and deferred rent		(12,391)		1,195	(391)
Income tax payable		3,826		1,013	1,381
Deferred revenue		(623)		1,261	2,603
Other noncurrent liabilities		(1,631)			
Net cash provided by (used in) operating activities		147,095		(32,674)	 58,873
Cash flows from investing activities:				<u> </u>	
Purchase of property and equipment		(43,758)		(59,363)	(28,883)
Acquisition, net of cash acquired		(23,235)		(*,,***)	(
Investment in loan receivable		(1,000)		_	_
Net cash used in investing activities		(67,993)		(59,363)	 (28,883)
Cash flows from financing activities:			-		
Proceeds from borrowings, Revolving credit facility		32,500		_	39,878
Proceeds from long-term debt		270,000		_	_
Payments on long-term debt		(273,080)		(6,563)	(2,888)
Payments for debt financing fees		(1,821)		(340)	_
Proceeds from issuance of common stock, net of underwriters' fees		_		120,698	_
Proceeds from employee stock plans		3,478		—	_
Payments for offering costs		—		(4,798)	_
Payments for taxes related to net share settlement		(4,145)		(4,607)	_
Payments for treasury stock purchases		(30,967)		_	
Distribution of dividends		_		(50,000)	 —
Net cash provided by (used in) financing activities		(4,035)		54,390	36,990
Increase (decrease) in cash and cash equivalents		75,067		(37,647)	66,980
Effect of exchange rate changes on cash		(4,659)		(6,497)	3,207
Cash and cash equivalents at beginning of period		63,584		107,728	37,541
Cash and cash equivalents at end of period	\$	133,992	\$	63,584	\$ 107,728
Supplemental cash flow information:					
Cash paid for interest	\$	9,952		5,907	6,957
Cash paid for taxes, net of refunds	\$	31,805	\$	7,487	\$ 15,519
Noncash operating, investing and financing activities:					
Accrued capital expenditures	\$	3,108	\$	7,817	\$ 10,953
Noncash reclass for customer-billed equipment	\$	_	\$	1,874	\$

See accompanying notes to consolidated financial statements.

TASKUS, INC. Notes to Consolidated Financial Statements

1. Description of Business and Organization

TaskUs, Inc. (formerly known as TU TopCo, Inc.) ("TaskUs" and, together with its subsidiaries, the "Company," "we," "us" or "our") was formed by investment funds affiliated with Blackstone Inc. ("Blackstone") as a vehicle for the acquisition of TaskUs Holdings, Inc. (formerly known as TaskUs, Inc.) ("TaskUs Holdings") on October 1, 2018 (the "Blackstone Acquisition"). Prior to the Blackstone Acquisition, TaskUs had no operations and TaskUs Holdings operated as a standalone entity. TaskUs, Inc. was incorporated in Delaware in July 2018, and is headquartered in New Braunfels, Texas.

The Company is a provider of outsourced digital services and next-generation customer experience to the world's most innovative companies, helping its clients represent, protect and grow their brands. The Company's global, omni-channel delivery model is focused on providing its clients three key services - Digital Customer Experience, Trust and Safety (formerly known as Content Security) and Artificial Intelligence ("AI") Services (formerly known as AI Operations). The Company has designed its platform to enable it to rapidly scale and benefit from its clients' growth. Through its agile and responsive operational model, the Company delivers services from multiple delivery sites that span globally from the United States, Philippines, India and other parts of the world.

The Company's major service offerings are described in more detail below:

- Digital Customer Experience: Principally consists of omni-channel customer care services, primarily delivered through digital (non-voice) channels.
- Trust and Safety: Principally consists of review and disposition of user and advertiser generated visual, text and audio content for purposes which include removal or labeling of policy violating, offensive or misleading content. Also included in this area are our offerings for risk management, compliance, identity management and fraud.
- *AI Services*: Principally consists of high-quality data labeling services, annotation, context relevance and transcription services performed for the purpose of training and tuning machine learning algorithms, enabling them to develop cutting-edge AI systems.

2. Summary of Significant Accounting Policies

(a) Basis of Presentation

The accounting and reporting policies of the Company are in accordance with accounting principles generally accepted in the United States of America ("US GAAP").

The acquisition of Parsec d.o.o. and Q Experience d.o.o. (collectively, "heloo") was completed on April 15, 2022; therefore, the Company's consolidated financial statements only include heloo's results since April 15, 2022.

The accompanying financial statements and related notes to the financial statements give retroactive effect to the stock split for all periods presented. See Note 13, "Shareholders' Equity" for additional information.

The Company has made certain reclassifications to prior period consolidated financial statements to conform to current period presentation. India, which was previously included in Rest of World, is now reported separately within revenue disaggregation by geographical location and property and equipment by geographic location.

(b) Use of Estimates

The preparation of consolidated financial statements in conformity with US GAAP requires management to make estimates and assumptions that affect the reported amounts of assets and liabilities and disclosure of contingent assets and liabilities at the date of the consolidated financial statements and the reported amounts of revenue and expenses during the reporting period. Actual results could differ from those estimates. Significant items subject to such estimates and assumptions include the determination of useful lives and impairment of fixed assets; allowances for doubtful accounts and other receivables; the valuation of deferred tax assets; the measurement of lease liabilities and right-of-use assets; valuation of forward contracts; valuation of stock-based compensation; valuation of acquired intangible assets and goodwill, as well as related impairment assessments, and reserves for income tax uncertainties and other contingencies.

(c) Principles of consolidation

The accompanying consolidated financial statements include the accounts of the Company and its wholly owned subsidiaries. All significant intercompany balances and transactions have been eliminated in consolidation. The Company has no involvement with variable interest entities.



(d) Segments

Operating segments are components of a company for which separate financial information is available that is evaluated regularly by the chief operating decision-maker ("CODM") in deciding on how to allocate resources and in assessing performance. The Company's CODM is the chief executive officer ("CEO"). The CEO reviews financial information presented on an entity level basis for purposes of making operating decisions and assessing financial performance. Therefore, the Company has determined that it operates in a single operating and reportable segment.

(e) Concentration Risk

Most of the Company's customers are located in the United States. Customers outside of the United States are concentrated in Europe.

For the years ended December 31, 2022, 2021 and 2020, the following customers represented greater than 10% of the Company's service revenue:

	Service revenue percentage								
-	Year ended December 31,								
Customer	2022	2021	2020						
А	22 %	27 %	32 %						
В	Less than 10%	11 %	12 %						

For the years ended December 31, 2022 and 2021, the following customers represented greater than 10% of the Company's accounts receivable:

	Accounts receiva	ble percentage
Customer	December 31, 2022	December 31, 2021
А	17 %	22 %
В	13 %	12 %

The Company's principal operations, including the majority of its employees and the fixed assets owned by its wholly owned subsidiaries, are located in the Philippines.

(f) Business Combinations

The Company accounts for business combinations in accordance with Accounting Standards Codification ("ASC") Topic 805, Business Combinations. The purchase price of the acquisition is allocated to the tangible and intangible assets acquired and liabilities assumed based on their estimated fair values at the acquisition date. The excess of the purchase price over those fair values is recorded as goodwill. Determining the fair value of assets acquired and liabilities assumed requires management's judgment and often involves the use of significant estimates and assumptions, including assumptions with respect to future cash inflows and outflows, discount rates, asset lives and market multiples, among other items.

During the measurement period, which may be up to one year from the acquisition date, the Company may record adjustments to the assets acquired and liabilities assumed with the corresponding offset to goodwill. Upon the conclusion of the measurement period or final determination of the values of assets acquired or liabilities assumed, whichever comes first, any subsequent adjustments are recorded in the consolidated statements of operations.

(g) Leases

At inception of a contract, the Company determines whether an arrangement is, or contains, a lease based on the substance of the arrangement. In determining whether a contract contains a lease, we consider whether (1) we have the right to obtain substantially all of the economic benefits from the use of the asset throughout the term of the contract, (2) we have the right to direct how and for what purpose the asset is used throughout the term of the contract and (3) we have the right to operate the asset throughout the term of the contract without the lessor having the right to change the terms of the contract. If a lease is identified, the Company determines whether it should be classified as an operating or finance lease at commencement.

The Company has various leases for office spaces under operating lease agreements which have a range of expiration dates from one to ten years, and often include a renewal option for an additional term. Lease terms include the base, non-cancelable lease term, and any options to extend or terminate the lease when it is reasonably certain at commencement that the Company will exercise such options.

Right-of-use ("ROU") lease assets represent the Company's right to use an underlying asset for the lease term and may include any advance lease payments made. ROU lease liabilities represent our obligation to make lease payments arising from the contractual terms of the lease. ROU lease assets and lease liabilities are recognized at the commencement of the lease and



are calculated using the present value of lease payments over the lease term. Typically, lease agreements do not provide sufficient detail to arrive at an implicit interest rate. Therefore, the Company uses its estimated incremental borrowing rates ("IBR") based on information available at the commencement date of the lease to calculate the present value of the lease payments. In estimating its IBR, the Company considers it credit rating, the lease term, the currency of the lease payments and market rates of comparable collateralized borrowings for similar terms.

The Company remeasures its lease liability and related ROU lease asset upon the occurrence of the following: lease modifications not accounted for as a separate contract; a triggering event that changes the certainty of the Company exercising an option to renew or terminate the lease, or purchase the underlying asset; or the resolution of a contingency upon which any variable lease payments are based such that those payments become fixed.

(h) Translation of Non-U.S. Currency Amounts

The Company is subject to foreign currency exposure due to its principal operations being located in the Philippines and operations in various other international locations. Assets and liabilities of non-U.S. subsidiaries whose functional currency is not the U.S. dollar are translated into U.S. Dollars at fiscal yearend exchange rates. Revenue and expense items are translated at weighted average foreign currency exchange rates prevailing during the fiscal year. Translation adjustments are included in other comprehensive income (loss). Realized and unrealized gains and losses arising from foreign currency transactions are recognized in other expense (income). For the years ended December 31, 2022, 2021 and 2020, realized and unrealized foreign currency losses (gains) were \$(0.8) million, \$(4.2) million and \$3.5 million, respectively.

(i) Cash and Cash Equivalents

Cash and cash equivalents consist of cash on deposit with banks and highly liquid investments with maturities of 90 days or less from the date of purchase.

(j) Accounts Receivable

Accounts receivable are recorded as revenue and are recognized in accordance with the Company's revenue recognition policy and bear interest. Most of our clients pay timely, which results in little to no interest. The Company maintains an allowance for doubtful accounts for estimated losses inherent in its accounts receivable portfolio. In establishing the required allowance, management considers historical losses adjusted to take into account current market conditions and customers' financial condition, the amount of receivables in dispute, and the current receivables aging and current payment patterns. The Company reviews its allowance for doubtful accounts monthly. Past-due balances over 30 days and over a specified amount are reviewed individually for collectability. Account balances are charged off against the allowance after all means of collection have been exhausted and the potential for recovery is considered remote.

(k) Debt Financing Fees

Debt financing fees include costs incurred in connection with obtaining debt financing and are amortized using the straight-line method over the term of the related credit agreement. Straight line amortization approximates amortization under the effective interest method. The amortization is included in financing expenses in the consolidated statements of operations. On the consolidated balance sheets, the debt financing fees related to the term loan and revolver loan are classified as a discount against the associated debt. In instances when the revolver loan is undrawn, associated debt financing fees are included in other noncurrent assets.

(1) Derivative Instruments and Hedging Activities

ASC Topic 815, *Derivatives and Hedging*, establishes accounting and reporting standards for derivative instruments, including certain derivative instruments embedded in other contracts, and hedging activities. It requires the recognition of all derivative instruments as assets or liabilities on the Company's consolidated balance sheets and measurement of those instruments at fair value. The accounting treatment of changes in fair value is dependent upon whether or not a derivative instrument is designated as a hedge and if so, the type of hedge. Gains and losses on derivative instruments not designated as hedges are included in earnings. The resulting cash flows are reported as cash from operating activities. As of December 31, 2022, the Company was a party to non-deliverable foreign currency forward contract arrangements with two commercial banks which were not designated as hedges.

(m) Revenue Recognition

The Company recognizes revenue from its services in accordance with Financial Accounting Standards Board ("FASB") ASC Topic 606, *Revenue from Contracts with Customers* ("ASC 606"). Under ASC 606, the Company recognizes revenues for services for which control has transferred to customers in an amount that reflects the consideration to which the Company expects to be entitled in exchange for those services. To determine revenue recognition for arrangements that are determined to be within the scope of ASC 606, the Company performs the following five steps: (i) identify the contract(s) with the customer; (ii) identify the performance obligations in the contract; (iii) determine the transaction price; (iv) allocate the transaction price



to the performance obligations in the contract; and (v) recognize revenue when (or as) the entity satisfies its performance obligations.

The Company accounts for a contract with a customer when the contract is legally enforceable and when collectability is probable. The Company has executed contracts with customers which detail, among others, the contract terms, obligations and rights of both parties and payment terms. Certain of the Company's contracts include termination clauses, which the Company evaluates when determining the contract term (generally one to three years) over which the parties have enforceable rights and obligations. A performance obligation is the unit of account under ASC 606 and represents the distinct services that are promised to the customer. Performance obligations are identified when the contract is created and based on agreed terms and business practices. The transaction price reflects the amount the Company expects to receive in exchange for services to the customer. The expected dollar amount is allocated to each performance obligation based on the standalone selling price agreed with the customer. The Company determines the standalone selling price based on the overall pricing objectives, taking into consideration market conditions, cost of performance obligations, and other factors including geographic locations. The Company's performance obligations are related to providing services to its customers and its customers simultaneously receive and consume the benefits of those services. Therefore, revenue is recognized over time as performance obligations are satisfied and we have a "right to invoice." We do not allocate transaction price to unsatisfied performance obligations.

Certain of the Company's contracts include clauses which guarantee that the services provided satisfy certain performance indicators. These performance guarantees do not create a performance obligation. The Company records a liability at the time payment under such clauses is both probable and reasonably estimable. Payments under performance guarantees were immaterial for the years ended December 31, 2022, 2021 and 2020.

Differences in timing between the delivery of services, billings, and receipt of payment from customers can result in the recognition of certain contract assets and contract liabilities. Revenue recognized in excess of billings is recorded as accrued revenue, and is reported under accounts receivable, net of allowance for doubtful accounts on the consolidated balance sheet. Billings in excess of revenue recognized is recorded as deferred revenue until revenue recognition criteria are met. Client prepayments (even if nonrefundable) are recorded as deferred revenue on the consolidated balance sheet and recognized over future periods as services are delivered or performed.

ASC 340-40, Other Assets and Deferred Costs—Contracts with customers ("ASC 340"), provides guidance for incremental costs of obtaining a contract with a customer or costs incurred in fulfilling a contract with a customer. Incremental costs to obtain a contract with a customer are required to be capitalized if an entity expects to recover those costs. Signing commissions that are paid to sales employees are considered incremental costs of obtaining a contract with a customer. These commissions are deferred and then amortized on a straight-line basis over the contract period, which is typically one year. Amortization expense is included in selling, general and administrative expense on the consolidated statements of income. The Company determines the period of benefit by taking into consideration its customer contracts, its technology, and other factors. Commissions paid to non-sales staff are also required to be capitalized if directly attributable to, and incremental from, obtaining a contract.

(n) Advertising Expense

Advertising costs are expensed as incurred and are included in selling, general, and administrative expense in the accompanying consolidated statements of operations. Advertising expense for the years ended December 31, 2022, 2021 and 2020 was \$2.0 million, \$1.9 million and \$1.3 million, respectively.

(o) Property and Equipment

Property and equipment are stated at cost less accumulated depreciation and amortization and any impairment in value. The cost of an asset comprises its purchase price and costs directly attributable to bringing the asset to working condition for its intended use. Expenditures for additions, major improvements, and renewals are capitalized, while expenditures for repairs and maintenance are charged to expense as incurred. Depreciation is computed on the straight-line basis over the estimated useful life of the Company's assets, generally three to five years or, for leasehold improvements, over five years or the remaining term of the lease, whichever is shorter. Construction in process represents property under construction and is stated at cost. This includes costs of construction and other direct costs. The account is not depreciated until such time that the assets are completed and available for use. Fully depreciated assets are retained in the accounts until they are no longer in use and no further depreciation is recognized upon disposal or when no future economic benefits are expected to arise from the continued use of the asset. Any gain or loss arising on derecognizion of the asset (calculated as the difference between the net disposal proceeds and the carrying amount of the item) is included in profit or loss in the period the item is derecognized.

During the year ended December 31, 2020, management conducted a review of the Company's assets due to the shift in its operating model in response to the COVID-19 pandemic. As a result of this review, the Company extended the useful lives



of leasehold improvements from three years to the shorter of five years or lease term, considering the Company's future use of the underlying real estate to which the leasehold improvements relate. The impact of this change in estimate for the year ended December 31, 2020 was a net increase of \$2.5 million and \$1.9 million in operating income and net increase of \$0.02 per share in earnings per share on a basic and diluted basis.

Long-lived assets, such as property and equipment, are reviewed for impairment whenever events or changes in circumstances indicate that the carrying amount of an asset may not be recoverable. Long-lived assets are grouped for recognition and measurement of impairment at the lowest level for which identifiable cash flows are largely independent of the cash flows of other assets. If circumstances require a long-lived asset or asset group be tested for possible impairment, the Company first compares undiscounted cash flows expected to be generated by that asset or asset group to its carrying amount. If the carrying amount of the long-lived asset or asset group is not recoverable on an undiscounted cash flow basis, an impairment is recognized to the extent that the carrying amount exceeds its fair value.

Fair value is determined through various valuation techniques, including discounted cash flow models, quoted market values, and third-party independent appraisals, as considered necessary. During the years ended December 31, 2022, 2021 and 2020, no impairment charges were recorded.

(p) Intangibles

Intangible assets consist of finite-lived intangible assets acquired through the Company's business combinations. Such amounts are initially recorded at fair value and subsequently amortized over their useful lives using the straight-line method, which reflects the pattern of benefit, and assumes no residual value.

Finite-lived intangibles are reviewed for impairment whenever events or changes in circumstances indicate that the carrying amount of an asset may not be recoverable. Finite-lived intangibles are grouped for recognition and measurement of impairment at the lowest level for which identifiable cash flows are largely independent of the cash flows of other assets. If circumstances require an asset group be tested for possible impairment, the Company first compares undiscounted cash flows expected to be generated by that asset group to its carrying amount. If the carrying amount of the asset group is not recoverable on an undiscounted cash flow basis, an impairment is recognized to the extent that the carrying amount exceeds its fair value. Fair value is determined through various valuation techniques, including discounted cash flow models, quoted market values, and third-party independent appraisals, as considered necessary. During the years ended December 31, 2022, 2021 and 2020, no impairment charges were recorded.

(q) Goodwill

Goodwill is the amount by which the cost of the acquired net assets in a business combination exceeds the fair value of the identifiable net assets on the date of purchase. Goodwill is not amortized.

The Company reviews goodwill for impairment annually on October 1, or more frequently when events or circumstances indicate goodwill may be impaired. Management may initially assess qualitative factors to determine whether the existence of events or circumstances leads to a determination that it is more-likely-than-not that the estimated fair value of a reporting unit is less than its carrying amount, a quantitative assessment is performed ("Step 0"). If determined that it is more-likely-than-not the estimated fair value of a reporting unit is less than its carrying amount, a quantitative assessment is performed ("Step 1"). Under FASB Topic ASC 350 *Intangibles —Goodwill and Other*, entities have an unconditional option to bypass the qualitative assessment described in the preceding sentences for any reporting unit in any period and proceed directly to performing the quantitative goodwill impairment test. An entity may resume performing the qualitative assessment in any subsequent period. We have determined that we have a single reporting unit. Historically, the fair value of our reporting unit was estimated using a combination of the income approach, using a discounted cash flow methodology, and a market approach; the determination of discounted cash flows was based on the Company's strategic plans and market conditions. Upon completion of the IPO, a public trading market for our common stock was established and, as a result, we consider our market capitalization (calculated as total common shares outstanding multiplied by the common equity price per share, as adjusted for a control premium factor, as necessary) to represent fair value. If the fair value, an impairment charge is recorded in an amount equal to that excess, but not more than the carrying amount of the reporting unit exceeds its fair value, an impairment charge is recorded in an amount equal to that excess, but not more than the carrying value of goodwill.

As of October 1, 2022, 2021 and 2020, we opted to bypass the qualitative assessment under Step 0 and proceeded directly to performing a quantitative goodwill impairment test under Step 1. As a result of the quantitative assessment, we determined that the carrying value of the reporting unit did not exceed its fair value.

(r) Other Assets

Other current assets and other noncurrent assets consist primarily of refundable security deposits, goods and services taxes, implementation costs capitalized for hosting arrangements, deferred financing costs on the undrawn revolver loan and loan receivable.



(s) Share Repurchases

The Company records its repurchases of Class A common stock at cost, including direct and incremental costs, as treasury stock within shareholders' equity on the consolidated balance sheet.

(t) Share-based Compensation

The Company accounts for its stock-based awards in accordance with provisions of ASC 718, *Compensation - Stock Compensation* ("ASC 718"). For equity awards total compensation cost is based on the grant date fair value. For liability awards, total compensation cost is based on the fair value of the award on the date the award is granted and is remeasured at each reporting date until settlement.

Awards to employees contain service, performance and market conditions that affect vesting. The Company recognizes expense over the requisite service period using a graded vesting model. For unvested awards with performance conditions, the Company assesses the probability of attaining the performance conditions at each reporting period. Awards that are deemed probable of attainment are recognized in expense over the requisite service period. The Company accounts for forfeitures as they occur.

(u) Employee Benefits

Retirement benefit reserves represent the cumulative amount of remeasurement of the defined benefit liability arising from actuarial gains and losses due to experience and demographic assumptions.

The Company also sponsors a 401(k) retirement plan in the U.S. whereby contributions made by eligible employees to the 401(k) are matched by the Company up to 4.0% of compensation. Employer 401(k) expense is the amount of matching contributions and is recognized in expense. Expense recognized for the years ended December 31, 2022, 2021 and 2020 was \$2.0 million, \$1.7 million and \$0.9 million, respectively.

(v) Commitments and Contingencies

Liabilities for loss contingencies arising from claims, assessments, litigation, fines and penalties, and other sources are recorded when it is probable that a liability has been incurred and the amount can be reasonably estimated. Legal costs incurred in connection with loss contingencies are expensed as incurred.

(w) Earnings per share

The computation of basic net income per share of common stock ("EPS") is based on the weighted average number of shares that were outstanding during the period, including shares of common stock that are issuable at the end of the reporting period. The computation of diluted EPS is based on the number of basic weighted-average number of shares outstanding plus the weighted-average number of common shares that would be issued assuming the exercise of all potentially dilutive common stock equivalents. Common stock equivalents consist of shares issuable upon the exercise of stock options and vesting of RSUs and PSUs.

(x) Income Taxes

Current tax liabilities and assets are recognized for the estimated taxes payable or refundable, respectively, on the tax returns for the current year. Deferred tax assets and liabilities are recognized for the future tax consequences attributable to differences between the financial statement carrying amounts of existing assets and liabilities and their respective tax bases. Deferred tax assets and liabilities are measured using enacted tax rates expected to apply to taxable income in the years in which those temporary differences are expected to be recovered or settled. The carrying value of the Company's net deferred tax assets is based on whether it is more likely than not that the Company will generate sufficient future taxable income to realize the deferred tax assets. A valuation allowance is established for deferred tax assets, which the Company does not believe meet the "more likely than not" threshold. The Company's judgments regarding future taxable income may change over time due to changes in market conditions, changes in tax laws, tax planning strategies, or other factors. If the Company's assumptions and, consequently, its estimates, change in the future, the valuation allowance may materially increase or decrease, resulting in a decrease or increase, respectively, in income tax benefit and the related impact on the Company's reported net income.

The Company utilizes a two-step approach to recognizing and measuring uncertain tax positions. The first step is to evaluate the tax position for recognition by determining whether the weight of available evidence indicates it is more likely than not that the position will be sustained on audit, including resolution of related appeals or litigation processes, if any. The second step is to measure the tax benefit as the largest amount which is more than 50 percent likely of being realized and effectively settled. The Company considers many factors when evaluating and estimating its tax positions and tax benefits, which may require periodic adjustments, and that may not accurately forecast actual outcomes. The Company recognizes interest and penalties accrued related to unrecognized tax benefits as additional income taxes.



(y) Recent Accounting Pronouncements

The Company currently qualifies as an "emerging growth company" under the Jumpstart Our Business Startups Act of 2012 (the "JOBS Act"). Accordingly, the Company is provided the option to adopt new or revised accounting guidance either (i) within the same periods as those otherwise applicable to non-emerging growth companies or (ii) within the same time periods as private companies. The Company has elected to adopt new or revised accounting guidance within the same time period as private companies.

Recently adopted accounting pronouncements

In February 2016, the FASB issued Accounting Standards Update ("ASU") 2016-02, Leases (Topic 842), which supersedes ASC 840, Leases. The Company adopted this standard in the second quarter of 2022, effective as of January 1, 2022, using the modified retrospective method and the effective date as the date of initial application. The Company recorded right-of-use assets of \$45.8 million and lease liabilities of \$48.5 million, respectively, to the consolidated balance sheet. The Company elected the "package of practical expedients," which permits the Company not to reassess under Topic 842 any prior conclusions about lease identification, lease classification and initial direct costs. The Company did not apply the short-term lease exception and will therefore recognize a right-of-use asset and lease liability for all leases. The adoption of the lease standard did not have a material impact on the Company's consolidated statement of operations nor on its consolidated cash flows statements.

In October 2021, the FASB issued ASU No. 2021-08, Business Combinations (Topic 805): Accounting for Contract Assets and Contract Liabilities from Contracts with Customers. ASU 2021-08 requires the company acquiring contract assets and contract liabilities obtained in a business combination to recognize and measure them in accordance with ASC 606, Revenue from Contracts with Customers. At the acquisition date, the company acquiring the business should record related revenue, as if it had originated the contract. Before the update such amounts were recognized by the acquiring company at fair value. The amendments in this update are effective for fiscal years beginning after December 15, 2022, including interim periods within those fiscal years. Early adoption is permitted, including in interim periods, for any financial statements that have not yet been issued. The Company early adopted ASU 2021-08 as of April 1, 2022.

Recently issued accounting pronouncements

In June 2016, the FASB issued ASU 2016-13, Financial Instruments—Credit Losses (Topic 326): Measurement of Credit Losses on Financial Instruments. The revised standard relates to measurement of credit losses on financial instruments, and requires financial assets measured at amortized cost to be presented at the net amount expected to be collected. The guidance replaces the incurred loss model with an expected loss model referred to as current expected credit loss (CECL). The CECL model requires us to measure lifetime expected credit losses for financial instruments held at the reporting date using historical experience, current conditions and reasonable supportable forecasts. The guidance expands the disclosure requirements regarding an entity's assumptions, models, and methods for estimating credit losses and requires new disclosures of the amortized cost balance for each class of financial asset by credit quality indicator, disaggregated by the year of origination. This ASU will be effective for the Company beginning in fiscal year 2023 with early adoption permitted. The Company does not expect the adoption of ASU 2016-13 to have a material impact on the Company's consolidated financial statements.

3. Business Combination

On April 15, 2022 (the "Closing Date"), the Company completed the acquisition of 100% of the equity interests of heloo, a Croatia-based Digital Customer Experience solutions provider to European technology companies supporting 20 languages across seven additional Eastern European countries, including Bosnia, Serbia, and Slovenia. The Company believes this acquisition will be complementary to the Company's growth strategy by expanding its global delivery footprint with a suite of multi-lingual, cost-competitive Digital Customer Experience services.

The acquisition date fair value of the consideration transferred was \$35.4 million, consisting of the following:

(in thousands)	
Cash consideration ⁽¹⁾	\$ 26,006
Holdback cash consideration ⁽²⁾	2,164
Equity consideration ⁽³⁾	7,196
Total consideration	\$ 35,366

(1) Represents cash consideration paid to the sellers to complete the acquisition.

Represents consideration, which was retained by the Company as security to satisfy sellers' obligations for potential future contractual claims arising under the terms of the purchase agreement; provided that the amount of the holdback shall not serve as any limitation on the indemnification obligations of the sellers under the purchase agreement. The holdback is payable to the sellers, net of any such claims, 18 months after the Closing Date except for a portion of the holdback related to potential tax claims, which is payable three years after the Closing Date, net of any tax claims.
 Comprised of 200,103 shares of the Company's Class A common stock issued in relation to this acquisition. The fair value was determined on the basis of the closing market price of the Company's Class A common stock on the acquisition date.

The following table summarizes the fair values of assets acquired and liabilities assumed as of the date of acquisition:

Intangibles Goodwill	Preliminary	surement Period Adjustments	Final		
Cash and cash equivalents	\$ 2,771	\$ 	\$	2,771	
Intangibles	11,198	_		11,198	
Goodwill	21,582	326		21,908	
Other assets acquired	3,947	(326)		3,621	
Total assets	\$ 39,498	\$ _	\$	39,498	
Total liabilities assumed	\$ 4,132	\$ _	\$	4,132	
Net assets acquired	\$ 35,366	\$ —	\$	35,366	

The goodwill is derived from anticipated operational synergies and assembled workforce. None of the goodwill recorded is deductible for tax purposes.

The purchase price allocation includes \$11.2 million of acquired identifiable intangible assets, consisting of the following:

(in thousands, except useful lives)	Estimated F	air Value	Estimated Useful Life in Years
Customer relationships	\$	10,872	10
Trade name		326	2
Total	\$	11,198	

The fair values of the identifiable intangible assets have been estimated using the excess earnings and relief-from-royalty methods. The intangible assets are being amortized over their estimated useful lives on a straight-line basis that reflects the economic benefit of the assets. The determination of the useful lives is based upon various industry studies, historical acquisition experience, economic factors, and future forecasted cash flows of the Company following the acquisition of heloo.

Subject to heloo's EBITDA (as defined in the share purchase agreement for the acquisition) margin exceeding a minimum level, the former shareholders of heloo are eligible to receive contingent earn-out payments not to exceed \notin 20.0 million, based on a multiple of EBITDA in excess of certain prescribed EBITDA targets outlined in the purchase agreement during each of the one year periods beginning May 1, 2022 and May 1, 2023, which are payable after the first and second anniversaries from the Closing Date, respectively. The fair value of contingent earn-out payments was determined to be \$14.9 million and \$7.7 million as of December 31, 2022 and the acquisition date, respectively, based on a Monte Carlo simulation model, utilizing a discounted payout analysis based on probabilities and timing of achieving the prescribed targets. Since these payments are contingent on future service conditions, they will be recognized as compensation expense ratably over the required service period. For the year ended December 31, 2022, the Company recognized \$9.7 million in compensation expense related to the contingent earn-out payments included in selling, general, and administrative expenses.

During the year ended December 31, 2022, the Company recognized \$0.6 million of costs, including legal, professional, and other fees related to the acquisition, included in selling, general, and administrative expenses on the statements of operations. The results of operations and the fair values of the assets acquired and liabilities assumed have been included in the financial statements from the date of acquisition. This acquisition was not material to the Company's consolidated financial statements for the current periods presented. Supplemental pro forma financial information has not been provided as the historical results of heloo were not material to the Company.

4. Revenue from Contracts with Customers

Disaggregation of Revenue

The Company's revenues are derived from contracts with customers related to business outsourcing services that it provides. The following table presents the breakdown of the Company's revenues by service offering:

	Year ended December 31,										
(in thousands)		2022		2021	2020						
Digital Customer Experience	\$	637,587	\$	486,679	\$	300,424					
Trust and Safety		178,409		169,080		127,657					
AI Services		144,493		104,944		49,965					
Service revenue	\$	960,489	\$	760,703	\$	478,046					

The majority of the Company's revenues are derived from contracts with customers who are located in the United States. However, the Company delivers its services from geographies outside of the United States. The following table presents the breakdown of the Company's revenues by geographical location, based on where the services are provided from:

	Year ended December 31,										
(in thousands)	2022	2021	2020								
Philippines	\$ 504,361	\$ 402,340	\$ 267,687								
United States	252,457	246,642	171,476								
India	102,561	56,216	16,069								
Rest of World	101,110	55,505	22,814								
Service revenue	\$ 960,489	\$ 760,703	\$ 478,046								

Contract Balances

Accounts receivable, net of allowance for doubtful accounts includes \$80.8 million and \$75.5 million of unbilled revenues as of December 31, 2022 and 2021, respectively.

Activity in the Company's allowance for doubtful accounts consisted of the following:

		Year ended December 31,										
(in thousands)	-		2022		2021		2020					
Balance, beginning of year	5	5	1,819	\$	2,294	\$	75					
Provision for credit losses			1,746		1,058		2,227					
Uncollectible receivables written-off			(143)		(1,533)		(8)					
Balance, end of year	5	5	3,422	\$	1,819	\$	2,294					

5. Forward Contracts

The Company transacts business in various foreign currencies and has international sales and expenses denominated in foreign currencies, subjecting the Company to foreign currency exchange rate risk. During 2022 and 2021, the Company entered into foreign currency exchange rate forward contracts, with two commercial banks as the counterparty, with maturities of generally 12 months or less, to reduce the volatility of cash flows primarily related to forecasted costs denominated in Philippine pesos. In addition, the Company utilizes foreign currency exchange rate contracts to mitigate foreign currency exchange rate risk associated with foreign currency-denominated assets and liabilities, primarily intercompany balances. The Company does not use foreign currency exchange rate contracts for trading purposes. The exchange rate forward contracts entered into by the Company are not designated as hedging instruments. Any gains or losses resulting from changes in the fair value of these contracts are recognized in other expense (income) in the consolidated statements of operations. The forward contract receivable (payable) resulting from changes in fair value was recorded under prepaid expenses (accounts payable and accrued liabilities).

The following table presents the Company's settled and outstanding forward contracts and the related realized and unrealized losses (gains):

		Y	ear ended December 31,	
(in thousands)	 2022		2021	2020
Total notional amount of settled forward contracts	\$ 194,013	\$	109,200	\$ 88,000
Realized losses (gains) from settlement of forward contracts	\$ 13,336	\$	446	\$ (5,138)
Total notional amount of outstanding forward contracts	\$ 175,050	\$	127,200	\$ 109,200
Unrealized foreign exchange losses (gains) on forward contracts	\$ (4,589)	\$	4,573	\$ 84

By entering into derivative contracts, the Company is exposed to counterparty credit risk, or the failure of the counterparty to perform under the terms of the derivative contract. For the periods presented, the non-performance risk of the Company and the counterparties did not have a material impact on the fair value of the derivative instruments.

The Company has implemented the fair value accounting standard for those assets that are re-measured and reported at fair value at each reporting period. This standard establishes a single authoritative definition of fair value, sets out a framework for measuring fair value based on inputs used, and requires additional disclosures about fair value measurements. This standard applies to fair value measurements already required or permitted by existing standards.

In general, fair values determined by Level 1 inputs utilize quoted prices (unadjusted) in active markets for identical assets. Fair values determined by Level 2 inputs utilize data points that are observable such as quoted prices, interest rates and yield curves. Fair values determined by Level 3 inputs are unobservable data points for the asset and include situations where there is little, if any, market activity for the asset.

For financial statement presentation purposes, we offset assets and liabilities for forward contracts with the same counterparty that we intend to net settle upon maturity; however, we do not offset assets and liabilities under master netting arrangements that we do not intend to net settle. The following table presents information about the Company's assets and liabilities that are measured at fair value on a recurring basis at December 31, 2022 and 2021 and indicates the fair value hierarchy of the valuation techniques utilized to determine such fair value:

		December 31, 2022														
		Fair value measurements using						l Gross Fair	Effect of Counter-party			et Amounts on Balance		Effect of Master Netting		
(in thousands)	Level	1 inputs	Level	2 inputs	Level 3 inputs		Value		Netting		Sheet		Arrangements		Ne	t Amounts
Assets																
Money market funds	\$	6,069	\$	_	\$	_	\$	6,069	\$	_	\$	6,069	\$	_	\$	6,069
Forward contract receivable	\$	_	\$	4,845	\$	_	\$	4,845	\$	(518)	\$	4,327	\$	(1,778)	\$	2,549
Liabilities																
Forward contract payable	\$	_	\$	3,049	\$	_	\$	3,049	\$	(518)	\$	2,531	\$	(1,778)	\$	753

78

		December 31, 2021								
		Fair value measurements using			Total Gross Fair	Effect of		Net Amounts	Effect of Master	
(in thousands)	Level 1 in	puts Lev	el 2 inputs	Level 3 inputs	Value	Counter-pa Netting	irty	on Balance Sheet	Netting Arrangements	Net Amounts
Liabilities										
Forward contract payable	\$	— \$	2,793	\$ —	\$ 2,793	\$	— :	\$ 2,793	\$	\$ 2,793

The Company's derivatives are carried at fair value using various pricing models that incorporate observable market inputs, such as interest rate yield curves and currency rates, which are Level 2 inputs. Derivative valuations incorporate credit risk adjustments that are necessary to reflect the probability of default by the counterparty or by the Company.

6. Property and Equipment, net

The components of Property and equipment, net at December 31, 2022 and 2021 were as follows:

(in thousands)	December 31, 2022			December 31, 2021		
Leasehold improvements	\$	53,950	\$	38,024		
Technology and computers		95,189		81,679		
Furniture and fixtures		6,173		4,814		
Construction in process		4,640		10,892		
Other property and equipment		10,828		8,405		
Property and equipment, gross		170,780		143,814		
Accumulated depreciation		(95,727)		(63,768)		
Property and equipment, net	\$	75,053	\$	80,046		

The Company's principal operations are in the Philippines where the majority of property and equipment resides under its wholly owned subsidiaries. The table below presents the Company's total property and equipment by geographic location as of December 31, 2022 and 2021:

(in thousands)	Decem	December 31, 2022		er 31, 2021
Philippines	\$	42,153	\$	49,825
United States		9,136		10,273
India		15,482		15,662
Rest of World		8,282		4,286
Property and equipment, net	\$	75,053	\$	80,046

7. Goodwill and Intangibles

On April 15, 2022, the Company completed the acquisition of heloo. As a result of the acquisition, the Company recorded approximately \$21.9 million of goodwill and \$11.2 million of other identifiable intangible assets. See Note 3, "Business Combination" for additional information.

The changes in the carrying amount of goodwill during the period were as follows:

(in thousands)	
Balance as of December 31, 2020	\$ 195,735
Balance as of December 31, 2021	195,735
Acquisition of heloo	21,908
Foreign currency translation	(261)
Balance as of December 31, 2022	\$ 217,382

The results of our goodwill impairment tests for the years ended December 31, 2022 and 2021 did not indicate any impairments of goodwill.



Intangible assets consisted of the following as of December 31, 2022 and 2021:

		December 31, 2022					D	December 31, 2021			
(in thousands)	Weighted-Average Years Remaining	Intangibles, Gross		Accumulated Amortization		Intangibles, Net	 Intangibles, Gross		Accumulated Amortization		Intangibles, Net
Customer relationships	10.7	\$ 251,539	\$	(68,987)	\$	182,552	\$ 240,800	\$	(52,175)	\$	188,625
Trade name	10.7	42,222		(11,986)		30,236	41,900		(9,077)		32,823
Other intangibles	0.5	410		(205)		205	_				_
Total	10.7	\$ 294,171	\$	(81,178)	\$	212,993	\$ 282,700	\$	(61,252)	\$	221,448

Future amortization expense for intangible assets subject to amortization was:

(in thousands)	
2023	\$ 20,286
2024	19,968
2025	19,921
2026	19,921
2027	19,921
Thereafter	112,976
Total	\$ 212,993

8. Long-Term Debt

The balances of current and non-current portions of debt consist of the following as of December 31, 2022 and 2021:

	December 31, 2022 December 31, 202					cember 31, 2021			
(in thousands)	 Current		Noncurrent		Total	Current		Noncurrent	Total
Term Loan	\$ 3,712	\$	265,613	\$	269,325	\$ 11,813	\$	188,212	\$ 200,025
Revolver	_		_		_	39,878		_	39,878
Less: Debt financing fees	(378)		(1,388)		(1,766)	(556)		(972)	(1,528)
Total	\$ 3,334	\$	264,225	\$	267,559	\$ 51,135	\$	187,240	\$ 238,375

2019 Credit Agreement

On September 25, 2019, the Company entered into a credit agreement (the "2019 Credit Agreement") that included a \$210.0 million term loan (the "2019 Term Loan Facility") and a \$40.0 million revolving credit facility (the "2019 Revolving Credit Facility" and, together with the 2019 Term Loan Facility, the "2019 Credit Facilities"). On April 30, 2021, the Company entered into Amendment No. 1 to its 2019 Credit Agreement with the existing lenders providing for \$50.0 million incremental revolving credit commitments on the same terms as our existing revolving credit facility. On September 7, 2022, the Company entered into the 2022 Credit Agreement (as defined below) and the total outstanding debt under the 2019 Credit Facilities of \$267.2 million was fully repaid.

2022 Credit Agreement

On September 7, 2022, the Company entered into a credit agreement (the "2022 Credit Agreement") with both new and existing lenders which amended and restated the 2019 Credit Agreement. The 2022 Credit Agreement includes a \$270.0 million term loan (the "2022 Term Loan Facility") and a \$190.0 million revolving credit facility (the "2022 Revolving Credit Facility" and, together with the 2022 Term Loan Facility, the "2022 Credit Facilities"). The proceeds of the 2022 Term Loan Facility were used to repay all borrowings under the 2019 Credit Facilities, to pay related fees and expenses and for general corporate purposes (the "Refinancing"). The Refinancing was accounted for as a debt modification for existing lenders and new debt for new lenders, resulting in debt issuance costs, including amounts allocated from the 2019 Credit Facilities, of \$1.9 million associated with the 2022 Term Loan Facility and \$1.1 million associated with the undrawn 2022 Revolving Credit Facility. Third party fees of \$0.3 million associated with the debt modification were recorded in financing expenses on the consolidated statements of operations for the year ended December 31, 2022.

The 2022 Term Loan Facility matures on September 7, 2027, and commencing with the fiscal quarter ending December 31, 2022, requires quarterly principal payments of 0.25% of the original principal amount through September 30, 2023, 0.625% of the original principal amount through September 30, 2024, 1.25% of the original principal amount through September 30,

2025, 1.875% of the original principal amount through September 30, 2026 and 2.50% of the original principal amount thereafter, with the remaining principal due in a lump sum at the maturity date. Voluntary principal prepayments are permitted.

The 2022 Revolving Credit Facility provides the Company with access to a \$15.0 million letter of credit facility and a \$15.0 million swing line facility, each of which, to the extent used, reduces borrowing availability under the 2022 Revolving Credit Facility. The 2022 Revolving Credit Facility terminates on September 7, 2027. As of December 31, 2022, we had \$190.0 million of borrowing available under the 2022 Revolving Credit Facility.

Borrowings under the 2022 Credit Agreement, with the exception of swing line borrowings, bear interest, at our option, either at (i) an adjusted Term Secured Overnight Financing Rate ("SOFR rate") plus a margin of 2.25% per annum, subject to a SOFR rate floor of 0.00% or (ii) an alternative base rate plus a margin of 1.25% per annum, subject to an alternative base rate floor of 1.00%, Any borrowings under the swing line will be subject to the base rate. The 2022 Revolving Credit Facility also requires a commitment fee of 0.40% per annum of undrawn commitments to be paid quarterly in arrears. We have elected to pay interest on borrowings under the 2022 Term Loan Facility based on the SOFR rate. The interest rate in effect for the 2022 Term Loan Facility as of December 31, 2022 was 6.667% per annum.

The 2022 Credit Agreement contains a financial covenant requiring compliance with a maximum total net leverage ratio and certain other covenants, including, among other things, covenants restricting additional borrowings, investments (including acquisitions) and distributions. We were in compliance with all debt covenants as of December 31, 2022. Substantially all assets of our direct wholly owned subsidiary TU MidCo, Inc., its wholly owned subsidiary TU BidCo, Inc. and its material wholly owned domestic subsidiaries are pledged as collateral under the 2022 Credit Agreement, subject to certain customary exceptions.

Principal maturities of the outstanding debt as of December 31, 2022 are as follows:

(in thousands)	
2023	\$ 3,712
2024	8,438
2025	15,188
2026 2027	21,937
2027	220,050
Total	\$ 269,325

9. Leases

Operating lease costs recorded to cost of services was \$15.2 million for the year ended December 31, 2022. Operating lease costs recorded to selling, general, and administrative expense were immaterial. Rental expense for the years ended December 31, 2021, and 2020 was \$12.9 million, and \$11.1 million, respectively. During the year ended December 31, 2020, the Company terminated its lease at its former Santa Monica Headquarters and San Antonio, which were due to expire in 2022 and 2023. As a result of such terminations, the Company recorded lease termination cost of \$1.8 million in 2020.

The following table presents the weighted average remaining lease term and weighted average discount rate for the Company's operating leases as of December 31, 2022:

	December 31, 2022
Weighted average remaining lease term	4.1 years
Weighted average discount rate	5.3 %

The following table presents supplemental cash flow information related to the Company's operating leases:

(in thousands)	Year Ended December 31, 2022
Cash paid for amounts included in the measurement of operating lease liabilities	14,551
ROU assets obtained in exchange for operating lease liabilities	13,146

The future lease payments on the Company's operating lease liabilities as of December 31, 2022 were as follows:



(in thousands)	
2023	\$ 13,528
2024	12,166
2025	11,271
2026	6,641
2027	2,952
Thereafter	3,002
Total lease payments	49,560
Less: interest	(5,566)
Total lease liabilities	\$ 43,994

Future minimum rental commitments under non-cancelable operating leases as of December 31, 2021 were as follows:

(in thousands)	
2022	\$ 14,036
2023	12,270
2024	9,032
2025	8,899
2026	4,034
Thereafter	4,654
Total	\$ 52,925

10. Commitments and Contingencies

Legal Proceedings

We are subject to various legal proceedings, claims, and litigation arising in the ordinary course of business. Although the outcomes of such matters cannot be predicted with certainty, we believe that resolution of all such pending matters will not, either individually or in the aggregate, have a material adverse effect on the Company's business, operating results, cash flows, or financial condition.

On February 23, 2022, a purported class action lawsuit captioned Lozada v. TaskUs, Inc. et al., No. 22-cv-1479-JPC, was filed in the United States District Court for the Southern District of New York against the Company, our Chief Executive Officer, our President, and our Chief Financial Officer. The complaint alleges that the registration statement filed in connection with the Company's IPO and the Company's second and third quarter 2021 earnings calls contained materially false and misleading information in violation of the federal securities laws. On October 20, 2022, the Court entered an order appointing Humberto Lozada as lead plaintiff in the lawsuit. On December 16, 2022, lead plaintiff filed an amended complaint, alleging additional misstatements in certain of the Company's 2021 earnings releases filed on Form 8-K and at an investor conference, and asserting additional securities claims, including against members of TaskUs's board of directors as well as BDP FC Aggregator L.P. The complaint seeks unspecified damages and an award of costs and expenses, including reasonable attorneys' fees, as well as equitable relief. We believe that the lawsuit is without merit and intend to defend the lawsuit vigorously. Our motion to dismiss was filed on February 17, 2023. We cannot predict at this point the length of time that this action will be ongoing or the liability, if any, which may arise therefrom.

The Company has received three lawsuits that present in large degree the same legal or factual issues, with allegations that are similar in nature. We believe that these three lawsuits are without merit and intend to defend each vigorously. We cannot predict at this point the length of time that these actions will be ongoing or the liability, if any, which may arise therefrom. As these actions are still in preliminary phases, any potential loss or impact on financial position or results of operations cannot yet be estimated:

On April 1, 2022, a purported class action lawsuit captioned Gregory Forsberg, Christopher Gunter, Samuel Kissinger, and Scott Sipprell vs. TaskUs, Inc. and Shopify, Inc., Shopify Holdings (USA), Inc., Shopify (USA) Inc., No. 1:22-cv-00436-UNA, was filed in the United States District Court for the District of Delaware. The complaint alleges the named defendants failed to exercise reasonable care in securing and safeguarding consumer information in connection with a 2020 data breach impacting Ledger SAS cryptocurrency hardware wallets, resulting in the unauthorized public release of approximately 272,000 pieces of detailed personally identifiable information, including Plaintiffs' and class members' full names, email addresses, postal addresses, and telephone numbers. The four named plaintiffs allege aggregate losses of approximately \$140,000, and



allege that the damages exceed \$5 million for purposes of class action jurisdiction. On December 22, 2022, the Court stayed the case for a 60 day period and vacated the January 11, 2023 hearing on TaskUs' and Shopify's pending motions to dismiss.

On September 16, 2022, a purported class action lawsuit captioned My Choice Software, LLC vs. Shopify, Inc. Shopify (USA) Incl., TaskUs, Inc., Does 1-100, No. CGC-22-601842, was filed in the Superior Court of the State of California, County of San Francisco. The complaint alleges the named defendants secretly installed tracking cookies on consumers' devices to track individual consumer activity and gather private information and that the defendant Shopify allowed two of its support staff to steal customer data from more than 100 merchants. The complaint seeks unspecified damages and an award of costs and expenses, including reasonable attorneys' fees, as well as equitable relief. This complaint has not been served on TaskUs, Inc.

On September 16, 2022, a lawsuit captioned My Choice Software, LLC vs. TaskUs, Inc., Tassilo Heinrich, Shopify, Inc., Shopify Holdings (USA) Inc., Shopify (USA) Inc, Does 1-50, No. 22-cv-1710 was filed in the US District Court, Central District of California. The complaint alleges the defendants profited off of the plaintiff's information. The complaint seeks unspecified damages and an award of costs and expenses, including reasonable attorneys' fees, as well as equitable and injunctive relief. On February 13, 2023, TaskUs, Inc. filed a Motion to Dismiss, which is currently pending.

Indemnification

In addition, in the ordinary course of business, we enter into agreements of varying scope and terms pursuant to which we agree to indemnify clients, vendors and other business partners with respect to certain matters, including, but not limited to, losses arising out of breach of such agreements, cybersecurity breach, services to be provided by us or from intellectual property infringement claims made by third parties. Historically, we have not experienced significant losses on these types of indemnification obligations.

11. Stock-Based Compensation

Stock Plans

Phantom Stock Plan

On June 19, 2015, TaskUs Holdings' board of directors officially adopted a company-wide phantom stock plan and related phantom share agreements. The plan and agreements establish key terms and conditions of the grants, including amount of shares reserved for the grant, amount granted to an employee, vesting, and forfeiture terms. The phantom stock awards were to be settled in cash upon an IPO or in a similar form as the method of purchase used by a future acquirer upon an occurrence of a change in control (each as defined in such plan).

In connection with the Blackstone Acquisition, the phantom stock awards associated with the plan were settled partially in cash and partially in rollover shares in accordance with the terms of the plan. The contractual lives and the vesting conditions for the rollover phantom stock varied depending on the employment status of the holder at the acquisition date. All other terms were substantially the same as the plan and the agreements as discussed above and were to be settled in cash upon an IPO or in a similar form as the method of purchase used by a future acquirer upon an occurrence of a change in control. Prior to the IPO, management determined that these triggering events were not probable, and as such no liability or expense was recorded for the year ended December 31, 2020 related to the rollover shares. There were 6,514,360 outstanding phantom shares as of December 31, 2020. There were 1,399,470 phantom shares forfeited during the year ended December 31, 2021. As of December 31, 2021, there were no phantom shares outstanding.

2019 Stock Incentive Plan

On April 16, 2019, the Company established an equity incentive plan pursuant to which the Company has granted option awards to selected executives and other key employees (the "2019 Plan"). The option awards contain service, market and performance conditions. Stock options under this plan contingently vest over a period of two years in the event of a change in control and over a period of three years in the event of an IPO (each as defined in such plan), with the vesting period beginning on the date of the performance event so long as the holder remains employed. The amount of options eligible for vesting is contingent upon Blackstone's return on invested capital in the Company. These options have contractual lives of 10 years. As amended, the Company reserved 7,597,730 common shares for issuance under the 2019 Plan. Following the IPO and establishment of the 2021 Plan, defined below, it is not expected that any additional awards will be issued under the 2019 Plan.

2021 Omnibus Incentive Plan

In connection with the IPO, the Company adopted the 2021 Omnibus Incentive Plan (the "2021 Plan" and, together with the 2019 Plan, the "Incentive Plans"), which provides for the issuance of non-qualified stock options, incentive stock options, stock appreciation rights ("SARs"), restricted shares of Class A common stock, restricted stock units ("RSUs"), or other equity-based or cash-based awards. The stock options are subject to service-based vesting conditions and generally vest quarterly or



annually over three to four years and expire 10 years from the date of the grant. The RSUs are typically subject to service-based vesting conditions and generally vest in quarterly or annual installments over two to four years.

The Company initially granted 6,614,122 awards to its founders and reserved an additional 12,160,929 shares of Class A common stock for issuance under the 2021 Plan, subject to automatic annual evergreen increases. As of December 31, 2022, the total number of shares available for future grants under the 2021 Plan was 9,132,323.

Employee Stock Purchase Plan

The Company adopted the TaskUs, Inc. 2022 Employee Stock Purchase Plan (the "ESPP") on June 14, 2022. Under the ESPP, eligible employees may purchase a limited number of shares of our Class A common stock at the lesser of 85% of the market value on the enrollment date or 85% of the market value on the purchase date. As of December 31, 2022, no shares were issued through the ESPP. As of December 31, 2022, the total number of shares available for issuance under the ESPP was 5,000,000.

Stock Options

The following table summarizes the stock option activity for the year ended December 31, 2022:

	Number of options	 Weighted-average exercise price Weighted-average remaining contractual term (years)		Aggregate intrinsic value (in thousands)
Outstanding at January 1, 2022	9,685,321	\$ 10.53	8.4	\$ 421,789
Granted	448,928	\$ 29.30		
Exercised	(798,803)	\$ 4.35		
Forfeited, cancelled or expired	(1,611,735)	\$ 7.07		
Outstanding at December 31, 2022	7,723,711	\$ 12.98	7.6	\$ 57,880
Vested and exercisable at December 31, 2022	1,147,627	\$ 17.51	7.8	\$ 5,265
Vested and exercisable at December 31, 2022 and expected to vest thereafter	7,723,711	\$ 12.98	7.6	\$ 57,880

The weighted-average grant-date fair value of options granted during the years ended December 31, 2022, 2021 and 2020 was \$10.73, \$9.69 and \$1.65, respectively. The total pre-tax intrinsic value of the options exercised during the year ended December 31, 2022 was \$10.9 million. No stock options were exercised during the years ended December 31, 2021 and 2020.

Awards granted to employees contain service, performance and market conditions that affect vesting. We use the Black-Scholes model to determine the fair value of stock options with either solely service conditions or with a combination of service and performance conditions. Prior to the IPO, we valued our options using a combination of Monte Carlo simulation and Black-Scholes model. A Monte Carlo simulation was first used to determine the number of options eligible for vesting, then a Black-Scholes model was used to estimate the value for the vested options given the simulated scenario. The grant date fair value of the stock options was estimated using the Black-Scholes option pricing method with the following assumptions:

		Year ended December 31,				
	2022	2021	2020			
Dividend yield (%)	0 %	0 %	0 %			
Expected volatility (%)	32-35%	32-35%	35 %			
Risk-free interest rate (%)	1.6-4.2%	0.8-1.4%	0.3-1.8%			
Expected term (years)	5.5-7.0	5.1-7.0	5.3-9.0			

The assumptions used in the Black-Scholes model, other than the fair value of our common stock, are estimated as follows:

- Expected dividend yield: Zero percent, as we do not anticipate paying dividends on our common stock.
- Expected volatility: Based on the historical stock price volatility of comparable publicly-traded companies in our peer group and the implied volatility
 of our assets and current leverage.
- · Risk-free interest rate: Based on the U.S. Treasury yield curve in effect at the time of grant.
- Expected term: Estimated based on the simplified method as we do not have adequate historical data.

RSUs

The following table summarized the RSU activity for the year ended December 31, 2022:

	Number of RSUs	hted-average grant late fair value
Outstanding at January 1, 2022	4,179,475	\$ 29.01
Granted	1,091,376	\$ 25.97
Released	(1,020,937)	\$ 28.16
Cancelled	(354,690)	\$ 33.22
Unvested and Outstanding at December 31, 2022	3,895,224	\$ 28.00

The weighted-average grant date fair value of RSUs granted during the year ended December 31, 2021 was \$28.66. No RSUs were granted during the year ended December 31, 2020. The total pre-tax intrinsic value of the RSUs released during the years ended December 31, 2022 and 2021 was \$20.3 million and \$12.4 million. No RSUs were released during the year ended December 31, 2020.

Performance Stock Units ("PSUs")

The Company had 3,373,417 PSUs with a weighted-average grant date fair value of \$4.02 outstanding as of December 31, 2022 and 2021. The majority of the PSUs vest contingently in annual installments over four years subject to continued service and the achievement of certain enterprise value compound annual growth rate ("CAGR") targets. The remaining PSUs vest contingently in four years subject to continued service and the achievement of certain market capitalization CAGR targets. The grant date fair value of the PSUs granted during the year ended December 31, 2021 were estimated using the Monte Carlo simulation method with the following assumptions:

Dividend yield (%)	0 %
Expected volatility (%)	40 %
Risk-free interest rate (%)	0.1-0.6%

Stock-Based Compensation Expense

The following table summarizes the components of stock-based compensation expense recognized in the Company's consolidated statements of operations for the periods presented:

	Year ended December 31,					
(in thousands)		2022		2021		2020
Cost of services	\$	3,557	\$	1,318	\$	_
Selling, general, and administrative expense		65,422		172,367		—
Total	\$	68,979	\$	173,685	\$	

For the year ended December 31, 2020, no change in control, IPO or liquidity event actually occurred or was imminent. Therefore, none of the phantom shares or options were vested or exercisable, and no expense was recorded for the year ended December 31, 2020 given the performance condition was not probable. For the year ended December 31, 2021, the change in control condition of our phantom shares became probable upon the IPO. As a result, the Company recognized expense in the amount of the expected cash settlement of the phantom shares totaling \$127.5 million in selling, general and administrative expense on the consolidated statements of operations for the year ended December 31, 2021. Additionally, the Company concluded that the public offering represented a qualifying liquidity event that would cause the performance condition of the options under the 2019 Plan to be probable of occurring, and began recognizing compensation expense in relation to those options, including approximately \$2.2 million of compensation expense related to nonvested stock options based on the service already provided by the employee at that time.

For the year ended December 31, 2022, there was \$11.6 million, \$57.7 million and \$5.3 million of unrecognized compensation expense related to the Company's unvested stock options, RSUs and PSUs, respectively, that is expected to be recognized over a weighted-average period of 1.3 years, 1.6 years and 1.7 years.

The tax benefits recognized in the consolidated statements of operations for stock-based compensation expense were \$3.2 million and \$4.3 million for the years ended December 31, 2022 and 2021, respectively, and were not material during the year ended December 31, 2020.



12. Income Taxes

The components of income (loss) before income taxes consists of the following, for the periods indicated:

	Year ended December 31,				
(in thousands)	 2022		2021		2020
United States	\$ 7,942	\$	(111,296)	\$	22,617
Foreign	56,591		50,333		21,802
Income (loss) before income taxes	\$ 64,533	\$	(60,963)	\$	44,419

The provision for (benefit from) income taxes consists of the following, for the periods indicated:

	Year ended December 31,					
(in thousands)	2022		2021		2020	
Current:						
Federal	\$	16,418	\$	999	\$	10,974
State		3,215		2,146		3,411
Foreign		16,233		6,067		2,522
Total current tax expense		35,866		9,212		16,907
Deferred:						
Federal		(6,490)		(9,844)		(5,692)
State		(881)		(796)		(875)
Foreign		(4,384)		(837)		(454)
Total deferred tax expense (benefit)		(11,755)		(11,477)		(7,021)
Total provision for (benefit from) income taxes	\$	24,111	\$	(2,265)	\$	9,886

The following table presents the tax effects of temporary differences that gives rise to significant portions of deferred tax assets and deferred tax liabilities as of the dates indicated:

(in thousands)	December 31, 2022	December 31, 2021	
Deferred Tax Assets			
Accruals	\$ 3,728	\$ 3,108	
Allowances and reserves	1,374	907	
Deferred rent	—	108	
Intercompany payable	1,654	1,894	
Foreign Tax Credit	_	1,143	
State taxes	963	751	
Stock-based compensation expense	8,004	4,407	
Deferred revenue	772	943	
Fixed assets	671	_	
Unrealized foreign exchange gain/loss	1,130	_	
Section 163(j) interest limitation	—	1,364	
Operating lease liabilities	1,292	—	
Other	2,054	400	
Total deferred tax assets	\$ 21,642	\$ 15,025	
Deferred Tax Liabilities			
Intangibles	(48,750)	(51,602)	
Operating lease right-of-use assets	(1,241)	_	
Fixed assets	_	(443)	
Unrealized foreign exchange gain/loss	_	(1,774)	
Total deferred tax liabilities	\$ (49,991)	\$ (53,819)	
Net deferred tax liabilities	\$ (28,349)		
		:	



The Company assessed the available positive and negative evidence to estimate whether it was more likely than not that some portion, or all, of the deferred tax assets would be realized. Evidence of sources of taxable income and the pattern and timing of the reversal of the temporary differences were sufficient to support a conclusion that a valuation allowance was not needed. The Company thereby determined it was more likely than not the deferred tax assets would be realized.

The following is a reconciliation stated as a percentage of pretax income of the U.S. federal statutory income tax rate (21%) to the Company's effective tax rate:

	Yea	Year ended December 31,				
	2022	2021	2020			
Federal tax rate	21 %	21 %	21 %			
State taxes, net of federal benefit	3	(2)	2			
Other permanent differences	_	(6)	6			
Nondeductible officers' compensation	9	(15)	_			
GILTI Inclusion	10	(10)	6			
FDII	(1)	_	(4)			
RTP	2	(1)	_			
Nondeductible transaction costs	—	(2)	—			
Stock-based compensation expense	3	(3)	—			
Foreign jurisdiction income tax holiday	(3)	6	(11)			
Foreign tax credit	(11)	5	(3)			
Foreign tax rate differential	1	9	3			
Tax credits	_	2	_			
FIN48	_	—	4			
BEAT	2					
Earn-out consideration	3	—	_			
Other adjustments	(2)	_	(2)			
Effective tax rate	37 %	4 %	22 %			

The Company operates under tax holidays in the Philippines, which were effective through December 31, 2022, and may be extended for certain sites, if certain additional requirements are satisfied. The tax holidays are conditional upon the Company meeting certain employment and investment thresholds. The impact of these tax holidays decreased foreign taxes by \$6.1 million, \$6.7 million and \$4.6 million for the years ended December 31, 2022, 2021 and 2020, respectively. The benefit of the tax holidays on net income per share (diluted) was \$0.06, \$0.07 and \$0.05 for the years ended December 31, 2022, 2021 and 2020, respectively.

As of December 31, 2022, unremitted earnings of the subsidiaries outside of the U.S. are approximately \$195.8 million, which the Company has not made a provision for U.S. or additional foreign withholding taxes and state taxes. The Company's practice and intention are to indefinitely reinvest these earnings outside the U.S. Determination of the amount of any unrecognized deferred income tax liability on this temporary difference is not practicable because of the complexities of the hypothetical calculation.

During 2021, the Philippines passed the CREATE Act which, among other changes, reduced the Philippines statutory tax rate from 30% to 25%. As a result of the law change, the Company recognized an expense of \$2.4 million as a result of reducing the value of deferred tax assets.

On March 27, 2020, the United States CARES Act was enacted in response to the COVID-19 pandemic. The CARES Act, among other things, permitted NOL carryovers and carrybacks to offset 100% of taxable income for taxable years beginning before 2021 and the deferral of employer taxes. The Company chose to avail itself of these CARES Act provisions for NOL carryover and carrybacks and the deferral of employer taxes. The Company has carried back net operating losses originating in the period from October 1, 2018, through December 31, 2018, to claim a refund for taxes paid in fiscal 2015, 2016, 2017, and the period from January 1, 2018, through September 30, 2018, resulting in a refund of approximately \$5.2 million. As a result of NOL carryback, as of December 31, 2021, the Company reduced the 2017 transition tax liability to \$1.0 million. Under the CARES Act, the Company received a net cash benefit of \$5.3 million from the deferral of social security taxes otherwise due from April 10, 2020 through the year ended December 31, 2020. One-half of the deferred amount was paid by December 31, 2021, and the second half was paid by December 31, 2022.

A reconciliation of the beginning and ending balances of unrecognized tax benefits is as follows:

Year ended Decem	ecember 31,			
 2022	2021			
\$ 1,720 \$	1,919			
_	364			
(364)	(563)			
\$ 1,356 \$	1,720			
\$ \$	(364)			

As of December 31, 2022, the Company had approximately \$1.4 million of unrecognized tax benefits that if recognized would affect the effective income tax rate. The Company estimates no material changes to its uncertain tax positions within the next 12 months.

The Company recognizes interest and penalties related to uncertain tax positions as components of provision for (benefit from) income taxes. As of December 31, 2022, the Company accrued interest and penalties of \$0.2 million and \$0.1 million, respectively.

The Company files income tax returns in US federal and state jurisdictions, as well as in the Philippines, Canada, India, Greece, Mexico, Taiwan, the United Kingdom, Ireland, Colombia, Japan and Malaysia. In 2022, the Company established business operations in Poland, Romania, Croatia and Serbia for which the Company will be subject to tax. As of December 31, 2022, the tax years 2019 to 2022 are subject to examination by tax authorities.

13. Shareholders' Equity

Dividend Distribution

On April 9, 2021, prior to the IPO, the board of directors declared a cash dividend in the aggregate amount of \$50.0 million to holders of its common stock. The cash dividend was paid on April 16, 2021.

Amendment and Restatement of Certificate of Incorporation

On June 10, 2021, the Company amended and restated its certificate of incorporation to effect a ten-for-one forward stock split of its outstanding common stock and authorized three classes of ownership interests: (i) 250,000,000 shares of preferred stock, par value \$0.01 per share, (ii) 2,500,000,000 shares of Class A common stock, par value \$0.01 per share, and (iii) 250,000,000 shares of Class B common stock, par value \$0.01 per share. After giving effect to the ten-for-one stock split, all outstanding shares of common stock were reclassified into an equal number of shares of Class B common stock (the "Class B Reclassification") and the selling shareholders participated equally in the Class B Reclassification.

The rights of the holders of Class A common stock and Class B common stock are identical, except with respect to voting, transfer and conversion rights.

Voting Rights—Each share of Class A common stock is entitled to one vote per share. Each share of Class B common stock is entitled to ten votes per share and is convertible into one share of Class A common stock at any time or automatically upon certain conditions but no later than June 10, 2028 (seven years following the filing and effectiveness of the amended and restated certificate of incorporation).

Dividend Rights—Subject to any preferential rights of any then outstanding preferred stock, all shares of our common stock are entitled to share equally, on a per share basis, in any dividends our board of directors may declare from legally available sources; provided, however, that in the event a dividend is paid in the form of shares of Class A common stock or Class B common stock, then holders of Class A common stock shall be entitled to receive shares of Class A common stock and holders of Class B common stock shall be entitled to receive shares of Class B common stock. We have no current plans to pay dividends on our common stock. Any decision to declare and pay dividends in the future will be made at the sole discretion of our board of directors and will depend on, among other things, our results of operations, cash requirements, financial condition, contractual restrictions and other factors that our board of directors may deem relevant. Because we are a holding company and have no direct operations, we will only be able to pay dividends from funds we receive from our subsidiaries. In addition, our ability to pay dividends is limited by covenants in our existing indebtedness and may be limited by the agreements governing any indebtedness we or our subsidiaries may incur in the future.

Liquidation Rights—Upon our liquidation, dissolution or winding up, whether voluntary or involuntary, after payment of the debts and other liabilities of the Company and subject to the rights, if any, of the holders of any outstanding series of preferred stock or any class or series of stock having a preference over or the right to participate with the common stock, the holders of all outstanding shares of Class A common stock and Class B common stock shall be entitled to receive the remaining



assets of the Company available for distribution to its shareholders ratably in proportion to the number of shares held by each such shareholder.

Initial Public Offering

On June 15, 2021, the Company closed its IPO of 5,553,154 shares of Class A common stock (the "primary" offering) and selling shareholders sold 9,626,846 outstanding shares (the "secondary" offering), including shares sold by the selling shareholders pursuant to the underwriters' full exercise of their option to purchase additional shares, at a public offering price of \$23.00 per share. The Company received net proceeds of \$120.7 million after deducting underwriting discounts and commissions, but before deducting offering expenses. The Company used the proceeds from the primary offering, together with cash on hand, to satisfy payments of approximately \$127.5 million in respect of vested phantom shares. The Company did not receive any proceeds from the secondary offering.

Secondary Offering

On October 25, 2021, certain of the Company's shareholders completed a secondary offering of 12,077,480 shares of the Company's Class A common stock at a public offering price of \$63.50 per share. All of the shares of Class A common stock were offered by existing shareholders. The Company did not sell any common stock in the offering and did not receive any proceeds from the offering.

14. Earnings Per Share

The Company has Class A common stock and Class B common stock outstanding. Because the only difference between the two classes of common stock are related to voting, transfer and conversion rights, the Company has not presented earnings per share under the two-class method, as earnings per share are the same for both Class A common stock and Class B common stock. The accompanying financial statements and related notes to the financial statements give retroactive effect to the stock split for all periods presented. See Note 13, "Shareholders' Equity" for additional information.

The following table summarized the computation of basic and diluted earnings per share for the years ended December 31, 2022, 2021 and 2020:

	Year ended December 31,				
(in thousands, except share and per share data)		2022		2021	2020
Numerator:					
Net income (loss) available to common shareholders	\$	40,422	\$	(58,698) \$	34,533
Denominator:					
Weighted-average common shares outstanding - basic		97,815,679		94,832,137	91,737,020
Effect of dilutive securities		4,787,500		_	_
Weighted-average common shares outstanding - diluted		102,603,179		94,832,137	91,737,020
Net income (loss) per common share:					
Basic	\$	0.41	\$	(0.62) \$	0.38
Diluted	\$	0.39	\$	(0.62) \$	0.38

Since the Company was in a net loss position for the year ended December 31, 2021, diluted EPS is equal to basic EPS as the inclusion of potential common stock equivalents would have been anti-dilutive. The Company excluded 2,840,004 and 105,177 potential common stock equivalents from the computation of diluted EPS for the years ended December 31, 2022 and 2021, respectively, because the effect would have been anti-dilutive. In addition, the Company excluded 7,476,384 potential common stock equivalents from the computation of diluted EPS for the year ended December 31, 2021, since it was in a net loss position; however, these awards would have been dilutive if the Company was in a net income position. As of December 31, 2022 and 2020, there were 4,917,920 and 8,459,100, potential common stock equivalents outstanding, respectively, with performance and market conditions which were not met at each date, that were excluded from the calculation of diluted EPS.

15. Related Party

On October 1, 2018, Bidco acquired 100% of the outstanding shares of TaskUs Holdings, Inc. (formerly known as TaskUs, Inc.) at a purchase price of \$429.4 million (the "Transaction"). As a part of the Transaction, the Company entered into a Stock Purchase Agreement, which provides that the sellers of TaskUs, Holdings, Inc. are entitled to receive cash payments for certain tax benefits, if any, realized as a result of the Blackstone Acquisition that are received by the Company for a specified period after the closing date. The Company recognized expense of \$3.6 million for the expected payment to the sellers during



the year ended December 31, 2020, which was included within accounts payable and accrued liabilities in the consolidated balance sheets as of December 31, 2020. The Company made payment to the sellers during the year ended December 31, 2021.

Underwriting of Offerings

Blackstone Securities Partners L.P., an affiliate of Blackstone, served as underwriter of 1,380,000 of the 15,180,000 million shares of Class A common stock sold in the IPO, with underwriting discounts and commissions of \$1.265 per share paid by the Company and selling shareholders, with respect to the shares sold by them. Blackstone Securities Partners L.P. served as underwriter of 1,021,942 of the 12,077,480 shares of Class A common stock sold in the secondary offering, with underwriting discounts and commissions of \$2.06375 per share paid by the selling shareholders.

Item 9. Changes in and Disagreements With Accountants on Accounting and Financial Disclosure

None.

Item 9A. Controls and Procedures

Disclosure Controls and Procedures

The Company maintains disclosure controls and procedures (as that term is defined in Rules 13a-15(e) and 15d-15(e) under the Exchange Act that are designed to ensure that information required to be disclosed in the Company's reports under the Exchange Act is recorded, processed, summarized and reported within the time periods specified in the SEC's rules and forms, and that such information is accumulated and communicated to the Company's management, including its Chief Executive Officer and Chief Financial Officer, as appropriate, to allow timely decisions regarding required disclosures.

The Company's management has evaluated the effectiveness of the design and operation of the Company's disclosure controls and procedures as of December 31, 2022. Based upon that evaluation, the Company's Chief Executive Officer and Chief Financial Officer concluded that, as of December 31, 2022, the design and operation of the Company's disclosure controls and procedures were effective to accomplish their objectives at the reasonable assurance level.

Management's Annual Report on Internal Control over Financial Reporting

The Company's management is responsible for establishing and maintaining adequate internal control over financial reporting (as defined in Rule 13a-15(f) under the Exchange Act). The Company's management has evaluated the effectiveness its internal control over financial reporting based on the criteria set forth in Internal Control—Integrated Framework issued by the Committee of Sponsoring Organizations of the Treadway Commission (2013 framework). Based upon that evaluation, the Company's Chief Executive Officer and Chief Financial Officer concluded that the Company's internal control over financial reporting was effective as of December 31, 2022, to provide reasonable assurance regarding the reliability of financial reporting and the preparation of financial statements in accordance with U.S. GAAP.

This Annual Report does not include an attestation report of our independent registered public accounting firm due to a transition period established by the rules of the SEC for emerging growth companies.

Changes in Internal Control over Financial Reporting

There has been no change in our internal control over financial reporting during our most recent fiscal quarter that has materially affected, or is reasonably likely to materially affect, our internal control over financial reporting.

Limitations on Effectiveness of Disclosure Controls and Procedures and Internal Control over Financial Reporting

In designing and evaluating the disclosure controls and procedures and internal control over financial reporting, management recognizes that any controls and procedures, no matter how well designed and operated, can provide only reasonable assurance of achieving the desired control objectives.

Item 9B. Other Information

Section 13(r) Disclosure

Pursuant to Section 219 of the Iran Threat Reduction and Syria Human Rights Act of 2012, which added Section 13(r) of the Exchange Act, we hereby incorporate by reference herein Exhibit 99.1 of this report, which includes disclosures regarding activities at Atlantia S.p.A., which may be, or may have been at the time considered to be, an affiliate of Blackstone and, therefore, our affiliate.

Item 9C. Disclosure Regarding Foreign Jurisdictions that Prevent Inspections

None.

91

Part III

Item 10. Directors, Executive Officers and Corporate Governance

The information required by this item is incorporated by reference to TaskUs' Proxy Statement for its 2023 Annual Meeting of Stockholders to be filed with the SEC within 120 days after the end of the fiscal year ended December 31, 2022.

Item 11. Executive Compensation

The information required by this item is incorporated by reference to TaskUs' Proxy Statement for its 2023 Annual Meeting of Stockholders to be filed with the SEC within 120 days after the end of the fiscal year ended December 31, 2022.

Item 12. Security Ownership of Certain Beneficial Owners and Management and Related Stockholder Matters

The information required by this item is incorporated by reference to TaskUs' Proxy Statement for its 2023 Annual Meeting of Stockholders to be filed with the SEC within 120 days after the end of the fiscal year ended December 31, 2022.

Item 13. Certain Relationships and Related Transactions, and Director Independence

The information required by this item is incorporated by reference to TaskUs' Proxy Statement for its 2023 Annual Meeting of Stockholders to be filed with the SEC within 120 days after the end of the fiscal year ended December 31, 2022.

Item 14. Principal Accountant Fees and Services

The information required by this item is incorporated by reference to TaskUs' Proxy Statement for its 2023 Annual Meeting of Stockholders to be filed with the SEC within 120 days after the end of the fiscal year ended December 31, 2022.

Part IV

Item 15. Exhibits and Financial Statement Schedules

(1) Financial Statements

Our consolidated financial statements are listed in the "Index to Consolidated Financial Statements" under Part II, Item 8 of this Annual Report.

(2) Financial Statement Schedules

All other schedules have been omitted because they are not required, not applicable, or the required information is otherwise included.

(3) Exhibits

The exhibits listed below are filed as part of this Annual Report and are incorporated herein by reference, in each case as indicated below.

	EXHIBIT INDEX
Exhibit No.	Exhibit Description
3.1	Second Amended and Restated Certificate of Incorporation of TaskUs, Inc., dated as of June 10, 2021 (incorporated by reference to Exhibit 3.1 to the Company's Current Report on Form 8-K filed on June 15, 2021).
3.2	Second Amended and Restated Bylaws of TaskUs, Inc., dated as of June 10, 2021 (incorporated by reference to Exhibit 3.2 to the Company's Current Report on Form 8-K filed on June 15, 2021).
4.1	Description of Company's Securities Registered pursuant to Section 12 of the Securities Exchange Act of 1934 (incorporated by reference to Exhibit 4.1 to the Company's Annual Report on Form 10-K filed on March 9, 2022).
10.1	Amended and Restated Stockholders Agreement, dated as of June 15, 2021, by and among the Company and the other parties thereto (incorporated by reference to Exhibit 10.1 to the Company's Current Report on Form 8-K filed on June 15, 2021).
10.2	Registration Rights Agreement, dated as of June 15, 2021, by and among the Company and the other parties thereto (incorporated by reference to Exhibit 10.2 to the Company's Current Report on Form 8-K filed on June 15, 2021).
10.3†	TaskUs, Inc. 2021 Omnibus Incentive Plan (incorporated by reference to Exhibit 10.3 to the Company's Current Report on Form 8-K filed on June 15, 2021).
10.4†	Amended and Restated 2019 TaskUs, Inc. Stock Incentive Plan (incorporated by reference to Exhibit 10.4 to the Company's Current Report on Form 8-K filed on June 15, 2021).
10.5†	Form of Restricted Stock Unit Agreement (Founder's Award) under TaskUs, Inc. 2021 Omnibus Incentive Plan (incorporated by reference to Exhibit 10.4 to the Company's Registration Statement on Form S-1/A filed on May 6, 2021).
10.6†	Form of Option Agreement (Founder's Award) under TaskUs, Inc. 2021 Omnibus Incentive Plan (incorporated by reference to Exhibit 10.5 to the Company's Registration Statement on Form S-1/A filed on May 6, 2021).
10.7†	Form of Performance Stock Unit Agreement (Founder's Award) under TaskUs, Inc. 2021 Omnibus Incentive Plan (incorporated by reference to Exhibit 10.6 to the Company's Registration Statement on Form S-1/A filed on May 6, 2021).
10.8†	Founder Employment Agreement, dated as of June 2, 2015, by and between Bryce Maddock and TaskUs Holdings, Inc. (formerly known as TaskUs, Inc.) (incorporated by reference to Exhibit 10.10 to the Company's Registration Statement on Form S-1 filed on April 12, 2021).
10.9†	Pay Change Memo, dated March 26, 2020, for Bryce Maddock (incorporated by reference to Exhibit 10.11 to the Company's Registration Statement on Form S-1 filed on April 12, 2021).
10.10†	Offer of Employment Letter, dated as of October 28, 2016, by and between TaskUs Holdings, Inc. (formerly known as TaskUs, Inc.) and Jarrod Johnson (incorporated by reference to Exhibit 10.12 to the Company's Registration Statement on Form S-1 filed on April 12, 2021).
10.11	Form of Indemnification Agreement (incorporated by reference to Exhibit 10.13 to the Company's Registration Statement on Form S-1/A filed on May 6, 2021).
10.12†	Executive Employment Agreement, dated as of August 5, 2021, by and between the Company and Jarrod Johnson (incorporated by reference to Exhibit 10.8 to the Company's Quarterly Report on Form 10-Q filed on August 11, 2021).

93

- 10.13† Executive Employment Agreement, dated as of August 5. 2021, by and between the Company and Balaji Sekar (incorporated by reference to Exhibit 10.9 to the Company's Quarterly Report on Form 10-Q filed on August 11, 2021).
- 10.14† Form of Restricted Stock Unit Agreement under TaskUs, Inc. 2021 Omnibus Incentive Plan (incorporated by reference to Exhibit 10.10 to the Company's Quarterly Report on Form 10-Q filed on August 11, 2021).
- 10.15[†] Form of Option Agreement under TaskUs, Inc. 2021 Omnibus Incentive Plan (incorporated by reference to Exhibit 10.11 to the Company's Quarterly Report on Form 10-Q filed on August 11, 2021).
- 10.16[†] Form of Performance Stock Unit Agreement under TaskUs, Inc. 2021 Omnibus Incentive Plan (incorporated by reference to Exhibit 10.12 to the Company's Quarterly Report on Form 10-Q filed on August 11, 2021).
- 10.17 Security Agreement, dated as of September 25, 2019, among the grantors party thereto and JPMorgan Chase Bank, N.A., as collateral agent (incorporated by reference to Exhibit 10.15 to the Company's Registration Statement on Form S-1 filed on April 12, 2021).
- 10.18
 Support and Services Agreement, dated as of October 1, 2018, among TaskUs, Inc. (formerly known as TU TopCo, Inc.), TaskUs Holdings, Inc. (formerly known as TaskUs, Inc.), Blackstone Capital Partners VII L.P., Blackstone Capital Partners Asia L.P., and Blackstone Management Partners L.L.C (incorporated by reference to Exhibit 10.16 to the Company's Registration Statement on Form S-1 filed on April 12, 2021).
- 10.19[†] Pay Change Memo, dated April 2, 2021, for Bryce Maddock (incorporated by reference to Exhibit 10.1 to the Company's Quarterly Report on Form 10-Q filed on May 10, 2022).
- 10.20† Founder Employment Agreement, dated as of June 2, 2015, by and between Jaspar Weir and TaskUs Holdings, Inc. (formerly known as TaskUs, Inc.) (incorporated by reference to Exhibit 10.2 to the Company's Quarterly Report on Form 10-Q filed on May 10, 2022).
- 10.21[†] Pay Change Memo, dated April 2, 2021, for Jaspar Weir (incorporated by reference to Exhibit 10.3 to the Company's Quarterly Report on Form 10-Q filed on May 10, 2022).
- 10.22† Merit Memo, dated February 18, 2021, for Jarrod Johnson (incorporated by reference to Exhibit 10.4 to the Company's Quarterly Report on Form 10-Q filed on May 10, 2022).
- 10.23[†] Form of Restricted Stock Unit Agreement under TaskUs, Inc. 2021 Omnibus Incentive Plan (incorporated by reference to Exhibit 10.5 to the Company's Quarterly Report on Form 10-Q filed on May 10, 2022).
- 10.24† Form of Option Agreement under TaskUs, Inc. 2021 Omnibus Incentive Plan (incorporated by reference to Exhibit 10.6 to the Company's Quarterly Report on Form 10-Q filed on May 10, 2022).
- 10.25[†] TaskUs, Inc. 2022 Employee Stock Purchase Plan (incorporated by reference to Exhibit 10.1 to the Company's Current Report on Form 8-K filed on June 17, 2022).
- 10.26[†] Form of Restricted Stock Unit Agreement under TaskUs, Inc. 2021 Omnibus Incentive Plan (incorporated by reference to Exhibit 10.2 to the Company's Quarterly Report on Form 10-Q filed on August 9, 2022).
- 10.27[†] Form of Option Agreement under TaskUs, Inc. 2021 Omnibus Incentive Plan (incorporated by reference to Exhibit 10.3 to the Company's Quarterly Report on Form 10-Q filed on August 9, 2022).
- 10.28† Amended and Restated Credit Agreement, dated as of September 25, 2019 and as amended and restated on September 7, 2022, among TU MidCo, Inc., TU BidCo, Inc., the guarantors party thereto from time to time, JPMorgan Chase Bank, N.A., as administrative agent, collateral agent, swing line lender and an L/C issuer, and the lenders and L/C issuers party thereto from time to time (incorporated by reference to Exhibit 10.1 to the Company's Quarterly Report on Form 10-Q filed on November 8, 2022).
- 10.29^{†*} Form of Restricted Stock Unit Agreement under TaskUs, Inc. 2021 Omnibus Incentive Plan.
- 10.30^{+*} Form of Option Agreement under TaskUs, Inc. 2021 Omnibus Incentive Plan.
- 10.31^{*} Amendment to Performance Stock Unit Agreement (Founder's Award) under TaskUs, Inc. 2021 Omnibus Incentive Plan.
- 10.32^{†*} Amendment to Option Agreement (Founder's Award) under TaskUs, Inc. 2021 Omnibus Incentive Plan.
- 10.33^{†*} Amendment to Restricted Stock Unit Agreement (Founder's Award) under TaskUs, Inc. 2021 Omnibus Incentive Plan.
- 10.34^{+*} Pay Change Memo, dated February 28, 2023, for Bryce Maddock.
- 10.35^{+*} Pay Change Memo, dated February 28, 2023, for Jaspar Weir.
- 21.1* <u>Subsidiaries of the Registrant</u>
- 23.1* Consent of KPMG LLP
- 31.1* Certification of Principal Executive Officer pursuant to Exchange Act Rules 13a-14(a) and 15d-14(a), as adopted pursuant to Section 302 of the Sarbanes-Oxley Act of 2002.



31.2*	Certification of Principal Financial Officer pursuant to Exchange Act Rules 13a-14(a) and 15d-14(a), as adopted pursuant to Section 302 of the Sarbanes-Oxley Act of 2002.
32.1**	Certification of Principal Executive Officer pursuant to 18 U.S.C. Section 1350, as adopted pursuant to Section 906 of the Sarbanes-Oxley Act of 2002.
32.2**	Certification of Principal Financial Officer pursuant to 18 U.S.C. Section 1350, as adopted pursuant to Section 906 of the Sarbanes-Oxley Act of 2002.
99.1*	Section 13(r) Disclosure.
101.INS	XBRL Instance Document- the instance document does not appear in the interactive data file because its XBRL tags are embedded within the inline XBRL document
101.SCH	Inline XBRL Taxonomy Extension Schema Document
101.CAL	Inline XBRL Taxonomy Extension Calculation Linkbase Document
101.LAB	Inline XBRL Taxonomy Extension Label Linkbase Document
101.PRE	Inline XBRL Taxonomy Extension Presentation Linkbase Document
101.DEF	Inline XBRL Taxonomy Extension Definition Linkbase Document
104	Cover Page Interactive Data File (formatted as Inline XBRL and contained in Exhibit 101)
* Filed her	rewith.

** Furnished herewith.

† Management contract or compensatory plan or arrangement.

The agreements and other documents filed as exhibits to this Annual Report are not intended to provide factual information or other disclosure other than with respect to the terms of the agreements or other documents themselves, and you should not rely on them for that purpose. In particular, any representations and warranties made by us in these agreements or other documents were made solely within the specific context of the relevant agreement or document and may not describe the actual state of affairs as of the date they were made or at any other time.

Item 16. Form 10-K Summary

None.

SIGNATURES

Pursuant to the requirements of Section 13 or 15(d) of the Securities Exchange Act of 1934, the registrant has duly caused this report to be signed on its behalf by the undersigned, thereunto duly authorized.

Date: March 6, 2023

TASKUS, INC.

By: /s/ Bryce Maddock

Name: Bryce Maddock Title: Chief Executive Officer

Pursuant to the requirements of the Securities Exchange Act of 1934, this report has been signed below by the following persons on behalf of the registrant and in the capacities and on the dates indicated.

Title	Date
Chief Executive Officer and Director	
(principal executive officer)	March 6, 2023
President and Director	March 6, 2023
Chief Financial Officer	
(principal financial officer)	March 6, 2023
Senior Vice President—Finance	
(principal accounting officer)	March 6, 2023
Director	March 6, 2023
Director	March 6, 2023
Director	March 6, 2023
Director	March 6, 2023
Director	March 6, 2023
Director	March 6, 2023
_	
Director	March 6, 2023
	Chief Executive Officer and Director (principal executive officer) President and Director Chief Financial Officer (principal financial officer) Senior Vice President—Finance (principal accounting officer) Director Director Director Director Director

96

RESTRICTED STOCK UNIT GRANT NOTICE UNDER THE TASKUS, INC. 2021 OMNIBUS INCENTIVE PLAN TIME-BASED VESTING AWARD

TaskUs, Inc., a Delaware corporation (the "<u>Company</u>"), pursuant to its 2021 Omnibus Incentive Plan (as it may be amended and/or restated from time to time, the "<u>Plan</u>"), hereby grants to the Participant the number of Restricted Stock Units set forth below. The Restricted Stock Units are subject to all of the terms and conditions as set forth herein, in the Restricted Stock Unit Agreement (attached hereto or previously provided to the Participant in connection with a prior grant), and in the Plan, all of which are incorporated herein in their entirety. Capitalized terms not otherwise defined herein shall have the meaning set forth in the Plan.

Participant: [Insert Participant Name]

Date of Grant: [•]

Vesting Reference Date: [•]

Number of Restricted Stock Units: [•]

Vesting Schedule: Provided the Participant has not undergone a Termination at the time of the applicable vesting date (or event):

[•%] of the Restricted Stock Units (rounded down to the nearest whole share) will vest on the first anniversary of the Vesting Reference Date;

• [Insert Vesting Schedule]

Notwithstanding the foregoing, if (i) in connection with a Change in Control, the Restricted Stock Units would not otherwise be continued, converted, assumed, or replaced by the Company, a member of the Company Group or a successor entity thereto, then such Restricted Stock Units shall vest in full upon such Change in Control; or (ii) at any time following a Change in Control in which the Restricted Stock Units are continued, converted, assumed, or replaced by the Company, a member of the Company Group or a successor entity thereto, the Participant undergoes a Termination by (x) the Service Recipient without Cause or (y) reason of the Participant's death or Disability, in each of cases (x) and (y), then such Restricted Stock Units shall vest in full upon such Termination.

For the avoidance of doubt, no Termination shall occur unless the Participant is no longer providing any services (whether as an employee, director, consultant or otherwise) to any member of the Company Group.

* * *

TASKUS, INC.

By: Bryce Maddock Title: Chief Executive Officer

THE UNDERSIGNED PARTICIPANT ACKNOWLEDGES RECEIPT OF THIS RESTRICTED STOCK UNIT GRANT NOTICE, THE RESTRICTED STOCK UNIT AGREEMENT AND THE PLAN, AND, AS AN EXPRESS CONDITION TO THE GRANT OF RESTRICTED STOCK UNITS HEREUNDER, AGREES TO BE BOUND BY THE TERMS OF THIS RESTRICTED STOCK UNIT GRANT NOTICE, THE RESTRICTED STOCK UNIT AGREEMENT AND THE PLAN.

PARTICIPANT¹

(Electronic signature to be captured via E*TRADE online acceptance)

¹ To the extent that the Company has established, either itself or through a third-party plan administrator, the ability to accept this award electronically, such acceptance shall constitute the Participant's signature hereto.

[Signature Page to Restricted Stock Unit Grant Notice]

TIME-BASED RESTRICTED STOCK UNIT AGREEMENT UNDER THE TASKUS, INC. 2021 OMNIBUS INCENTIVE PLAN

Pursuant to the Restricted Stock Unit Grant Notice (the "Grant Notice") delivered to the Participant (as defined in the Grant Notice), and subject to the terms of this Restricted Stock Unit Agreement (this "Restricted Stock Unit Agreement") and the TaskUs, Inc. 2021 Omnibus Incentive Plan, as it may be amended and restated from time to time (the "Plan"), TaskUs, Inc., a Delaware corporation (the "Company"), and the Participant agree as follows. Capitalized terms not otherwise defined herein shall have the same meaning as set forth in the Plan.

1. <u>Grant of Restricted Stock Units</u>. Subject to the terms and conditions set forth herein and in the Plan, the Company hereby grants to the Participant the number of Restricted Stock Units provided in the Grant Notice (with each Restricted Stock Unit representing an unfunded, unsecured right to receive one share of Class A Common Stock). The Company may make one or more additional grants of Restricted Stock Unit Agreement by providing the Participant with a new grant notice, which may also include any terms and conditions differing from this Restricted Stock Unit Agreement to the extent provided therein. The Company reserves all rights with respect to the granting of additional Restricted Stock Units hereunder and makes no implied promise to grant additional Restricted Stock Units.

Notice.

2. Vesting. Subject to the conditions contained herein and in the Plan, the Restricted Stock Units shall vest as provided in the Grant

3. <u>Settlement of Restricted Stock Units</u>. Subject to any election by the Committee pursuant to Section 9(d)(ii) of the Plan, the Company will deliver to the Participant, without charge, as soon as reasonably practicable (and, in any event, within two and one-half months) following the applicable vesting date, one share of Class A Common Stock for each Restricted Stock Unit (as adjusted under the Plan, as applicable) which becomes vested hereunder and such vested Restricted Stock Unit shall be cancelled upon such delivery. The Company shall either (a) deliver, or cause to be delivered, to the Participant a certificate or certificates therefor, registered in the Participant's name or (b) cause such shares of Class A Common Stock to be credited to the Participant's account at the third party plan administrator. Notwithstanding anything in this Restricted Stock Unit Agreement to the contrary, the Company shall have no obligation to issue or transfer any shares of Class A Common Stock as contemplated by this Restricted Stock Unit Agreement unless and until such issuance or transfer complies with all relevant provisions of law and the requirements of any stock exchange on which the Company's shares of Class A Common Stock are listed for trading.

4. <u>Treatment of Restricted Stock Units upon Termination</u>. The provisions of Section 9(c)(ii) of the Plan are incorporated herein by reference and made a part hereof, subject to the Vesting Schedule as provided in the Grant Notice (and for the avoidance for doubt, in the event of any conflict of the Grant Notice and Section 9(c)(ii) of the Plan, the provisions of the Grant Notice will prevail).

5. Company; Participant.

(a) The term "Company" as used in this Restricted Stock Unit Agreement with reference to employment or service shall include the applicable Service Recipient.

(b) Whenever the word "Participant" is used in any provision of this Restricted Stock Unit Agreement under circumstances where the provision should logically be construed to apply to the executors, the administrators, or the person or persons to whom the Restricted Stock Units may be transferred in accordance with Section 13(b) of the Plan, the word "Participant" shall be deemed to include such person or persons.

6. <u>Non-Transferability</u>. The Restricted Stock Units are not transferable by the Participant except to Permitted Transferees in accordance with Section 13(b) of the Plan. Except as

otherwise provided herein, no assignment or transfer of the Restricted Stock Units, or of the rights represented thereby, whether voluntary or involuntary, by operation of law or otherwise, shall vest in the assignee or transferee any interest or right herein whatsoever, but immediately upon such assignment or transfer the Restricted Stock Units shall terminate and become of no further effect.

7. **<u>Rights as Stockholder</u>**. Subject to any payments to be provided to the Participant in accordance with the Grant Notice and Section 13(c)(iii) of the Plan, the Participant or a Permitted Transferee shall have no rights as a stockholder with respect to any share of Class A Common Stock underlying a Restricted Stock Unit unless and until the Participant shall have become the holder of record or the beneficial owner of such Class A Common Stock, and no adjustment shall be made for dividends or distributions or other rights in respect of such share of Class A Common Stock for which the record date is prior to the date upon which the Participant shall become the holder of record or the beneficial owner thereof.

8. Tax Withholding. The provisions of Section 13(d) of the Plan are incorporated herein by reference and made a part hereof.

9. <u>Notice</u>. Every notice or other communication relating to this Restricted Stock Unit Agreement between the Company and the Participant shall be in writing, which may include by electronic mail, and shall be mailed to or delivered to the party for whom it is intended at such address as may from time to time be designated by such party in a notice mailed or delivered to the other party as herein provided; *provided*, that, unless and until some other address be so designated, all notices or communications by the Participant to the Company shall be mailed or delivered to the Company at its principal executive office, to the attention of the Company's VP Legal, Corporate Secretary or its designee, and all notices or communications by the Company to the Participant may be given to the Participant personally or may be mailed to the Participant at the Participant and any third-party plan administrator shall be mailed, delivered, transmitted or sent in accordance with the procedures established by such third-party plan administrator and communicated to the Participant from time to time.

10. No Right to Continued Service. This Restricted Stock Unit Agreement does not confer upon the Participant any right to continue as an employee or service provider to the Service Recipient or any other member of the Company Group.

11. <u>Binding Effect</u>. This Restricted Stock Unit Agreement shall be binding upon the heirs, executors, administrators and successors of the parties hereto.

12. <u>Waiver and Amendments</u>. Except as otherwise set forth in Section 12 of the Plan, any waiver, alteration, amendment or modification of any of the terms of this Restricted Stock Unit Agreement shall be valid only if made in writing and signed by the parties hereto; *provided, however*, that any such waiver, alteration, amendment or modification is consented to on the Company's behalf by the Committee. No waiver by either of the parties hereto of their rights hereunder shall be deemed to constitute a waiver with respect to any subsequent occurrences or transactions hereunder unless such waiver specifically states that it is to be construed as a continuing waiver.

13. <u>Clawback/Forfeiture</u>. This Restricted Stock Unit Agreement shall be subject to reduction, cancellation, forfeiture or recoupment to the extent necessary to comply with (i) any clawback, forfeiture or other similar policy adopted by the Board or the Committee and as in effect from time to time; and (ii) Applicable Law. In addition, if the Participant receives any amount in excess of what the Participant should have received under the terms of this Restricted Stock Unit Agreement for any reason (including without limitation by reason of a financial restatement, mistake in calculations or other administrative error), then the Participant shall be required to repay any such excess amount to the Company.

14. Detrimental Activity. Notwithstanding anything to the contrary contained herein or in the Plan, if the Participant has engaged in or engages in any Detrimental Activity, as determined by the Committee, then the Committee may, in its sole discretion, take actions permitted under the Plan,

including, but not limited to: (i) cancelling any and all Restricted Stock Unit, or (ii) requiring that the Participant forfeit any gain realized on the settlement of the Restricted Stock Unit or the disposition of any Class A Common Stock received upon settlement of the Restricted Stock Units, and repay such gain to the Company.

15. Right to Offset. The provisions of Section 13(x) of the Plan are incorporated herein by reference and made a part hereof.

15. <u>Governing Law</u>. This Restricted Stock Unit Agreement shall be construed and interpreted in accordance with the laws of the State of Delaware, without regard to the principles of conflicts of law thereof. Notwithstanding anything contained in this Restricted Stock Unit Agreement, the Grant Notice or the Plan to the contrary, if any suit or claim is instituted by the Participant or the Company relating to this Restricted Stock Unit Agreement, the Grant Notice or the Plan, the Participant hereby submits to the exclusive jurisdiction of and venue in the courts of Delaware.

16. **Plan**. The terms and provisions of the Plan are incorporated herein by reference. In the event of a conflict or inconsistency between the terms and provisions of the Plan and the provisions of this Restricted Stock Unit Agreement (including the Grant Notice), the Plan shall govern and control.

17. <u>Section 409A</u>. It is intended that the Restricted Stock Units granted hereunder shall be exempt from Section 409A of the Code pursuant to the "short-term deferral" rule applicable to such section, as set forth in the regulations or other guidance published by the Internal Revenue Service thereunder and shall be interpreted as such.

18. <u>Imposition of Other Requirements</u>. The Company reserves the right to impose other requirements on the Participant's participation in the Plan, on the Restricted Stock Unit and on any shares of Class A Common Stock acquired under the Plan, to the extent that the Company, in its sole discretion, determines it is necessary or advisable for legal or administrative reasons, and to require the Participant to sign any additional agreements or undertakings that may be necessary to accomplish the foregoing.

19. <u>Electronic Delivery and Acceptance</u>. The Company may, in its sole discretion, decide to deliver any documents related to current or future participation in the Plan by electronic means. The Participant hereby consents to receive such documents by electronic delivery and agrees to participate in the Plan through an on-line or electronic system established and maintained by the Company or a third party designated by the Company.

20. <u>Entire Agreement</u>. This Restricted Stock Unit Agreement (including, without limitation, all exhibits attached hereto), the Grant Notice and the Plan constitute the entire agreement of the parties hereto in respect of the subject matter contained herein and supersede all prior agreements and understandings of the parties, oral and written, with respect to such subject matter.

OPTION GRANT NOTICE UNDER THE TASKUS, INC. 2021 OMNIBUS INCENTIVE PLAN

TaskUs, Inc., a Delaware corporation (the "<u>Company</u>"), pursuant to its 2021 Omnibus Incentive Plan (as it may be amended and/or restated from time to time, the "<u>Plan</u>"), hereby grants to the Participant the number of Options (each Option representing the right to purchase one share of Class A Common Stock) set forth below, at an Exercise Price per share as set forth below. The Options are subject to all of the terms and conditions as set forth herein, in the Option Agreement (attached hereto or previously provided to the Participant in connection with a prior grant), and in the Plan, all of which are incorporated herein in their entirety. Capitalized terms not otherwise defined herein shall have the meaning set forth in the Plan.

Participant: [Insert Participant Name]

Date of Grant: [•]

Vesting Reference Date: [•]

Number of Options: [Insert Number of Options Granted]

Exercise Price: *\$*[*Insert Exercise Price*]

Option Period Expiration Date: 10th anniversary of Grant Date

Type of Option: Non-Qualified Stock Option

Vesting Schedule: Provided the Participant has not undergone a Termination at the time of the applicable vesting date (or event):

- [•%] of the Options (rounded down to the nearest whole share) will vest on the first anniversary of the Vesting Reference Date;
- [Insert Vesting Schedule]

Notwithstanding the foregoing, if (i) in connection with a Change in Control, the Options would not otherwise be continued, converted, assumed, or replaced by the Company, a member of the Company Group or a successor entity thereto, then such Options shall vest in full upon such Change in Control; or (ii) at any time following a Change in Control in which the Options are continued, converted, assumed, or replaced by the Company, a member of the Company Group or a successor entity thereto, the Participant undergoes a Termination by (x) the Service Recipient without Cause or (y) reason of the Participant's death or Disability, in each of cases (x) and (y), then such Options shall vest in full upon such Termination.

For the avoidance of doubt, no Termination shall occur unless the Participant is no longer providing any services (whether as an employee, director, consultant or otherwise) to any member of the Company Group.

* * *

TASKUS, INC.

By: Bryce Maddock Title: Chief Executive Officer

THE UNDERSIGNED PARTICIPANT ACKNOWLEDGES RECEIPT OF THIS OPTION GRANT NOTICE, THE OPTION AGREEMENT AND THE PLAN, AND, AS AN EXPRESS CONDITION TO THE GRANT OF OPTIONS HEREUNDER, AGREES TO BE BOUND BY THE TERMS OF THIS OPTION GRANT NOTICE, THE OPTION AGREEMENT AND THE PLAN.

PARTICIPANT¹

(Electronic signature to be captured via E*TRADE online acceptance)

 1 To the extent that the Company has established, either itself or through a third-party plan administrator, the ability to accept this award electronically, such acceptance shall constitute the Participant's signature hereto.

[Signature Page to Option Grant Notice]

OPTION AGREEMENT UNDER THE TASKUS, INC. 2021 OMNIBUS INCENTIVE PLAN

Pursuant to the Option Grant Notice (the "<u>Grant Notice</u>") delivered to the Participant (as defined in the Grant Notice), and subject to the terms of this Option Agreement (this "<u>Option Agreement</u>") and the TaskUs, Inc. 2021 Omnibus Incentive Plan, as it may be amended and restated from time to time (the "<u>Plan</u>"), TaskUs, Inc., a Delaware corporation (the "<u>Company</u>"), and the Participant agree as follows. Capitalized terms not otherwise defined herein shall have the same meaning as set forth in the Plan.

1. **Grant of Option**. Subject to the terms and conditions set forth herein and in the Plan, the Company hereby grants to the Participant the number of Options provided in the Grant Notice (with each Option representing the right to purchase one share of Class A Common Stock), at an Exercise Price per share as provided in the Grant Notice. The Company may make one or more additional grants of Options to the Participant under this Option Agreement by providing the Participant with a new grant notice, which may also include any terms and conditions differing from this Option Agreement to the extent provided therein. The Company reserves all rights with respect to the granting of additional Options hereunder and makes no implied promise to grant additional Options.

2. <u>Vesting</u>. Subject to the conditions contained herein and in the Plan, the Options shall vest as provided in the Grant Notice.

3. **Exercise of Options Following Termination**. The provisions of Section 7(c)(ii) of the Plan are incorporated herein by reference and made a part hereof, subject to the Vesting Schedule as provided in the Grant Notice (and for the avoidance for doubt, in the event of any conflict of the Grant Notice and Section 7(c)(ii) of the Plan, the provisions of the Grant Notice will prevail).

4. <u>Method of Exercising Options</u>. The Options may be exercised by the delivery of notice of the number of Options that are being exercised accompanied by payment in full of the Exercise Price applicable to the Options so exercised. Such notice shall be delivered either (a) in writing to the Company at its principal office or at such other address as may be established by the Committee, to the attention of the Company's VP Legal, Corporate Secretary or its designee; or (b) to a third-party plan administrator as may be arranged for by the Company or the Committee from time to time for purposes of the administration of outstanding Options under the Plan, in the case of either (a) or (b), as communicated to the Participant by the Company from time to time. Payment of the aggregate Exercise Price may be made using any of the methods described in Section 7(d)(i) or (ii) of the Plan; provided, that the Participant shall obtain written consent from the Committee prior to the use of the methods described in Section 7(d)(ii)(A) of the Plan.

5. **Issuance of Class A Common Stock.** Following the exercise of an Option hereunder, as promptly as practical after receipt of such notification and full payment of such Exercise Price and any required income or other tax withholding amount (as provided in <u>Section 9</u> hereof), the Company shall issue or transfer, or cause such issue or transfer, to the Participant the number of shares of Class A Common Stock with respect to which the Options have been so exercised, and shall either (a) deliver, or cause to be delivered, to the Participant, a certificate or certificates therefor, registered in the Participant's name or (b) cause such shares of Class A Common Stock to be credited to the Participant's account at the third-party plan administrator.

6. <u>Company; Participant</u>.

(a) The term "Company" as used in this Option Agreement with reference to employment or service shall include the applicable Service Recipient.

(b) Whenever the word "Participant" is used in any provision of this Option Agreement under circumstances where the provision should logically be construed to apply to the executors, the administrators, or the person or persons to whom the Options may be transferred in

accordance with Section 13(b) of the Plan, the word "Participant" shall be deemed to include such person or persons.

7. <u>Non-Transferability</u>. The Options are not transferable by the Participant except to Permitted Transferees in accordance with Section 13(b) of the Plan. Except as otherwise provided herein, no assignment or transfer of the Options, or of the rights represented thereby, whether voluntary or involuntary, by operation of law or otherwise, shall vest in the assignee or transferee any interest or right herein whatsoever, but immediately upon such assignment or transfer the Options shall terminate and become of no further effect.

8. **<u>Rights as Stockholder</u>**. The Participant or a Permitted Transferee of the Options shall have no rights as a stockholder with respect to any share of Class A Common Stock covered by an Option unless and until the Participant shall have become the holder of record or the beneficial owner of such share of Class A Common Stock, and no adjustment shall be made for dividends or distributions or other rights in respect of such share of Class A Common Stock for which the record date is prior to the date upon which the Participant shall become the holder of record or the beneficial owner thereof.

9. **Tax Withholding**. The provisions of Section 13(d) of the Plan are incorporated herein by reference and made a part hereof.

10. Notice. Every notice or other communication relating to this Option Agreement between the Company and the Participant shall be in writing, which may include by electronic mail, and shall be mailed to or delivered to the party for whom it is intended at such address as may from time to time be designated by such party in a notice mailed or delivered to the other party as herein provided; provided, that, unless and until some other address be so designated, all notices or communications by the Participant to the Company shall be mailed or delivered to the Company shall be mailed or delivered to the Company at its principal executive office, to the attention of the Company's VP Legal, Corporate Secretary or its designee, and all notices or communications by the Company to the Participant may be given to the Participant personally or may be mailed to the Participant at the Participant and any third-party plan administrator shall be mailed, delivered, transmitted or sent in accordance with the procedures established by such third-party plan administrator and communicated to the Participant from time to time.

11. **No Right to Continued Service**. This Option Agreement does not confer upon the Participant any right to continue as an employee or service provider to the Service Recipient or any other member of the Company Group.

12. **Binding Effect**. This Option Agreement shall be binding upon the heirs, executors, administrators and successors of the

13. <u>Waiver and Amendments</u>. Except as otherwise set forth in Section 12 of the Plan, any waiver, alteration, amendment or modification of any of the terms of this Option Agreement shall be valid only if made in writing and signed by the parties hereto; <u>provided</u>, <u>however</u>, that any such waiver, alteration, amendment or modification is consented to on the Company's behalf by the Committee. No waiver by either of the parties hereto of their rights hereunder shall be deemed to constitute a waiver with respect to any subsequent occurrences or transactions hereunder unless such waiver specifically states that it is to be construed as a continuing waiver.

14. <u>**Clawback/Repayment**</u>. This Option Agreement shall be subject to reduction, cancellation, forfeiture or recoupment to the extent necessary to comply with (i) any clawback, forfeiture or other similar policy adopted by the Board or the Committee and as in effect from time to time; and (ii) Applicable Law. In addition, if the Participant receives any amount in excess of what the Participant should have received under the terms of this Option Agreement for any reason (including, without limitation, by reason of a financial restatement, mistake in calculations or other administrative error), then the Participant shall be required to repay any such excess amount to the Company.

15. **Detrimental Activity.** Notwithstanding anything to the contrary contained herein or in the Plan, if the Participant has engaged in or engages in any Detrimental Activity, as

determined by the Committee, then the Committee may, in its sole discretion, take actions permitted under the Plan, including, but not limited to: (i) cancelling any and all Option, or (ii) requiring that the Participant forfeit any gain realized on the exercise of the Options or the disposition of any Class A Common Stock received upon exercise of the Options, and repay such gain to the Company.

16. **<u>Right to Offset</u>**. The provisions of Section 13(x) of the Plan are incorporated herein by reference and made a part hereof.

17. **Governing Law**. This Option Agreement shall be construed and interpreted in accordance with the laws of the State of Delaware, without regard to the principles of conflicts of law thereof. Notwithstanding anything contained in this Option Agreement, the Grant Notice or the Plan to the contrary, if any suit or claim is instituted by the Participant or the Company relating to this Option Agreement, the Grant Notice or the Plan, the Participant hereby submits to the exclusive jurisdiction of and venue in the courts of Delaware.

18. <u>Plan</u>. The terms and provisions of the Plan are incorporated herein by reference. In the event of a conflict or inconsistency between the terms and provisions of the Plan and the provisions of this Option Agreement (including the Grant Notice), the Plan shall govern and control.

19. <u>Imposition of Other Requirements</u>. The Company reserves the right to impose other requirements on the Participant's participation in the Plan, on the Option and on any Class A Common Stock acquired under the Plan, to the extent that the Company, in its sole discretion, determines it is necessary or advisable for legal or administrative reasons, and to require the Participant to sign any additional agreements or undertakings that may be necessary to accomplish the foregoing.

20. <u>Electronic Delivery and Acceptance</u>. The Company may, in its sole discretion, decide to deliver any documents related to current or future participation in the Plan by electronic means. The Participant hereby consents to receive such documents by electronic delivery and agrees to participate in the Plan through an on-line or electronic system established and maintained by the Company or a third party designated by the Company.

21. <u>Entire Agreement</u>. This Option Agreement (including, without limitation, all exhibits attached hereto), the Grant Notice and the Plan constitute the entire agreement of the parties hereto in respect of the subject matter contained herein and supersede all prior agreements and understandings of the parties, oral and written, with respect to such subject matter.

AMENDMENT TO PERFORMANCE STOCK UNIT AGREEMENT UNDER THE TASKUS, INC. 2021 OMNIBUS INCENTIVE PLAN

Pursuant to the Performance Stock Unit Grant Notice (the "*Grant Notice*") delivered to the Participant (as defined in the Grant Notice) with a Grant Date of June 10, 2021, and subject to the terms of the Performance Stock Unit Agreement attached thereto (the "*Performance Stock Unit Agreement*") and the TaskUs, Inc. 2021 Omnibus Incentive Plan, as it may be amended and restated from time to time (the "*Plan*"), TaskUs, Inc., a Delaware corporation (the "*Company*"), and the Participant agree that the Section 8 of the Performance Stock Unit Agreement shall be amended as follows.

8. Tax Withholding. The provisions of Section 13(d) of the Plan are incorporated herein by reference and made a part hereof.

TaskUs, Inc.

By: Claudia Walsh Title: General Counsel

THE UNDERSIGNED PARTICIPANT ACKNOWLEDGES RECEIPT OF THIS AMENDMENT TO PERFORMANCE STOCK UNIT AGREEMENT, AND, AS AN EXPRESS CONDITION TO THE GRANT OF PERFORMANCE STOCK UNITS HEREUNDER, AGREES TO BE BOUND BY THE TERMS OF THIS AMENDMENT TO PERFORMANCE STOCK UNIT AGREEMENT.

PARTICIPANT¹

¹ To the extent that the Company has established, either itself or through a third-party plan administrator, the ability to accept this award electronically, such acceptance shall constitute the Participant's signature hereto.

AMENDMENT TO OPTION AGREEMENT UNDER THE TASKUS, INC. 2021 OMNIBUS INCENTIVE PLAN

Pursuant to the Option Award (the "*Grant Notice*") delivered to the Participant (as defined in the Grant Notice) with a Grant Date of June 10, 2021, and subject to the terms of the Option Agreement attached thereto (this "*Option Agreement*") and the TaskUs, Inc. 2021 Omnibus Incentive Plan, as it may be amended and restated from time to time (the "*Plan*"), TaskUs, Inc., a Delaware corporation (the "*Company*"), and the Participant agree that the Section 9 of the Option Agreement shall be amended as follows.

9. Tax Withholding. The provisions of Section 13(d) of the Plan are incorporated herein by reference and made a part hereof.

TaskUs, Inc.

By: Claudia Walsh Title: General Counsel

THE UNDERSIGNED PARTICIPANT ACKNOWLEDGES RECEIPT OF THIS AMENDMENT TO OPTION AGREEMENT, AND, AS AN EXPRESS CONDITION TO THE GRANT OF OPTIONS HEREUNDER, AGREES TO BE BOUND BY THE TERMS OF THIS AMENDMENT TO OPTION AGREEMENT.

PARTICIPANT¹

¹ To the extent that the Company has established, either itself or through a third-party plan administrator, the ability to accept this award electronically, such acceptance shall constitute the Participant's signature hereto.

AMENDMENT TO TIME-BASED RESTRICTED STOCK UNIT AGREEMENT UNDER THE TASKUS, INC. 2021 OMNIBUS INCENTIVE PLAN

Pursuant to the Restricted Stock Unit Grant Notice (the "Grant Notice") delivered to the Participant (as defined in the Grant Notice) with a Grant Date of June 10, 2021, and subject to the terms of the Restricted Stock Unit Agreement attached thereto (the "Restricted Stock Unit Agreement") and the TaskUs, Inc. 2021 Omnibus Incentive Plan, as it may be amended and restated from time to time (the "Plan"), TaskUs, Inc., a Delaware corporation (the "Company"), and the Participant agree that the Section 8 of the Restricted Stock Unit Agreement shall be amended as follows.

8. Tax Withholding. The provisions of Section 13(d) of the Plan are incorporated herein by reference and made a part hereof.

TaskUs, Inc.

By: Claudia Walsh Title: General Counsel

THE UNDERSIGNED PARTICIPANT ACKNOWLEDGES RECEIPT OF THIS AMENDMENT TO RESTRICTED STOCK UNIT AGREEMENT, AND, AS AN EXPRESS CONDITION TO THE GRANT OF RESTRICTED STOCK UNITS HEREUNDER, AGREES TO BE BOUND BY THE TERMS OF THIS AMENDMENT TO RESTRICTED STOCK UNIT AGREEMENT.

PARTICIPANT¹

¹ To the extent that the Company has established, either itself or through a third-party plan administrator, the ability to accept this award electronically, such acceptance shall constitute the Participant's signature hereto.



Pay Memo: Bryce Maddock

EID:

Dear Bryce,

Congratulations! Effective February 1, 2023, your base salary as CEO will increase to \$40,000.

Current Base Salary	\$30,000.00
New Base Salary	\$40,000.00
Bonus	\$0

Further, your 401(k) contributions are currently set up for a 58% deduction of your base salary. In order to obtain the \$22,500 at year end, your 401(k) deductions should be changed to 57%. It is highly recommended that you review your contributions no later than March 15, 2023.

Additionally, your company paid life insurance will be adjusted to \$40,000 which is the maximum amount for your base salary.

You will be paid in accordance with TaskUs' standard payroll practices and subject to all withholdings and deductions required by law. All other terms and conditions of your employment remain the same.

I have read and understand the foregoing provisions of this Memo. Agreed to and accepted by:

/s/ Bryce Maddock

February 28, 2023

Bryce Maddock

Date



Pay Memo: Jaspar Weir

EID:

Dear Jaspar,

Congratulations! Effective February 1, 2023, your base salary as President will increase to \$40,000.

Current Base Salary	\$30,000.00
New Base Salary	\$40,000.00
Bonus	\$0

Further, your 401(k) contributions are currently set up for a 38% deduction of your base salary. In order to obtain the \$22,500 at year end, your 401(k) deductions should be changed to 57%. It is highly recommended that you review your contributions no later than March 15, 2023.

Additionally, your company paid life insurance will be adjusted to \$40,000 which is the maximum amount for your base salary.

You will be paid in accordance with TaskUs' standard payroll practices and subject to all withholdings and deductions required by law. All other terms and conditions of your employment remain the same.

I have read and understand the foregoing provisions of this Memo. Agreed to and accepted by:

/s/Jaspar Weir

Date

February 28, 2023

Jaspar Weir

Subsidiaries of TaskUs, Inc.

Name of Subsidiary

TU MidCo, Inc. TU BidCo, Inc. TaskUs Holdings, Inc. LizardBear Tasking Inc. Ridiculously Good Outsourcing, Inc. TaskUs Colombia SAS TaskUs Greece Single Member Private Company TaskUs India Private Limited TaskUs Ireland Private Limited TaskUs Limited TaskUs USA, LLC TaskUs Holdings, Inc., Taiwan Branch TaskUs, S.A. de C.V. TaskUs Japan, G.K. TaskUs Outsourcing Japan, G.K. TaskUs Outsourcing Philippines Inc. TaskUs Malaysia Sdn, Bhd. TaskUs Croatia d.o.o. TaskUs SB d.o.o. Beograd

Jurisdiction of Incorporation or Organization

Delaware Delaware Delaware Philippines Canada Colombia Greece India Ireland United Kingdom Delaware Taiwan Mexico Japan Japan Philippines Malaysia Croatia Serbia

Consent of Independent Registered Public Accounting Firm

We consent to the incorporation by reference in the registration statement (No. 333-256996) on Form S-8 of our report dated March 6, 2023, with respect to the consolidated financial statements of TaskUs, Inc.

/s/ KPMG LLP

Los Angeles, California

March 6, 2023

CERTIFICATION OF CHIEF EXECUTIVE OFFICER PURSUANT TO SECTION 302 OF THE SARBANES-OXLEY ACT OF 2002

I, Bryce Maddock, certify that:

- 1. I have reviewed this Annual Report on Form 10-K for the fiscal year ended December 31, 2022 of TaskUs, Inc.;
- Based on my knowledge, this report does not contain any untrue statement of a material fact or omit to state a material fact necessary to make the statements made, in light of the circumstances under which such statements were made, not misleading with respect to the period covered by this report;
- 3. Based on my knowledge, the financial statements, and other financial information included in this report, fairly present in all material respects the financial condition, results of operations and cash flows of the registrant as of, and for, the periods presented in this report;
- 4. The registrant's other certifying officer and I are responsible for establishing and maintaining disclosure controls and procedures (as defined in Exchange Act Rules 13a-15(e) and 15d-15(e)) and internal control over financial reporting (as defined in Exchange Act Rules 13a-15(f) and 15d-15(f)) for the registrant and have:
 - (a) Designed such disclosure controls and procedures, or caused such disclosure controls and procedures to be designed under our supervision, to ensure that material information relating to the registrant, including its consolidated subsidiaries, is made known to us by others within those entities, particularly during the period in which this report is being prepared;
 - (b) Designed such internal control over financial reporting, or caused such internal control over financial reporting to be designed under our supervision, to provide reasonable assurance regarding the reliability of financial reporting and the preparation of financial statements for external purposes in accordance with generally accepted accounting principles;
 - (c) Evaluated the effectiveness of the registrant's disclosure controls and procedures and presented in this report our conclusions about the effectiveness of the disclosure controls and procedures, as of the end of the period covered by this report based on such evaluation; and
 - (d) Disclosed in this report any change in the registrant's internal control over financial reporting that occurred during the registrant's most recent fiscal quarter (the registrant's fourth fiscal quarter in the case of an annual report) that has materially affected, or is reasonably likely to materially affect, the registrant's internal control over financial reporting; and
- 5. The registrant's other certifying officer and I have disclosed, based on our most recent evaluation of internal control over financial reporting, to the registrant's auditors and the audit committee of the registrant's board of directors (or persons performing the equivalent functions):
 - (a) All significant deficiencies and material weaknesses in the design or operation of internal control over financial reporting which are reasonably likely to adversely affect the registrant's ability to record, process, summarize and report financial information; and
 - (b) Any fraud, whether or not material, that involves management or other employees who have a significant role in the registrant's internal control over financial reporting.

Date: March 6, 2023

/s/ Bryce Maddock Bryce Maddock Chief Executive Officer (Principal Executive Officer)

CERTIFICATION OF CHIEF FINANCIAL OFFICER PURSUANT TO SECTION 302 SARBANES-OXLEY ACT OF 2002

I, Balaji Sekar, certify that:

- 1. I have reviewed this Annual Report on Form 10-K for the fiscal year ended December 31, 2022 of TaskUs, Inc.;
- Based on my knowledge, this report does not contain any untrue statement of a material fact or omit to state a material fact necessary to make the statements made, in light of the circumstances under which such statements were made, not misleading with respect to the period covered by this report;
- 3. Based on my knowledge, the financial statements, and other financial information included in this report, fairly present in all material respects the financial condition, results of operations and cash flows of the registrant as of, and for, the periods presented in this report;
- 4. The registrant's other certifying officer and I are responsible for establishing and maintaining disclosure controls and procedures (as defined in Exchange Act Rules 13a-15(e) and 15d-15(e)) and internal control over financial reporting (as defined in Exchange Act Rules 13a-15(f) and 15d-15(f)) for the registrant and have:
 - (a) Designed such disclosure controls and procedures, or caused such disclosure controls and procedures to be designed under our supervision, to ensure that material information relating to the registrant, including its consolidated subsidiaries, is made known to us by others within those entities, particularly during the period in which this report is being prepared;
 - (b) Designed such internal control over financial reporting, or caused such internal control over financial reporting to be designed under our supervision, to provide reasonable assurance regarding the reliability of financial reporting and the preparation of financial statements for external purposes in accordance with generally accepted accounting principles;
 - (c) Evaluated the effectiveness of the registrant's disclosure controls and procedures and presented in this report our conclusions about the effectiveness of the disclosure controls and procedures, as of the end of the period covered by this report based on such evaluation; and
 - (d) Disclosed in this report any change in the registrant's internal control over financial reporting that occurred during the registrant's most recent fiscal quarter (the registrant's fourth fiscal quarter in the case of an annual report) that has materially affected, or is reasonably likely to materially affect, the registrant's internal control over financial reporting; and
- 5. The registrant's other certifying officer and I have disclosed, based on our most recent evaluation of internal control over financial reporting, to the registrant's auditors and the audit committee of the registrant's board of directors (or persons performing the equivalent functions):
 - (a) All significant deficiencies and material weaknesses in the design or operation of internal control over financial reporting which are reasonably likely to adversely affect the registrant's ability to record, process, summarize and report financial information; and
 - (b) Any fraud, whether or not material, that involves management or other employees who have a significant role in the registrant's internal control over financial reporting.

Date: March 6, 2023

/s/ Balaji Sekar

Balaji Sekar Chief Financial Officer (Principal Financial Officer)

CERTIFICATION PURSUANT TO 18 U.S.C. SECTION 1350, AS ADOPTED PURSUANT TO SECTION 906 OF THE SARBANES-OXLEY ACT OF 2002

In connection with the Annual Report on Form 10-K of TaskUs, Inc. (the "<u>Company</u>") for the year ended December 31, 2022 as filed with the Securities and Exchange Commission on the date hereof (the "<u>Report</u>"), I, Bryce Maddock, Chief Executive Officer of the Company, certify, pursuant to 18 U.S.C. Section 1350, as adopted pursuant to Section 906 of the Sarbanes-Oxley Act of 2002, that to my knowledge:

- 1. The Report fully complies with the requirements of Section 13(a) or 15(d) of the Securities Exchange Act of 1934; and
- 2. The information contained in the Report fairly presents, in all material respects, the financial condition and results of operations of the Company.

/s/ Bryce Maddock Bryce Maddock Chief Executive Officer (Principal Executive Officer)

Date: March 6, 2023

CERTIFICATION PURSUANT TO 18 U.S.C. SECTION 1350, AS ADOPTED PURSUANT TO SECTION 906 OF THE SARBANES-OXLEY ACT OF 2002

In connection with the Annual Report on Form 10-K of TaskUs, Inc. (the "<u>Company</u>") for the fiscal year ended December 31, 2022 as filed with the Securities and Exchange Commission on the date hereof (the "<u>Report</u>"), I, Balaji Sekar, Chief Financial Officer of the Company, certify, pursuant to 18 U.S.C. Section 1350, as adopted pursuant to Section 906 of the Sarbanes-Oxley Act of 2002, that to my knowledge:

- 1. The Report fully complies with the requirements of Section 13(a) or 15(d) of the Securities Exchange Act of 1934; and
- 2. The information contained in the Report fairly presents, in all material respects, the financial condition and results of operations of the Company.

/s/ Balaji Sekar Balaji Sekar

Chief Financial Officer (Principal Financial Officer)

Date: March 6, 2023

Section 13(r) Disclosure

The disclosure reproduced below was initially included in the Annual Report on Form 10-K filed with the Securities and Exchange Commission by Blackstone Inc. ("Blackstone") with respect to its fiscal vear ended December 31, 2022, in accordance with Section 13(r) of the Securities Exchange Act of 1934, as amended, in regard to Atlantia S.P.A. ("Atlantia"). Atlantia may be, or may have been at the time considered to be, an affiliate of Blackstone, and therefore an affiliate of TaskUs, Inc. ("TaskUs"). TaskUs did not independently verify or participate in the preparation of the disclosure reproduced below.

Blackstone included the following disclosure in its Annual Report on Form 10-K for the year ended December 31, 2022:

Atlantia S.p.A. provided the disclosure reproduced below in connection with activities during the quarter ended December 31, 2022. We have not independently verified or participated in the preparation of this disclosure.

"Disclosure pursuant to Section 13(r) of the Securities Exchange Act of 1934. Funds affiliated with Blackstone first invested in Atlantia S.p.A. on November 18, 2022 in connection with the voluntary public tender offer by Schema Alfa S.p.A. for all of the shares of Atlantia S.p.A., pursuant to which such funds obtained a minority non-controlling interest in Atlantia S.p.A. Atlantia S.p.A. owns and controls Aeroporti di Roma S.p.A. ("ADR"), an operator of airports in Italy including Leonardo da Vinci-Fiumicino Airport. Iran Air has historically operated periodic flights to and from Leonardo da Vinci-Fiumicino Airport as authorized, from time to time, by an aviation-related bilateral agreement between Italy and Iran, scheduled in compliance with European Regulation 95/93, and approved by the Italian Civil Aviation Authority. ADR, as airport operator, is under a mandatory obligation to provide airport services to all air carriers (including Iran Air) authorized by the applicable Italian authority. The relevant turnover attributable to these activities (whose consideration is calculated on the basis of general tariffs determined by such independent Italian authority) in the quarter ended December 31, 2022 was less than €30,000. Atlantia S.p.A. does not track profits specifically attributable to these activities."